ELIAS MOTSOALEDI LOCAL MUNICIPALITY

2018/2019

DRAFT ANNUAL REPORT



Elias Motsoaledi Local Municipality 2018/2019

TABLE OF CONTENTS

DESCRIPTION	PAGE NO.
CHAPTER 1: Mayor's foreword and executive summary	
Component A: Mayor's foreword	
Component B: Executive summary	
1.1 Municipal Manager's overview	
1.2 Municipal functions, population and environmental overview	
1.3 Service delivery overview	
1.4 Financial health overview	
1.5 Organizational development overview	
1.6 Workplace Skills Plan (WSP)	
1.7 Statutory annual report process	
CHAPTER 2: Governance	
Component A: Political and administrative governance	
2.1 Political governance	
2.2 Administrative governance	
Component B: Intergovernmental relations	
2.3 Intergovernmental Relations	
Component C: Public accountability and participation	
2.4 Overview of public accountability and participation	
2.5 Public meetings	
2.6 IDP participation and alignment	
Component D: Corporate Governance	
2.7 Risk management	
2.8 Public satisfaction survey	
2.9 Supply chain management	
2.10 By-Laws	
2.11 Website	
2.12 Audit committee	
CHAPTER 3 : Service delivery performance	
Component A: Basic Services	
3.1 Electricity	
3.2 Waste Management	
3.3 Free basic services and indigent support	
Component B: Roads transport	
3.4 Transport overview	
3.5 Performance on Roads	
Component C: Planning and Development	
3.6 Planning overview	
3.7 Local economic development	
Component D: Community and Social Services	
3.8 Libraries	
3.9 Cemeteries	
3.10 Safety and Security	
Component I: Corporate policy offices and other services	
3.11 Executive and council	
3.12 Human resources	
3.13 Information Technology	
Component J: Performance Report (Institutional Scorecard)	
CHAPTER 4: Organizational Development Performance	
Component A: Introduction to the municipal personnel	
Component A. Introduction to the manicipal personnel	

4.1 Employee totals, turnover and vacancies	
Component B: Managing the municipal workforce	
4.2 Policies	
4.3 Injuries, sickness and suspension	
4.4 Performance management	
Component C: Capacitating the municipal workforce	
4.5 Skills development and training	
Component D: Managing the workforce expenditure	
4.6 Employee expenditure	
4.7 Disclosure of financial interest	
CHAPTER 5 : FINANCIAL PERFORMANCE	
Component A: Statement of financial performance	
5.1 Statement of financial performance	
5.2 Grants	
5.3 Assets management	
5.4 Financial ratios	
Component B: Spending against capital budget	
5.5 Capital Expenditure	
5.6 Sources of finance	
5.7 Capital spending on 5 largest projects	
5.8 Basic service and infrastructure backlogs	
Component C: Cash flow management and investments	
5.9 Cash flow	
5.10 Borrowing and investment	
5.11 Public private partnership	
Component D: Other financial matters	
5.12 Supply chain management	
5.13 GRAP compliance	
5.14 Service Providers Performance	
CHAPTER 6: AUDIT GENERAL REPORT	
Component A: Auditor General Opinion of Financial Statements	
6.1 Auditor General report 2016/2017	
6.2 Component B: Auditor General's Opinion 2016/2017	
6.3 Municipal Manager and Chief Financial Officer's comments	
6.4 Audit Committee's Comments	
6.5 Audit Action Plan	
APPENDICES Appendix A- Councillors, committee allocation and council attendance	
Appendix A- Councilions, committee and council attendance Appendix B – Committees and committee purposes	
Appendix C – Third tier administrative structure	
Appendix D – Functions of municipality/entity	
Appendix E – Ward reporting	
Appendix F – Ward information	
Appendix G – Recommendations of municipal audit committee 2016/2017	
Appendix H- Long term contracts and public private partnerships	
Appendix I – Disclosure of financial interests	
Appendix J- Conditional grants received: excluding MIG	
Appendix K- Capital programme by project 2016/2017	

Appendix L- Capital programme by project by ward 2016/2017	
Appendix M- Service connection backlog at schools and clinics	
Appendix N – Service backlog experienced by the community where other sphere of government	
is responsible for service provision	
Appendix O- Declaration of loans and grants made by the municipality	
Appendix P- Declaration of returns not made in due time under MFMA S71	
Appendix Q - Audited Financial Statements	

ACRONYMS

AG : Auditor General

AFS : Annual Financial Statements
ANC : African National Congress

AIDS : Acquired immunodeficiency syndrome
BPSA : Bolshevik Party of South Africa
CDW : Community development worker

CFO : Chief Financial Officer

CLLR : Councilor

COGHSTA : Department of Corporative Governance, Human Settlement and Traditional Affairs

COGTA : Department of Corporative Governance and Traditional Affairs

CPMD : Certificate Programme in Management Development

CWP : Community Works Programme
EMLM : Elias Motsoaledi Local Municipality

DA : Democratic Alliance
EFF : Economic Freedom Fighters
EPWP : Expanded Public Works Programme

ESS : Employee Self Service
EXCO : Executive Committee
FBE : Free Basic Electricity

GIS : Geographic Information System

GRAP : General Recognized Accounting Practice

HIV : human immunodeficiency virus

HR : Human Resources

ICT : Information Communication Technology IDP : Integrated Development Plan

INEP : Integrated National Electrification Program

KM : Kilometre

LAC : Local AIDS Council

LGAAC : Local Government Advanced Accounting Certificate

LUMS : Land Use Management System

LGSETA : Local Government Sector Education Training Authority
LGMIM : Local Government Municipal Improvement Model

LED : Local Economic Development

LLF : Local Labour Forum

MIG : Municipal Infrastructure Grant

MP : Mpumalanga Party

MPAC : Municipal Public Account Committee
MFMA : Municipal Finance Management Act
MFMP : Municipal Finance Management Programme

MSA : Municipal Systems Act

Mscoa : Municipal Standard Charts of Accounts

N/A : Not applicable

NARSA : National Archive Regulation of South Africa

OHS : Occupational Health and Safety
PMS : Performance Management System

SAMEBA : South African Maintenance and Estate Beneficiaries Association

SCM

: Supply Chain Management : Service Delivery and Budget Implementation Plan SDBIP

SDM : Sekhukhune District Municipality SMME : Small, Medium and Micro Enterprises

: Spatial Planning and Land Use Management Act : Tuber Colossus SPLUMA

ТВ WSP : Work Skill Plan

VISION

The agro-economical and ecotourism heartland



MISSION

The Elias Motsoaledi Local Municipality is committed to:

- To ensure provision of sustainable services
- To deepen democracy through public participation and communication
- Provision of services in a transparent, fair and accountable manner
 - Provide public value for money
- To create a conducive environment for job creation and economic growth

CHAPTER 1 MAYOR'S FOREWORD AND EXECUTIVE SUMMARY

1. MAYOR'S FOREWORD AND EXECUTIVE SUMMARY

COMPONENT A: MAYOR'S FOREWORD

1.1 Mayor's foreword



Councillor Julia Lata Mathebe

Mayor: Elias Motsoaledi Local Municipality

VISION

"The agro-economical and ecotourism heartland"

The vision statement of the municipality which serves as a blueprint for developmental programme is "The agroeconomical and ecotourism heartland". It dawns upon the leadership that providing the complete account on the responsibilities conferred upon the entire municipality will always be a daunting task to the electorate. This report is therefore intended to attest to the collective efforts of the administrative and political arms of the municipality to progressively address the expectations of our people.

INTRODUCTION

It is a pleasure for me to present Elias Motsoaledi Local Municipality 2018/2019 Annual Report to our residents and other interested parties. The 2018/2019 annual report gives a detailed review of the municipality's activities on actual performance at the end of the fiscal year reporting on how the IDP and budget were implemented. It also describes the work of the municipality in fulfilling its Constitutional mandate and in meeting its obligations as dictated by the applicable local government legislation. Despite the effects of the economic difficult times, the municipality continued to provide quality service delivery to our community.

KEY POLICY DEVELOPMENTS

During planning phase, the municipality had an engagement with the province and Sekhukhune district municipality to ensure alignment of provincial and municipal growth inclusive of development strategy hence the IDP has incorporated projects for both province and district municipality. The IDP was therefore tabled before council for adoption and was submitted to all sector departments and the district.

The Municipality 's performance is measured by satisfying its key developmental objectives which are as follows:

- Ensuring sustainable and qualitative service delivery
- Improving Local Economy through revised LED strategy
- Achieving an unqualified audit opinion
- Facilitating and regularly updating the indigent register accurately
- Ensuring that monies owed to the municipality is collected
- Continuing to participate in programmes of HIV and AIDS, TB, Cancer through Local Aids Council (LAC).

- Improving Records Management System in terms of NARSA Act
- Conducting Public Participation and ensure the functionality of all governance structures
- Fast tracking the implementation of infrastructure projects
- Strengthening the relationship with the traditional leaders

KEY SERVICE DELIVERY IMPROVEMENTS

The Municipality core service delivery functions are categorized into three: Electricity, Access roads and waste management. Municipality has 02 licensed landfill site in Groblersdal and Roosenekal and one transfer station in Hlogotlou.for the year under review, 7.71km of roads were constructed, 70km gravelled and 536.6km bladed. Municipality is licensed to provide electricity in 2 wards, ward 13 and ward 30 (Groblersdal and Roosenekaal areas). The other 29 wards are Eskom licensed areas. Municipality has a backlog of 4% (3268) households without electricity. A total number of 55698 Households (96.%) has access to Electricity (serviced both Eskom and EMLM). Total number of 1188 households were electrified in three villages namely Makaepea, Tambo village and Masakaneng. Municipality in collaboration with Department of Public Works created 1760 work opportunities through EPWP and CWP programmes. In addition, the Gold Rush Gaming Group has created 43 permanent employment opportunities by opening a new branch at Groblersdal Regional Mall.

PUBLIC PARTICIPATION

Municipality has 310 ward committees made out of 31 wards. Ward committees together with ward councillors conducts public meetings in their respective wards and submit monthly reports to the Speaker. During the year under review 27 public meetings were held in different wards. Public participation process is used to inform communities about success and challenges that municipality encounter during service delivery. Public participation sessions were conducted through 2019/2020 IDP and Budget process where communities were given an opportunity to raise their needs to be incorporated in the 2019/2020 IDP and budget and only prioritized and budgeted needs were incorporated in the reviewed 2019/2020 IDP and budget for implementation.

AGREEMENTS / PARTNERSHIPS

Municipality is partnering with NYDA for implementation of entrepreneurship artisan programme for youth development.

CONCLUSION

I wish to thank all councillors, staff, and resident's stakeholders in particular rate payers for their contributions to pay for services. Together we strive to take our municipality forward.

J. L. MATHEBE MAYOR

COMPONENT B: EXECUTIVE SUMMARY

1.2 Executive Summary



This report records the progress made by the Municipality in fulfilling its objectives as reflected in the IDP, the Budget and the Service Delivery and Budget Implementation Plan. It also reflects on challenges and priorities for the 2019/2020 financial year. Chapter 12 of MFMA Section 121 (1) stipulates that every municipality must for each financial year prepare an annual report in accordance with this Chapter. EMLM has compiled the annual report to comply with legislation to give members of community and all stakeholders the performance of the municipality as to how the IDP and budget was implemented.

The municipality is established to perform the following functions:

Schedule 4 Part B	Schedule 5 Part B
 Air pollution Building regulations Child care facilities Electricity and gas reticulation Local tourism Municipal planning Municipal public transport Municipal public works Storm-water management systems in built-up areas Trading regulations 	 Billboards and the display of advertisements in public places Cemeteries, funeral parlours and crematoria Cleansing Control of public nuisances Control of undertakings that sell liquor to the public Facilities for the accommodation, care and burial of animals Fencing and fences Local sport facilities Municipal parks and recreation Municipal road Public places Refuse removal, refuse dumps and solid waste disposal Street trading Street lighting Traffic and parking

Municipality does not have sharing of powers with any entity nor the sector departments. It only monitors some of the projects which are implemented by sector departments within the jurisdiction of the municipality such as housing projects. The municipality also signs the memorandum of understanding with the Department of Roads on behalf of licensing functions and Department of Public Works for EPWP projects

The Municipality had a total revenue budget of R540, 685 million that was adjusted upwards to R549, 746 million during budget adjustment. The actual revenue realized is R402, 773 million and this resulted in under-performance variance of R146, 973 million. All gazetted grants and subsidies amounting to R313, 986 million as well as an additional MIG allocation of R8 million and R21 million from COGHSTA were received during the financial year under review and they contributed a major portion of source of funding for capital budget of the municipality and the grants dependency rate was 77% on capital expenditure budget and 74% on revenue budget. The municipality had unspent Municipal Infrastructure Grant (MIG) of R3, 558 million and COGHSTA of R21, 771 million in 2018/19 financial year and it applied for the roll over that was approved by National Treasury. Other conditional grants that is FMG and EPWP achieved 100% spending.

For the year under review, the municipality obtained Qualified audit opinion which is a regress from previous financial year 2017/2018 where municipality obtained Unqualified audit opinion.

Municipality has 07 senior manager positions 06 filled and 01 vacant (CFO) and municipal manager on suspension. 06 senior managers concluded their performance agreements. 2017/2018 performance assessments were conducted and no one qualified for performance bonus. 2018/2019 Mid-year performance were also assessed. All assessements took place in February 2019.

Council has adopted the Risk Management Policy, Risk Management Strategy and Risk registers (Strategic and Operational) that enable management to proactively identify and respond appropriately to all significant risks that could impact on business objectives. In line with the approved Risk Management Policy and Risk Management Strategy a top down approach has been adopted in developing the risk profiles of the organization. The results of the strategic and operational assessments were used to compile a risk register. Below is the top five risks identified and mitigation measures were implemented to address the risks.

- Inadequate strategies for financial sustainability
- Fraud, theft and corruption
- · Failure to maintain proper accounting and management records
- Labour unrest/industrial action
- · Land use disputes

M.M KGWALE
ACTING MUNICIPAL MANAGER

11

1.3 MUNICIPAL OVERVIEW

Elias Motsoaledi Local Municipality is situated in Groblersdal area in Limpopo province. The municipality is in North East of Pretoria and is situated approximately 32 km from Loskop Dam, 100 km north of Bronkhorstspruit, 115 km northwest of Witbank (Emalahleni), and 25 km south of Marble Hall. Accessibility is mainly via the R25 road, which links the area with Oliver Tambo International Airport in Johannesburg; and via the N11 with Middelburg.

The municipality is the second largest Municipality within Sekhukhune District Municipality (SDM) which comprise of a total of five local municipalities. Sekhukhune District Municipality is the second poorest District among South Africa's 13 nodal points identified as poor and requiring careful developmental measures. The Municipality comprises of an estimated 62 settlements most of which are villages R293 areas and the Groblersdal Town. The municipality consists of 31 Wards and 61 Councillor's and it is a category B municipality which shares the Executive and legislative authority with Sekhukhune District Municipality (Category C) within whose area it falls. The municipality is established to perform the following functions:

Table 1

4010 I				
Schedule 4 Part B	Schedule 5 Part B			
Air pollution Building regulations Child care facilities Electricity and gas reticulation Local tourism Municipal planning Municipal public transport Municipal public works Storm-water management systems in built-up areas Trading regulations	Billboards and the display of advertisements in public places Cemeteries, funeral parlours and crematoria Cleansing Control of public nuisances Control of undertakings that sell liquor to the public Facilities for the accommodation, care and burial of animals Fencing and fences Local sport facilities Municipal parks and recreation Municipal road Public places Refuse removal, refuse dumps and solid waste disposal Street trading Street lighting Traffic and parking			

1.2.1 Population group

Table 2: Total Municipal Population

Population	2011	2016	% Incr.
Males	115503	125 133	8.34%
Females	133860	143 123	6.92%
Total	249 363	268 256	7.58%

Source: STATS SA, Census 2011 and Community Survey 2016

Of the total population of 268 256(97, 9%) is African black, with the other population groups making up the remaining (2, 1%).

Table 3: Population by Ethnic Group

Group	Percentage
Black African	97,6%
Coloured	0,2%
Indian/Asian	0,1%
White	2,1%
Other	-
TOTAL	100%

Source: 2016 STATS SA Community survey

Table 4: Population by Age Group

Age	Males	Females
0-4	6,4%	6,3%
5-9	6,2%	6,1%
10-14	5,7%	5,7%
15-19	7,0%	7,2%
20-24	6,2%	5,7%
25-29	5%	5,4%
30-34	3,6%	4,1%
35-39	2,0%	3,0%
40-44	1,7%	2,3%
45-49	1,6%	2,2%
50-54	1,2%	2,2%
55-59	1,2%	1,7%

Source: 2016 Stats SA Community survey

Table 4: Household by Ethnic and Gender Group

Population Group	Females	Male	Total
Black African	34 111	30 339	64450
Colored	106	34	140
Indian or Asian	0	78	78
White	470	1220	1 690
Other	-	-	-
TOTAL	34,688	31,671	66,359

Source: Stats SA. CS 2016

• There are 53.7% females and 46.3% males within the Municipality

• There is a large segment of youth (under 19 years) which comprises 47.9% of the total population

Table 5: Economic profile (employment)

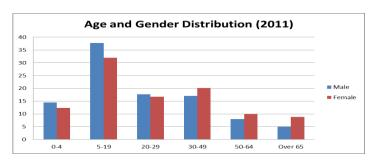
Economic Indicators		
Employment Category Percentage		
Employed	57,1%	
Unemployed	42,9%	
Total	100%	

Source: Stats SA Census 2011

- There are more females 53.7% than males 46.3% within the Municipality.
- The Municipal population is characterised with a large segment of youth (under 19 years) which comprises of 47.9% of the total population.

Based on the age structure breakdown of the Municipality, it is evident that the population is "young", which is prevalent in a developing country. With the "young" age structure, increased pressure will be on the delivery of Housing, Social Facilities and Job Creation within the Municipality

Graph 1: Age and gender distribution



Source: Stats SA Census 2011

Table 6: Language Preference within the municipality

Language	%	
Afrikaans	2,2%	
English	0,2%	
Isindebele	15%	
Isixhosa	0,2%	
Isizulu	8,4%	
Sepedi	59,9%	
Sesotho	1,1%	
Setswana	7,1%	
Sign language	0,0%	
Siswati	1,5%	
Tshivenda	0,2%	
Xitsonga	1,5%	
Other	0,5%	
Not applicable	2,2%	

Source: Stats SA .CS 2016

Table 7: The marital status within the municipality

Group	%
Married	16,6%
Living together	2,4%
Never married	50,6%
Widower/widow	2,2%
Separated	0,1%
Divorced	0,4%

The tables below indicate the tenure status in the municipal area. There is a clear indication that more of the land is occupied by individuals who have ownership than those that rent. The average household size has declined from 4.5 to 4.1 in 2001 and 2011 respectively.

Table 8: Age structure

Age	2011	%	2016	Percentage %
0-14	89 772	36	89 680	33,4
15-65	142 136	57	156229	58,2
65+	17 455	7	22347	8,3
Total	249 363	100	268256	99,9

Source: Stats SA 2011and CS 2016

3.1.3. HOUSEHOLD DISTRIBUTION (Source: STATS SA community survey 2016)

The average household size of 4:1 person has been influenced by the fact that approximately (38, 7%) of households have two (2) or less occupants. This phenomenon could be as a result of several factors including incorrect baseline data or that younger people have set up their own homes but this is contrary to the statistics with respect to age which reflects that there is a large segment of youth (under 19 years) which comprises 47.9% of the total population.

Table 9: Household Size

Household Size	Number 2016
1	15, 524
2	10, 015
3	9, 402
4	9, 268
5	7, 739
6	5, 513
7	3, 111
8	2, 214
9	1, 405
10+	2, 169
Total	66, 359

Source: stats SA. CS 2016

Interesting to note that (58, 1%) of all households are owned with the majority fully paid off.

Table 10: Tenure Status

Tenure Status	2016
Rented	3, 834
Owned but not yet paid off	5, 120
Occupied rent-free	14, 247
Owned and fully paid off	37, 498
Other	5, 152
Total	65. 851

Source: Stats SA. CS 2016

Another notable feature of the household statistics is that approximately (87, 4%) of all dwellings can be classified as formal structures as reflected in the following table.

Table 11: Type of dwelling per household

Type Of Dwelling	2016
House or brick/concrete block structure on a separate stand or yard or on a farm	48, 781
Traditional dwelling/hut/structure made of traditional materials	2, 740
Flat or apartment in a block of flats	192
Cluster house in complex	12
Townhouse (semi-detached house in a complex)	29
Semi-detached house	559
House/flat/room in backyard	
Informal dwelling (shack; in backyard)	2, 404
Informal dwelling (shack; not in backyard; e.g. In an informal/squatter settlement or on a farm)	1, 028
Room/flat let on a property or larger dwelling/servants quarters/granny flat	771
Caravan/tent	21
Other	1, 408
TOTAL	66, 359

Source: Stats SA. CS 2016

Table 12: Natural resources within EMLM

Natural Resources			
Major Natural Resource Relevance to Community			
Minerals	Economic empowerment and job creation		
Dam Agricultural use and consumption			
Caves Tourist attraction (Roossenekal)			
Land Agricultural and human settlement			

1.4 SERVICE DELIVERY OVERVIEW

The Municipality core service delivery functions are categorized into three: Electricity, Access roads and waste management. Municipality has 02 licensed landfill site in Groblersdal and Roosenekal and one transfer station in Hlogotlou.for the year under review, 7.71km of roads were constructed, 70km gravelled and 536.6km bladed. Municipality is licensed to provide electricity in 2 wards, ward 13 and ward 30 (Groblersdal and Roosenekaal areas). The other 29 wards are Eskom licensed areas. Municipality has a backlog of 4% (3268) households without electricity. A total number of 55698 Households (96.%) has access to Electricity (serviced both Eskom and EMLM). Total number of 1188 households were electrified in three villages namely Makaepea, Tambo village and Masakaneng. Municipality in collaboration with Department of Public Works created 1760 work opportunities through EPWP and CWP programmes. In addition, the Gold Rush Gaming Group has created 43 permanent employment opportunities by opening a new branch at Groblersdal Regional Mall.

The municipality provides waste management services that include waste collection, street cleaning, clearing of illegal dumping, and waste disposal. Regular solid waste collection service is provided to business, institutions and households within the jurisdiction of the municipality. Waste collection from residential premises is carried out on a weekly basis and bi-weekly from business premises. Housing function is provided by the Department of Corporative Governance, Human Settlement and Traditional Affairs. Water and sanitation is provided by Sekhukhune District municipality. Reliance on other sectors departments for services impose is a major challenge to the municipality.

The municipality is responsible for 100% access to local roads which include all streets in town, townships and villages. It ensures regular maintenance of roads with the objective of addressing specific needs. The majority of municipal roads are gravel roads.

1.5 FINANCIAL HEALTH OVERVIEW

EMLM is a rural municipality with high volume of outstanding consumer debtors and this leads to financial burden with none and/or under-payment for municipal services. The municipality has however developed the Revenue Enhancement Strategy to address this challenge since the outstanding debt affects the cash-flow status of the municipality.

The Municipality had a total revenue budget of R540, 685 million that was adjusted upwards to R549, 746 million during budget adjustment. The actual revenue realized is R402, 773 million and this resulted in under-performance variance of R146, 973 million. All gazetted grants and subsidies amounting to R313, 986 million as well as an additional MIG allocation of R8 million and R21 million from COGHSTA were received during the financial year under review and they contributed a major portion of source of funding for capital budget of the municipality and the grants dependency rate was 77% on capital expenditure budget and 74% on revenue budget. The municipality had unspent Municipal Infrastructure Grant (MIG) of R3, 558 million and COGHSTA of R21, 771 million in 2018/19 financial year and the roll over still need to be applied for the unspent portion of conditional grants. The other conditional grants, that is FMG and EPWP achieved 100% spending.

1.5.1 EXPENDITURE

The original budget for operating expenditure was R471, 308 million that was adjusted downwards to R449, 168 million and the actual expenditure thereof is R409, 840 million. This reflects a positive variance of R39, 328 million. The major portion of operating expenditure is employee related cost that had original budget of R134, 149 million and the budget was adjusted downwards to R130, 473 million and the actual expenditure thereof is R138, 708 million and this reflected over-spending variance of R8, 235 million that is attributed to long service award and post retirement employee benefit obligation.

Table 12: Summary of financial overview

Details	Financial Overview – 2018/19 R'000			
	Original Budget	Adjustment Budget	Actual	
Grants	309 180	339 328	313 986	
Taxes, levies and tariffs	138 196	122 935	118 378	
Other	93 309	87 483	39 071	
Sub -Total	540 685	549 746	471 435	
Less Expenditure	- 471 308	- 449 168	- 409 840	
Net Total	69 377	100 578	61 595	

Table 13: Operating ratios

Operating Ratios				
Detail %				
Employee Costs	39,51%			
Repairs & Maintenance	0,01%			
Capital cost	0,39%			

Table 14: Total capital expenditure

Detail	Total Capital Expenditure (R'000)			
Detail	2017/18	2018/19		
Original Budget	77 302	75 869		
Adjustment Budget	110 949	97 258		
Actual	108 124	68 708		

1.6 ORGANISATIONAL DEVELOPMENT OVERVIEW

1.6.1 HUMAN RESOURCES OVERVIEW

Human resource services for the municipality are reasonably effective and efficient, and relatively meet the expectations of the community at large. The department is responsible for attracting skilled workforce, motivating workforce to perform the required tasks and continuous capacity building of personnel. The Municipality has 361 employees. The municipality has 07 critical positions (senior managers) six (06) were filled and one (01) was

vacant (Chief Financial Officer). At the end of the financial year, the position for CFO was advertised and the Accounting Officer was on suspension.

1.6.2 COMMITTEES

The Municipality established the following committees as per the prescripts in strengthening the human resource management.

- Local Labour Forum Committee
- · Occupational Health and Safety Committee
- Training and Development Committee
- Employment Equity Committee/ Affirmative Action Committee
- EAP committee
- Batho Pele committee

1.6.3 BURSARIES

Municipality assisted 20 students with registration fees at registered tertiary institutions to the value of R212 000. Preference was awarded to students from poor family backgrounds.

1.6.4 WORKPLACE SKILLS PLAN (WSP)

Municipality has developed the WSP for the year for 2018/2019 and it was submitted to LGSETA during April (month) 2017 together with the Annual Training report for the year under review. 61 employees and 12 councillors received training for the year under review. No mandatory grants in the form of rebates were received from the LGSETA for the year under review.

1.7 AUDITOR GENERAL'S REPORT

The audit finding for 2018/2019 financial year was an unqualified opinion; refer to the attached Auditor General report on chapter 6. Municipality qualified opinion for the previous six years (2011/2012, 2012/2013, 2013/2014, 2014/2015, 2015/2016 and 2016/2017). Audit Action Plan is in place as a corrective measure for improvement on the findings.

Basis f	Basis for qualified opinion					
No.	2015/2016	2016/2017	2018/2019			
1.	Property rates	Revenue. Unknown propertieson the valuation roll	(Not applicable)			
2.	Property plant and equipment	VAT receivable				
3.	Fruitless and wastefull	Payables from exchange				
	expenditure	transactions				
4.	Irregular expenditure	Lease rentals on operating lease				
5.		Receivables from exchange				
		transactions				
6.		Section 32 Expenditures (Irregular, fruitless and wasteful and unauthorised expenditures)				

1.8 STATUTORY ANNUAL REPORT PROCESS FOR 2018/2019

Table 16: statutory annual report process

No	Activity	Date	Responsibility
1	Finalise 4th quarter report for previous financial year	30 July 2019	Municipal Manager
3	Audit/Performance Committee considers draft annual report of municipality	17 August 2019	Municipal Manager
4	Municipality submits draft annual report, including the consolidated annual financial statements and the performance report, to the Auditor General.	31 August 2019	Municipal Manager
5	Auditor General assesses draft annual report, including the consolidated annual financial statements and performance data	31 August – 28 November 2019	Auditor General
6	Municipalities receive and start to address the Auditor General's comments	30 November 2019	Municipal Manager
7	Mayor tables annual report and audited financial statements to council, complete with the Auditor General's Report	24 January 2020	Mayor
8	Audited annual report is made public and representation is invited	29 January 2020	Municipal Manager
9	MPAC Committee assesses the annual report	07-08 March 2020	MPAC Chairperson
10	Council adopts oversight report	26 March 2020	Council
11	Oversight report is made public	01 April 2020	Municipal Manager
12	Oversight report is submitted to relevant provincial councils	01April 2020	Municipal Manager

It is also a compliance issue to meet the deadlines, as non-compliance will result in a negative audit opinion for the municipality. Meeting deadlines also assists with receiving feedback, comments and inputs from relevant stakeholders, and helps with rectifying mistakes whilst learning good practice at the same time.

The alignment of IDP, budget and the performance system is important, as the three documents are the strategic documents of the municipality. They serve as a guiding tool to determine whether the municipality is working towards achieving its set goals and objectives, while using the budget in the correct manner, so as to avoid wasting public funds. This is done through the performance management, where there will be quarterly reporting about the performance of the municipality and whether the budget is still aligned to the set objectives, or if it is being spent on something that is not helping achieve set objectives and goals. Performance management helps to give an early indication of non-performance, and allows for the taking of corrective measures as soon as possible.

CHAPTER 2 GOVERNANCE

COMPONENT A: POLITICAL AND ADMINISTRATIVE GOVERNANCE

2 Introduction

Section 151 (3) of the constitution states that the council of municipality has the right to govern on its own initiative, the local government affairs of the local community. EMLM Council comprises of the political and administrative components responsible for decision-making and implementation respectively. The Mayor is the political head of the Institution and the Speaker is the head of council. The Municipality has all the powers assigned to it in terms of the Constitution as well as relevant national and provincial legislations. The municipality has the authority to take any possible actions to effectively exercise powers assigned to it.

2.1 POLITICAL GOVERNANCE

Council established Section 80 committees, which provides general oversight, and monitor the activities in the municipality over both the administrative and executive arms of the municipality. These section 80 Committees are chaired by independent councillors other than members of executive committee. The following committees were established:

- Executive Committee (EXCO)
- Municipal Public Accounts Committee (MPAC)
- Section 79 portfolio committee
- Section 80 committee
- · Corporate services Portfolio committee
- Infrastructure services Portfolio committee
- Budget and treasury Portfolio committee
- Community Services Portfolio committee
- Development planning Portfolio committee
- Executive Support Portfolio committee

The Speaker is a full-time councillor and takes responsibility of chairing council meetings. The Office of the Council-Whip is established to create synergy and to maintain discipline among councillors from various Political Parties. The Role of the Council-Whip covers both the political and administrative domains of council with emphasis on the political aspect. The Council-Whip deals with the well-being and particularly attendance of all councillors. The Council meetings are governed according to the approved rules of order.

The council comprises of 06 political parties namely: African National congress (ANC) with 41 seats, Economic Freedom Fighters (EFF) with 10 seats, Democratic Alliance (DA) with 05 seats, and Bolshevik Party of South Africa (BPSA) with 03 seats, Mpumalanga Party (MP) with 01 seat and South African Maintenance and Estate Beneficiaries Association (SAMEBA) with 01 seat. The Council of the municipality is composed as follows; 54 part-time Councillors, 7 full-time Councillors namely Mayor, Speaker, Chiefwhip, MPAC Chairperson and three members of the Executice committee of council (EXCO) which consist of ten of the council members.

There is a good relationship between councillors as they work cooperatively to achieve the set goals of the municipality. Every year there is a schedule of meetings that is approved by council, in order to ensure that all committees meet regularly to discuss administrative, performance and service-delivery issues. Councillor's participation in various committees is satisfactory. For the year under review, council held 4 ordinary and 7 special meetings.

. In order to enhance good governance and accountability, Municipality adopted separation of powers model, which separated legislative arm from executive arm. This is in line with the governance approach that seeks to put in place an independent oversight mechanism to ensure that democracy is deepened and that effective public service delivery takes place to benefit EMLM communities. Council has established section 79 committees to play oversight role and monitor the work of the executive and administration.

Table 1: Committee annual meetings

Name of Meeting	Annual Target	Number of meetings convened	Number of meetings materialised	Total number of apologies received	
	Co	ouncil committees			
Corporate Services	12	12	12	14	
Executive Support	12	09	03	07	
Finance Department	12	09	09	05	
Infrastructure Department	12	13	13	35	
Development Planning	12	10	10	4	
Community Services	12	12	12	2	
Labour Forum	12	12	12	14	
EXCO	11	11	11	9	
Special EXCO	-	5	5	4	
Council	4	4	4		
Special Council	-	15	15		
MPAC	4	12	12	12	
SCM committees					
Specification	As and when	10	10	10	
Evaluation	As and when	9	9	9	
Adjudication	As and when	9	9	9	

Table 2: EMLM Councillors information

WAR D	PARTY	SURNAME	FULL NAMES	GENDER	CONTACT NO.
1	ANC	Mphela	Mojabeng Amelia	F	078 423 2082
2	ANC	Phatlane	Alfred	М	078 423 2094
3	ANC	Mamakoko	Mokgohlwe Lettie	F	078 423 2010
4	ANC	Moima	Lizzy Mahlatse	F	078 423 2233
5	ANC	Makweoane	Agnes Mapetle	F	078 423 2131
6	ANC	Ndlovu	Raymond Ndumiso	м	078 423 2245
7	ANC	Phala	Magabolle Lucas	M	078 423 2280
8	ANC	Ratlou	Sefako Winter	М	078 423 2067
9	ANC	Ratau	Rose Mmapule	F	078 423 2074
10	ANC	Madisa	Kgadi Francinah	F	078 423 2283
11	ANC	Namane	Given Ranyaba	М	078 423 2038
12	ANC	Phorotlhoe	Thabiso Andries	M	078 423 2033
14	ANC	Водора	Botha	M	078 423 2263
15	ANC	Mahlangu	Julia	F	078 423 2177
16	ANC	Zulu	Ben Madolombane	М	078 423 2306
17	ANC	Ratau	Tsimisi Thabiso	M	078 423 2154
18	ANC	Machipa	Toudi Aron	М	078 423 2114
19	ANC	Masimula	Phahlana	М	078 423 2273
20	ANC	Skhosana	Waziwa Jim	М	078 423 2251
21	ANC	Makeke	George Monnana	М	078 423 2127
22	ANC	Matsepe	Motlalekgomo Maria	F	078 423 2088
23	ANC	Mahlangu	Nomsa Ndazi	F	078 423 2259
24	ANC	Mokganyetji	Thomas Mareme	М	078 423 2272
25	ANC	Maphopha	Emily Maabele	F	078 423 2069
26	ANC	Motlafe	Manthwaleng Girly	F	078 423 2059

WAR	PARTY	SURNAME	FULL NAMES	GENDER	CONTACT NO.
U					
27	ANC	Mokwane	Magdeline Kubane	F	078 423 2149
28	ANC	Maipushe	Sekina Manku	F	0784232118
29	ANC	Malatji	Meriam Nape	F	078 423 2202
30	ANC	Кдора	Kgabo Silas	М	078 423 2295
31	ANC	Msiza	Mothibe Rhodes	М	078 423 2125
PR1	ANC	Mathebe	Julia Lata	F	078 423 2078
PR2	ANC	Matjomane	Germinor Delly	F	078 423 2200
PR3	ANC	Tladi	Magetle David	М	078 423 2060
PR4	ANC	Phahlamohlaka	Tebogo Mafereke	M	078 423 2234
PR5	ANC	Mehlape	Salminah Hlaole	F	078 423 2036
PR6	ANC	Mmutle	Thabo Nelson	М	078 423 2308
PR7	ANC	Phetla	Mannyane Grace	F	078 423 2281
PR8	ANC	Matsepe	Thapelo Stephina	F	078 423 2179
PR9	ANC	Makunyane	Hlako Justice	М	078 423 2051
PR10	ANC	Mashilo	Malope Samaria	F	078 423 2107
PR11	ANC	Makitla	Ramotlogeli Johannes	М	078 423 2118
PR1	BPSA	Mogotji	Fanie Motshele	М	078 423 2142
PR2	BPSA	Madondo	Vernatia-Claudia Philile	F	078 423 2035
PR3	BPSA	Mohlala	Moses Themba	М	078 423 2152
13	DA	Oosthuizen	Willem Nicolaas Saaiman	М	078 423 2117
PR1	DA	Alberts	Rots	М	078 423 2066
PR2	DA	Mathebe	Chipane Norman	M	078 423 2186
PR3	DA	Tshivhula	Murathi Pat	М	078 423 2282
PR4	DA	Kotze	Johan Pieter	М	078 423 2063
PR1	EFF	Hlathi	Margaret Zodwa	F	078 423 2195

WAR D	PARTY	SURNAME	FULL NAMES	GENDER	CONTACT NO.
PR2	EFF	Shai	Kweletsi Collen	M	078 423 2016
FIX	LII	Silai	rweletsi Colleli	IVI	070 423 2010
PR3	EFF	Lecheko	Virginia Morotse	F	078 423 2037
PR4	EFF	Ngwenya	Zodwa	F	078 423 2183
PR5	EFF	Ntuli	Mamotale Brenda	F	0837988080
PR6	EFF	Mosotho	Mooimane Tatane	M	078 423 2034
PR7	EFF	Ranala	Maselopi	F	078 423 2171
PR8	EFF	Ntheko	Tshepo Mokgobo	M	078 423 2181
PR9	EFF	Mthombeni	Vensile Lea	F	078 423 2119
PR10	EFF	Maloba	Alpheus Matome	M	078 423 2053
PR1	MP	Ramphisa	Motiba William	M	078 423 2182
PR1	SAMEB A	Matunyane	Nthabiseng Topsion	F	078 423 2124

Table 3: Executive committee members

Surname and Initials	Party	Ward no./ PR	Contact number	Gender
Cllr: Mathebe L.J	ANC	PR	078 423 2078	Female
Cllr: Machipa T.A	ANC	18	078 423 2114	Male
Cllr: Matjomane G.D	ANC	PR	078 423 2200	Female
Cllr: Phatlane A	ANC	02	078 423 2094	Male
Cllr: Mmutle T.N	ANC	PR	078 423 2308	Male
Cllr: Mashilo M.S	ANC	PR	078 423 2107	Female
Cllr: Phetla M.G	ANC	PR	078 423 2281	Female
Cllr: Maloba A.M	EFF	PR	078 423 2053	Male
Cllr: Shai K.C	EFF	PR	078 423 2016	Male
Cllr: Kotze J.P	DA	PR	078 423 2063	Male

2.1.1 Section 80 committees

The established section 80 committees are in line with the governance approach that seeks to put in place an independent oversight mechanism to ensure that democracy is deepened and that effective public service delivery takes place to benefit EMLM communities Council has established section 80 committees to play oversight role and monitor the work of the executive and administration.

The established Committees are aligned to administrative departments of the municipality and are chaired by non-executive councillors. MPAC committee is also in place and performs its duties as per approved annual work

programme. MPAC is an oversight committee which comprises of non-executive councillors, with the specific purpose of providing oversight over the executive functionaries of Council to ensure good governance.

Table 4: Section 79 portfolio committees

COMMITTEE	CHAIRPERSON	MEMBERS
Municipal Public	Clr. Hlako Justice Makunyane	1.Clr. M.S. Mohlala
Accounts Committee	,	2.Clr. G.M. Motlafe
(MPAC)		3.Clr. G.M. Makeke
,		4.Clr. J. Mahlangu
		5.Clr. V.M Lecheko
		6.Clr. M.L. Phala
		7. Clr. S.H. Mehlape
Rules & Petitions	Clr. S.M. Maipushe	1.Clr. M. R. Msiza
	·	2.Clr. T. M. Mokganyetji
		3.Clr. S.W. Ratlou
		4.Clr. T. A. Phorotlhoe
		5.Clr. M.N. Malatji
		6.Clr. P. Madondo
Ethics	Clr. M.L. Phala	1.Clr. M.G. Motlafe
		2. Clr. G.M. Makeke
		3. Clr. J. Mahlangu
		4. Clr. T.M. Phahlamohlaka
		5. Clr. A. Phatlane
		6. Clr. V.L Mthobeni
		7. Clr. N.T. Matunyane
		8. Cllr M.P. Tshivhula
Executive Support	Clr. T.M. Phorotlhoe	1.Clr. P. Masimula
		2. Clr. K.S. Kgopa
		3. Clr. T.T. Ratau (Whip)
		4. Clr.M.B. Ntuli
		Clr. F.M. Mogotji
Corporate Services	Clr. M.N. Malatji	1.Clr. G.R. Namane
		2. Clr. M.L. Mamakoko
		3. Clr. M.M. Matsepe (Whip)
		4. Clr. R.J. Makitla
		5. Clr. M.P. Tshivhula
		6. Clr. M.T. Mosotho
COMMITTEE	CHAIRPERSON	MEMBERS
Community Services	Clr. T.M. Mokganyetji	1.Clr. M.K. Zulu
		2. Clr. A.M. Mokweoane (Whip)
		3.Clr. M.K. Mokwane
		4. Clr. W. Oosthuizen
		5. Clr. V.M. Lecheko
Budget & Treasury	Clr. S.W.Ratlou	1.Clr. E.M. Maphopha
		2. Clr. L.M. Moima (Whip)
		3. Clr. B. Bogopa
		4. Clr. J. Kotze
		5. Clr. S. Ngwenya
Development, Planning &	Clr. N.N. Mahlangu	1.Clr. R.N. Ndlovu
LED		2. Clr. R.M. Ratau
		3. Clr. S.M. Maipushe (Whip)
		4. Clr. N.C. Mathebe
		5. Clr. M. Ranala

COMMITTEE	CHAIRPERSON	MEMBERS
Infrastructure	Clr. M.R. Msiza	1.Clr. W.J. Skosana 2. Clr.M.A. Mphela (Whip) 3. Clr. K. F. Madisa 4. Clr. T.S. Matsepe 5. Clr. A. Rots 6. Clr. M.Z. Hlathi
Local Coographical	1 Clr I/ D. Madiae	
Local Geographical Names Change Committee (LGNCC)	1.Clr. K.P. Madisa 2.Leader of Executive Business 3. Chair of Chairs 4. Chairperson of Section 79 Development, Planning & LED 5. Chairperson of Rules & Petition Committee 6. Exco Member- Development, Planning & LED 7. Whip of Council 8. Party Whips of the Opposition Parties in Council 9. District Representative- Clr. M.G. Motlafe 10. Traditional Authorities in Council	
Committee of Presiding	Speaker	Clr. M.D. Tladi
Officers	Chair of Chairs	Clr. S.H. Mehlape
Leader of Executive Business	Clr A. Machipa	
Council Whippery	Chief Whip of Council	
	Party Whip of ANC Party Whip of EFF Party Whip of DA Party Whip of BPSA Party Whip of SAMEBA Party Whip of MP	
Sekhukhune District Representatives	ANC DA EFF	Councilor 1.Clr. M.L. Phala 2.Clr. M.G. Motlafe 3.Clr. S.H. Mehlape 4.Clr. G.M. Makeke 5.Clr. J. Mahlangu 6.Clr. C.N. Mathebe 1. Clr. M.T. Mosotho
	SECTION 80 COMMITTEES	
COMMITTEE	CHAIRPERSON	MEMBERS
Budget & Treasury	Clr. T.A. Machipa	1. Clr.T.A. Phorotlhoe 2. Clr. W.J. Skosana 3. Clr. M.A. Mphela (Whip) 4. Clr. M.N. Malatji 5. Clr Matsepe TS 7. Clr Dr Rotze 8. Clr Hlathi M.Z

COMMITTEE	CHAIRPERSON	MEMBERS
COMMITTEE	CHAIRPERSON	MEMBERS
Infrastructure	Clr Matjomane G.D	Clr Mokganyetji TM
		2. Clr Zulu M.K
		3. Clr Makweoane Mk
		4. Clr Momwane M.K
		5. Clr Kotze
		6. Clr Shai K.C
COMMITTEE	CHAIRPERSON	MEMBERS
Community Services	Clr Mashilo S.M	1 .Clr Ratlou S.W
		2. Clr Maphopha E.M
		3. Clr Moima L.M
		4. Clr Bogopa B
		5. Clr Maloba
		6. Clr Mathebe C.N
COMMITTEE	CHAIRPERSON	MEMBERS
Corporate Services	Clr Phatlane A	1.Clr Msiza M.R
		Clr Masimula P
		3. Clr Kgopa K.S
		Clr Ratau T
		5. Clr Ntuli MB
		6. Clr Oosthuizen W
COMMITTEE	CHAIRPERSON	MEMBERS
Development Planning	Clr Mmutle N.T	1.Clr Madisa K.F
		2.Clr Namane G.R
		3.Clr Mamakoko M.L
		4.Clr Matsepe N.M
		5.Clr Makitla R.J
		6.Clr Mosotho M.T
		7.Clr Tshivhula M.D
COMMITTEE	CHARPERSON	MEMBERS
Executive Support	Clr Phetla PM	1.Clr Ndlovu R.N
		2.Clr Ratau R.M
		3.Clr Maipushe S.M
		4.Clr Ranala M
		5.Clr Mogotji F.M
		6.Clr Mahlangu W.N

2.1.2 POLITICAL LEADERSHIP

POWERS AND FUNCTIONS OF MAYOR AS PER SECTION 52 OF THE MUNICIPAL SYSTEMS ACT



Councillor Julia Lata Mathebe

Mayor

- Provide general political guidance over the fiscal and financial affairs of the municipality.
- In providing such general political guidance, may monitor and, to the extend provide in this Act, oversee the
 exercise of responsibilities assigned in terms of this Act to the accounting officer and the chief financial officer,
 but may not interfere in the exercise of those responsibilities
- Must take all reasonable steps to ensure that the municipality performs its constitutional and statutory functions within the limits of the municipality's approved budget.
- Must within 30 days of the end of each quarter submit a report to council on the implementation of the budget and the financial state of affairs of the municipality.
- Must exercise the other powers and perform the other duties assigned to the mayor in terms of this Act or delegated by council to the mayor.

POWERS	AND FUNCITONS OF THE SPEAKER			
This leage second correctly for displaying				

Speaker

Councillor Magetle David Tladi

- To preside at meetings of the council where he/she is present;
- To ensure that the council meets at least quarterly;
- To ensure compliance with the code of conduct for councillors, standing rules and order and and other relevant governing laws in the meetings of council and council's committees;
- To maintain order during meetings of the council;
- Ensure that the provisions in respect of privileges and immunities of councillors, as set out in section 28 of the structures act or any other applicable legislation, are adhered to.
- To ensure that council meetings are conducted in accordance with the rules and orders of the council;
- Determine the date and venue of ordinary council meetings;
- To convene special meetings of the council at the venue determined by her and at the time set out in any request that such a meeting be convened in terms of section 29(1) of the structures act.
- Ensures that councillor's motions are prepared and timeously tabled in terms of the procedural rules of Council

POWERS AND FUNCTIONS OF COUNCIL WHIP



Council Whip Cllr. Tebogo Phahlamohlaka

The Notice on the Upper Limits on Councillor Remuneration has introduced the Office of the Whip of Council in 2006. The ChiefWhip of Council is not an Office Bearer in terms of the LG: Municipal Structures Act, so the Council is not legally obliged to adopt a terms of reference for the Whip. It is, however, advisable to commit to a clear definition of the role of the Whip in relation to that of the Speaker. The Council of EMLM resolved to include and elect a Chiefwhip in its structure, whilst there are no statutory functions for the Whip of Council, the SALGA Guideline Document on the Roles and Responsibilities of Councillors, Political Structures and Officials (March 2011) cites the following as the functions of the Whip of the Council: -

- Political management of council meetings and committee meetings
- Inform councillors of meetings called by the Speaker and the Mayor and ensuring that such meetings quorate
- Advises the Speaker and Mayor on the Council agenda
- Informs councillors on important matters on the relevant agenda
- Advise the Speaker on the amount of time to be allocated to speakers and the order of such speakers
- Addressing the Council
- Assisting the Speaker in the counting of votes
- · Advising the Speaker and the Mayor of urgent motions
- Advising the Speaker and Mayor on how to deal with important items
- Advising the Speaker and Mayor on how to deal with important items not disposed of at a Council meeting

The Council Whip is accountable to the Council

MEMBERS OF EXECUTIVE COMMITTEE



Cllr Matjomane Germinor Delly Political Head Infrastructure Treasury



Cllr Phatlane Alfred Political Head Corporate Services



Cllr Machipa Aron Political Head Budget and



Cllr Mashilo Samaria Malope Political Head Community Services



Cllr Phetla Mannyana Grace Political Head Executive Support



Cllr Mmutle Thabo Nelson Political Head Planning & LED



Cllr Maloba Alpheus Matome EXCO Member



Cllr Shai Kweletsi Collen EXCO Member



Cllr Kotze Johan Pieter EXCO Member

FUNCTIONS OF EXECUTIVE COMMITTEE AS PER DELEGATION OF POWERS

- Oversee and monitor the implementation and enforcement of the municipality's credit control and debt collection
- Policy and by-laws and the performance of the municipal manager in implementing the policy and by-laws:
- When necessary, evaluate or review the municipality's credit control and debt collection policy and by-laws, or the implementation of the policy and by-laws, in order to improve efficiency of its credit control and debt collection mechanisms, processes and procedures;
- makes recommendations to council on proposed political structures of council;
- To report to council on all decisions taken by it; and makes recommendations to council in respect of
 its legislative powers;
- gives political directions to executive management team;
- determine strategic approaches, guidelines and growth parameters for the draft budget including tariff structures:
- delegates powers in respect of any of its powers to the mayor;

2.1.3 ADMINISTRATIVE GOVERNANCE

The Municipal Manager is the administrative head and act as interlink between the politicians and the administration. Municipal Manager together with all staff members and councillors are responsible for implementing the IDP and Budget and monitoring the progress made to ensure that services are delivered to the people. The Accounting Officer also provides guidance to political office bearers and to all officials in the municipality. There is a good relationship between the Municipal Manager, administration and political office bearers. All administrative issues that need intervention of council are referred to council for resolution.

The municipality during the financial year under review (2018 / 2019) advertised and filled the following Senior Management post namely: Development Planning. By the end of the financial year, there was only one vacant post of Chief Financial Officer. The administrative components of the municipality comprise of seven (7) senior managers and 27 divisional managers.

Table 5: EMLM management information

Directorate	Designation	Initial and Surname	Gender
Office of the	Municipal Manager	Ms R.M Maredi	Female
Municipal	Manager: Internal Audit	Mrs. V. P. Mokoele	Female
Manager	Chief Risk Officer	Mr L. K. Mathebe	Male
	Manager: IDP	Mr. K. J Motha	Male
	Manager: PMS	Ms R.P. Mdluli	Female
	Manager: Legal services	Ms PZP. Masutha	Female
Executive	Senior manager : Executive support	Mr. M M Kgwale	Male
Support	Manager: Communications	Mr. S. T Makua	Male
	Manager: Council Support	Mrs M Burger	Female
	Manager: IGR	Mr. M. J. Mathebe	Male
	Manager: Mayor Support	Vacant	
Corporate	Senior Manager : Corporate Services	Mr. N.D Matumane	Male

Directorate	Designation	Initial and Surname	Gender
Services	Manager: Human Resources and Development	Mr. L.M. Mafiri	Male
	Manager: Administration and Records	Mr. G.M Ditshego	Male
	Manager: ICT	Mr T. L. Mashaba	Male
Finance	Chief Financial Officer	Mr. P. G. Mapheto	Male
	Deputy CFO	Mr. M.L. Sebelemetja	Male
	Manager: Expenditure	Mr. C. Mtsweni	Male
	Manager: Budget and Treasury	Ms. K.U Sebelebele	Female
	Manager: Assets	Mr. M. C Tjiane	Male
	Manager: Supply Chain Management	Mr M P. Mthimunye	Male
	Manager: Revenue	Vacant	-
Infrastructure	Senior Manager : Infrastructure	Ms. M.R Makgata	Female
	Electrical Engineer	Mr K.K. Mametsa	Male
	Manager: PMU	Mr. F. Debeila	Male
	Superintendent Roads Construction Unit	Mr. J Malaka	Male
Community	Senior manager: Community Services	Ms. E Kegopotsemang	Female
Services	Manager: Environmental services	Ms M Mokhulwane	Female
	Manager: Licensing	Ms. M.V Matlala	Female
	Manager: Traffic	Mr. C Coetzee	Male
	Manager: Fleet	Mr. V Masilela	Male
	Manager: Hlogotlou	Mr. L. A Madiba	Male
	Manager: Roossenekal	Mr. M.J Maboa	Male
	Manager: Motetema	Mr. C. C. Masemola	Male
Development	Senior manager : Development Planning	Mr. N. W. Phala	Male
Planning	Manager: Development and Town Planning	Mr. B. Sethojoa	Male
-	Manager: LED	Mr Sebei	Male
	Manager: Property Management and Housing	Mr. R Palmer	Male

COMPONENT B: INTERGOVERNMENTAL RELATIONS

2.2 INTRODUCTION TO CO-OPERATIVE GOVERNANCE AND INTERGOVERNMENTAL RELATIONS

There are platforms established to maintain relationship between all three spheres of government. The purpose of the platforms is consultation with various interest groups and all other key stakeholders to insure that sectoral issues and projects are well captured within the IDP of the municipality for implementation.

2.2.1 Intergovernmental relations

2.2.2 District intergovernmental structures

Section 24 of Intergovernmental Relations Framework Act 2005, establishes the district intergovernmental forum to promote and facilitate sound relations between the District and Local municipalities and the forum is chaired by District Mayor. EMLM has a good relationship with Sekhukhune district municipality and all local municipalities within the district. There are different forums conducted by district where officials and politicians from local municipalities are invited to participate. The structures are as follows:

Table 6: District intergovernmental structures

Structures	Directorates	establishment
EXCO Lekgotla	Mayor and Municipal Manager	Provincial
Municipal Manager's forums	Municipal Manager	Provincial and District
IDP forums	IDP Manager	Provincial and District
PMS forums	PMS Manager	Provincial and District
LED forums	LED Manager	Provincial and District
Communicators' forum	Communication Manager	Provincial and District
SDM Disaster advisory forum	Superintendent: Disaster	District
MPAC forums	Council Support Manager	Provincial and District
District Environmental Forum	Manager Environmenta	District
Provincial Waste and Environmental Forum	Manager Environmental	Provincial
Chiefwhip's Forum	Mnager Council support	District and Provincial
District Town Planners Forum	Town Planner	District and Province

The above forums meet quarterly to discuss progress made on service delivery. The forums are facilitated by CoGHSTA representatives and district officials. They are very fruitful forums, as members use this opportunity to share ideas and to learn from each other, in order to improve service delivery.

2.2.3 Provincial intergovernmental structures

Section 16 of Intergovernmental Relations Framework Act 2005, establishes the premier's intergovernmental forum to promote and facilitate sound relations between the Province and municipalities. EMLM has a good relationship with provincial structures, namely CoGHSTA, Premier's Office and the Provincial Treasury. The province coordinated various forums where it met with members from all municipalities in the province, in order to discuss service delivery issues. Members from CoGHSTA, the Premier's Office and the provincial treasury also form part of those forums. The forums are:

- > Provincial intergovernmental forum
- Premier/Mayor's forum
- > Provincial monitoring and evaluation forum
- > Provincial government communicators' forum
- Municipal Public Accounts Committee forum.
- Provincial Waste Management Forum
- > Provincial Town Planners Forum
- > Provincial EPWP Incentive Grant Sector Forum
- Provincial IDP Forum
- > Provincial Speaker's Forum

Provincial Chiefwhip's Forum

The forums are very fruitful as any kind of question is clarified, and municipalities that lack capacity are identified and provided with all necessary support.

COMPONENT C: PUBLIC ACCOUNTABILITY AND PARTICIPATION

2.3 Introduction

In terms of Municipal Systems Act section 51(b) requires a municipality to establish and organize its administration to facilitate a culture of accountability amongst its staff;

Section 6 (i) states that a municipality must develop a system of municipal governance that compliments formal representative government with a system of participatory governance

Section 18 (i) (d) requires a municipality to supply its community with information concerning municipal governance, management and development.

2.3.1 Overview of public accountability and participation

Municipality uses different kinds of public participation, such as the Mayor's outreach, public meetings and IDP/Budget consultation, stakeholders' meetings in order to promote the culture of accountability.

Through this dictum, the people envisaged for a democracy whose attributes would be; people first in a government of the people by the people, a democracy wherein no decision would be taken without consultation of the people.

- This was brought to life by the democratic breakthrough of 1994, the adoption of the Constitution in 1996, and the
 formation of local government in 2000 and the subsequent laws that governs it. Chapter 4 of the Municipal System
 Act states A municipality must develop a culture of municipal governance that complements formal representative
 government with a system of participatory governance, and must for this purpose
 - a. encourage, and create conditions for, the local community to participate in the affairs of the municipality, including in-
- i. The preparation. implementation and review of its integrated development plan in terms of Chapter 5;
- ii. the establishment, implementation and review of its performance management system in terms of Chapter 6;
- iii. the monitoring and review of its performance, including the outcomes and impact of such performance;
- iv. the preparation of its budget; and
- v. strategic decisions relating to the provision of municipal services in terms of Chapter 8;
 - b. contribute to building the capacity of-
- i. the local community to enable it to participate in the affairs of the municipality; and
- ii. councillors and staff to foster community participation; and
- use its resources, and annually allocate funds in its budget, as may be appropriate for the purpose of implementing paragraphs (a) and (b

In Elias Motsoaledi Local Municipality, Public Participation is not an abstraction and it is not done merely for compliance, it is a platform for self-determination of the people by the people. The people directs the type of service delivery and type of administration they want. During the year under review both the Mayor and Speaker had numerous outreach programs to engage with communities of Elias Motsoaledi Local Municipality.

During the year under review, the Mayor embarked on four outreach programs as per the SDBIP. amongst the numerous interactions she had with communities. The first Mayor's Outreach was held on the 13th September 2018 with Groblersdal Business Community to engage on economic dynamics of the town and the surrounding areas. This Outreach was held as a sectoral initiative to engage directly with the relevant stakeholders. The five Traditional leaders within EMLM also formed part of the gathering. Among issues raised was the revitalization of Groblersdal as most buildings in CBD were not occupied because of the new mall. Stakeholders also emphasised the promotion and support of the Agricultural sector which is the main contributor to economic development of EMLM.

As part of contribution from the local traditional leaders, the municipality was encouraged to develop a program fro refuse removal in villages to enhance revenue collection.

The second Mayoral Outreach was held on the 26 September 2018 as part of Heritage celebrations. The Hon Mayor hosted the EMLM Traditional Health Practitioners as key stakeholders. The Traditional Health Practitioners Act 22 of 2007 was established to ensure to establishment of the Interim Traditional Health Practitioners Council of South Africa.

The Traditional Health Practitioners Program falls with the office of the Deputy President of the Republic and works in collaboration with Health Minister. The Act identified the following four categories of traditional health practice:

- Herbalism
- Divination
- Traditional birth attendant's practice
- Traditional surgeon

The event was convened to strengthen partnership with the local structure of traditional healers.

After violent service delivery protest in Masakaneng, ward 14, the Hon Mayor hosted an outreach with Masakaneng community to resolve service delivery challenges. The event was held on the 29th March 2019. This event was as well treated as an official handover of electrification project of Masakaneng informal settlement. The following are some of the service delivery issues raised.

- Electrification of the two portions of Masakaneng
- Weekly mobile clinic visit
- Construction of school in Masakaneng
- Mantainance of roads

The first and last outreach was held in a form of State of the Municipal Address in Monsterlus, Hlogotlou Stadium on the 28th May 2019. This event was informed by Chapter 4 of Municipal Systems Act No. 32 of 2000 which encourages municipalities to develop a culture of municipal governance that compliments formal representative government with a system of participatory governance and must for this purpose encourage and create conditions for local communities to participate in the affairs of the municipality.

The aim of the event was for the Mayor to present the status of service delivery commitments from the 2018/19 financial year and the future plans i.e. 2019/20 service delivery plans. The SOMA Outreach was coupled with Council meeting to approve budget and IDP.

2.3.2 Communication, participation and forums

Communication and engagement approaches of the municipality plays an important role in contributing to the public's understanding of public service and their engagement with local issues.

Public participation in the municipality is coordinated through the ward committee, petitions committee, public hearings, and IDP and Budget public participation meetings and Mayoral Izimbizos. These forums are also utilized as report back platforms on service delivery matters. The Speaker of Council plays an important role in coordinating public participation. The municipality uses notice boards, website, newspapers, rates payers and Facebook page to spread information, new plans, budget priorities, etc. The work of the Unit is informed by the municipal communications policy and communication strategy, which centralises the communications function in the Communications Unit.

The ward committee structures are used to narrow the gap between the municipality and communities, since ward committees have the knowledge and understanding of the residents and communities they represent. Community Development Workers (CDWs) act as a link between accessing communities in relation to community development initiatives/ programmes.

The IDP forum is constituted by Councillors representatives from business organisations, Magoši, ward committee, CDW, NGOs/ CBOs, government departments, parastatal organizations, Communication forum, Budget steering committee and stakeholder representatives of unorganized groups. The representatives are given an opportunity to represent community interests and contribute knowledge and ideas, building consensus and support for the planning process itself, and ensuring a broader ownership of the outcomes.

Media briefings are held to update the media about the latest information of the municipality. Bulk sms system is used to disseminate prompt information to the community.

2.3.2.1 MUNICIPAL COMMUNICATION PLATFORMS

Social Media

The Municipality uses social media platforms, as part of its communication tool offering, to communicate with residents. Communications Unit is the custodian of Municipal social media account, it also maintans social media accounts by implementing daily posts, responding to service delivery queries and general information about municipal services. The municipal social media account is: https://m.facebook.com/eliasmotsoaledi.localmunicipality

Radio Programme

Radio is one of the Municipality's main communication tools to convey service delivery messages across municipal jurisdiction. Priority for radio interviews is mainly given to political principals, Municipal Manager and the spokesperson/Manager Public Relations to engage directly with residents on municipal plans and programmes and to listen and respond to community complaints.

Municipal Website

The website is the main electronic communication platform for the Municipality to communicate with residents: The updated website continues to ensure that the public has access to the latest information and Improvement in the usage of the website included adding some easy to access quick links on the homepage as and when major projects go live;

Newsletter

The Newsletter is one of the Municipality's external communication tools to disseminate information to residents. Municipality utilises newsletters to inform public about municipal decisions and developments. The platform is part of municipal strategy to enhance external engagement to cultivate a culture of engagements.

2.3.3 Ward Committees

EMLM established ward committees in terms of Municipal Structures Act of 1998 and it has 310 ward committee members, which is 10 members per ward. All wards managed to elect ward committee members. Ward committees they report to Speakers offce on a monthly basis. For the year under review, two ward committee conference were held. Ward Committees assist members of the community by advising, assisting in organising community meetings and enable them to participate in those public meetings and take decisions that will take service delivery

2.3.4 Public meetings

The purpose of these meetings is to give feedback and account to the community on the implementation of the IDP/Budget of the municipality. They are further utilized as a platform to agree on community needs. During the year under review public meetings were held in different wards. All public meetings held were beneficial.

	PUBLIC MEETINGS									
Ward no	Nature and purpose of meeting	number of meetings	Number of Participatin g Municipal Councillors	Number of Participating Municipal Administrator s	Number of Community members attending	Issues raised by community	Issue address ed (Yes/No)	Dates and manner of feedback given to community		
01	Community meeting	08/07/2018 07/10/2018	01 01 01	00 00	059 018 044	Reservoir exposed without top cover Regravelling of roads program is too short to cover a vast ward	Yes No	Community meeting Community meeting		
		11/01/2019 22/02/2019	01	00	042	 22 RDPs finished and handed over to beneficiaries Local businesses not benefiting from 	Yes	Community meeting		
		01/05/2019	01	00	031	government services done in the ward Shortage of VIP toilets	No No	Community meeting Community meeting		
02	Community meeting	08/07/2018	01	00	085	EPWP Recruitment & ward committee replacent	Yes	Community meeting		
		09/09/2018 25/11/2018	01 01	00 00	056 041	Report on RDP allocations, 22 allocared Recruitment for EPWP program &	No	Community meeting		
		26/01/2019 27/04/2019 19/05/2019	01 01 01	00 00 00	036 046 057	Allocation of VIP Toilets Feedback application for community clinic RDP applications that are not successful Criminal activities is increasing in the ward	Yes No No No	Community meeting Community meeting Community meeting Community meeting		
03	Community meeting	08/07/2018 16/08/2018 28/08/2018 09/09/2018	01 01 01 01	00 00 00 00	030 010 097 036	 Replacing Asbestos roofs from old RDPs Hiring of painter at clinic Water shortage and fixing leaking pipes 	Yes No Yes No	Cmmunity meeting community meeting Community meeting Community meeting		

06	Community meeting	20/07/2018 10/08/2018	01 01	00 00	150 079	Launching of councillors cup.Women's Day celebrations.	Yes Yes	community meeting community meeting
05	Community meeting	08/07/2018 07/10/2018 14/02/2019 22/03/2019 24/04/2019 12/05/2019	01 01 01 01 01 01	00 00 00 00 00 00	064 047 084 081 039 084	Reports on Bus Road phase 4 No report (rollcall only) No report (rollcall only) No report (rollcall only) No report (rollcall only) No report (rollcall only)	Yes No No No No No	community meeting Community meeting Community meeting Community meeting Community meeting Community meeting
		16/04/2019 07/05/2019	01 01	00 00	015 08	Service delivery Recruitment for KFC Mitsie	No Yes	stakeholders meetin stakeholders meetin
		22/03/2019	01	00	30	Freedom park electrification Boreholes drilled in September still not equipped	No No	community meeting community meeting
		04/02/2019	01	00	105	No intervention on the regravelling program, stiil ward 4 skipped Allocation of VIP Toilets(100 allocated Persistantly reported on water challenges	No Yes No	community meeting
		17/01/2019	01	00	102	RDP houses shortage Motsie KFC Recruitment	Yes	community meeting
		15/11/2018	01	00	102	boreholes&old maintainedRegravelling program skipped ward 4	No	community meeting community meeting
04	meeting	16/09/2019	01	00	022	Unplanned/ no survey in Allocation of sites Report to community Drilling new	No Yes	community meeting community meeting
04	Community	08/07/2018	01	00	065	Request to meet Mayor Dirty streets & Diapers through allover.	Yes	community meeting
		02/04/2019	01	00	017	Leaking still tankKgaphamadi boreholes construction	Yes	Community meeting
		04/11/2018 04/02/2019	01	00	022 013	Construction of speed humps Naganeng. Leaking still tank	Yes Yes	Community meeting Community meeting
		10/10/2018	01	00	018	projects busy at the wardUnelectrified households at Naganeng.	No Yes	Community meeting Community meeting
		40/40/0040	0.4	00	040	Enforcement of 30% local beneficiation on		

		23/08/2018 09/09/2018 07/10/2018 04/11/2018 21/11/2018	01 01 01 01 01	00 00 00 00 01	109 032 065 040 022	Youth Development meeting. Recruitment at Philadelphia. Launching of CPF. Report on D1948 progress report. Allocation of VIP Toilets (300) RDP houses allocations (29) & hire CLO Progress report on D1948 IEC presentation on voter registration. Disaster management workshop	No Yes No Yes Yes Yes	community meeting
07	Community meetings	20/10/2018	01	00	044	Kolofane Water shortage	No	Community meeting
08	Community meeting	08/07/2018 25/07/2018 05/08/2018 26/09/2018 12/12/2018 22/02/2019 14/03/2019 21/04/2019 08/05/2019	01 01 01 01 01 01 01 01 01	00 00 00 00 01 00 00 00 00	042 062 053 035 034 019 038 034 061	Roads regravelling program RDP applications Icollege presentation Process to repair RDPs with defects Water shortage in Taiwan Workhop consumer rights VIP Toilets allocations 22 for Malaeneng Crime Water shortage VIP Toilets allocation for Taiwan 14 units Electricity in Taiwan	Yes Yes Yes No Yes	community meeting community meeting community meeting community meeting LEDET workshop Community meeting Community meeting Community meeting Community meeting Community meeting Community meeting

09	Community meetings	13/07/2018 20/07/2018 25/07/2018 01/08/2018 23/09/2018 14/10/2018 22/11/2018 15/03/2019 15/04/2019 06/05/2019 12/06/2019	01 01 01 01 01 01 01 04 01 01 01	00 00 00 00 00 00 00 07 00 00 00	075 037 046 050 065 077 0170 046 059 027	No Report (rollcalls only) Introduction of Tambo/Walter Sisulu Road No report (rollcalls only) No Report (Rollcalls only) No Report (Rollcalls only) Meeting with Eskom (Electricity) Revenue Enhancement Campaign No reports (roll calls only) VIP Toilets project update No report (rollcall only)	No Yes No No No Yes No No No No No No	Community meeting Community meeting Community meeting Community meeting Community meeting Stakeholders meet Community meeting Stakeholders meeti Community meeting Community meeting Community meeting Community meeting Community meeting Community meeting
10	Community meeting	12/07/2018 27/08/2018 09/09/2018 05/10/2018 20/11/2018 13/12/2018 06/01/2019 06/03/2019	01 01 01 01 01 01 01 01	00 00 00 00 00 00 00 00	080 048 050 -no rollcall 050 044 027 No rollcall	Meeting with Livestock Farmers&Moshate Electrification of 68 houses as allocated Feedback on Electrification project Hiring of project CLO No report (rollcalls only) No report (rollcall only) No report (Roll Calls only) Report that electrification project is	Yes Yes Yes Yes Yes No No No	Stakeholders Meeti Community meeting Community Meeting Community Meeting Community Meeting Community Meeting Community meeting Community meeting
		08/03/2019 06/04/2019	01	00	050 042	concluded, however workers are not paid 01 Desaster RDP allocated to the Ward Moshate Road Project is complete 76 units allocated for electrification Follow up on Employees not paid from electrification program Launching of Youth Forum	Yes No No	Community meeting Community meeting Community meeting
11	Community meeting	17/07/2018 15/08/2018 15/09/2018	01 01 01	00 00 00	075 031 019	Sewage overflow at 5 Morgan& Elandsdrn Good progress reported on VIP toilets pri Bad state of R25 Bloempoort extension needs electricity How to curb Illigal dumpings	Yes Yes No Yes	Community meeting Community meeting Community meeting Community meeting

12	Community meeting	26/07/2018 22/08/2018 26/08/2018 17/09/2019 08/10/2018 09/12/2018 07/01/2019 07/02/2019 19/03/2019 09/04/2019 06/05/2019	01 01 01 01 01 01 01 01 01 01	00 00 00 00 00 00 00 00 00 00	040 066 018 078 023 064 080 058 035 020	 Eskom turnaround time for faults reported No report (rollcall only) Service delivery challenges at Makuwa which is a farm (no water, no RDPs) Water shortage (SDM has now provided a Tank and regularly filled) Bad road (to be covered in regravelling program) Introduction & side allocation for RDP building project 74 units. Progress on fixing 5 boreholes in the ward Crime prevention No report (roll call only) No report (rollcall only) State of service delivery at Mvujini poor, lack water, VIP toilets, roads are bad 	Yes Yes No Yes Ves No Yes No No No No	Community meeting Community meeting Community meeting Community meetring Community meeting
13	No community meetings	No community meetings	No community meetings	No community meetings	No community meetings	No community meetings		No community meetings
14	No Community meetings	No community meetings	No community meetings	No community meetings	No community meetings	No community meetings	No	No meetings
15	Community Meetings	15/08/2018 08/10/2018 13/10/2018 17/11/2018 02/12/2018 02/02/2019 05/05/2019 10/06/2019	01 01 01 01 01 01 01 06 01	00 00 00 00 00 00 00 04 00	36 57 73 35 39 37 170 148	 Jojo tanks Renovation of police station Rdp houses Water shortage Donation from a church to drill water Extension of pipes from steel tank Main road to Masoing 	Yes Yes Yes No Yes No No No	Community meeting

						Vip toilets 400 promised		
16	Community Meeting	10/07/2018 16/08/2018 30/04/2019 19/05/2019	01 01 01 01	00 00 00 00	34 24 18 107	Bulk pipe line Rdp houses Communial taps stolen Attendance register only	No Yes Yes No	Community meeting Community meeting
17	Community meeting	18/09/2018 06/10/2018	01 01	00 00	No rollcall 69	Briefing on the RDP project Potholes reasilling project Need for highmast light at Matshelapata	Yes Yes No	Community meeting
18	Community	06/07/2018	01	00	101	Request for regravelling of internal roads	Yes	Community meeting
	meeting	13/08/2018	01	00	058	Establishment of ward business forum	Yes	Community meeting
		16/08/2018 11/09/2018	01 01	00 00	063 094	Eskom PSC	Yes	Community meeting
		27/10/2018 10/11/2018 16/12/2018	01 01 01	00 00 00	048 053 059	 Electrification of Masodi Villagw No report (roll call only Water problems at Talane and Sywerfont 	Yes Yes No	Community meeting Community meeting Community meeting
		07/01/2019 15/02/2019 17/02/2019	01 01 01	00 00 00	074 045 170	No report (roll call only No Water at Mphephisang Water problems across the Ward No report (roll call only)	No No No No	Community meeting Community meeting Community meeting Community meeting
		/03/2019 04/04/2019 03/05/2019 02/06/2019	01 01 01 01	00 00 00 00	024 161 065 034	 No report (roll call only) No report (rollcall only) No Water at Mphepixeng section No report (register only) 	No No Yes No	Community meeting Community meeting Community meeting Community meeting
19	Community meeting	13/08/2018 11/09/2018	01 01	00	062 033	Electrification of Thabaleboto Extension No report (rollcall only)	Yes No	Community meeting Community meeting
		31/01/2019 07/02/2019 28/02/2019	01 01 01	00 00 00	044 042 040	No report (roll call only)No report (roll call only)	No No No	Community meeting Community meeting Community meeting
		25/02/2019 28/03/2019	01 01	00 00	026 014	No report (rollcall only) No report (rollcall only) No report (rollcalls only)	No No	Community meeting Community meeting

20	Community meeting	No meetings	No meetings	No meetings	No meetings	No meetings	No meetings	No meetings
21	Community meeting	30/07/2018 07/08/2018 05/09/2018 08/10/2019 13/01/2019 11/03/2019 09/04/2019 27/05/2019 05/05/2019	01 01 01 01 01 01 01 01	00 00 00 00 00 00 00 00	23 36 72 66 39 56 54 78	 Handing over of a contractor Tarring Access Road Water report Alien plant recruitment No report No report Water report Kgaphamadi bus road project 	Yes Yes	Community meeting and Speakers outreach Community Community meeting Community meeting Community meeting Community meeting Community meeting Community meeting
22	Community meeting	08/07/2018 05/08/2018 16/09/2018 07/10/2018 16/02/2019 03/03/2019 24/04/2019	01 01 01 01 10 01 10	00 00 00 00 00 07 00 00	52 49 59 71 398 72 16	 Attended register only Attended register only Handing over of rdp contractor Attended register only Joint program of budget consulation Attended register only Attended register only Attended register only 	Yes	Community meeting
23	Community meeting	31/07/2019 07/08/2019 06/10/2019 06/11/2019 09/01/2019 01/02/2019	01 01 01 01 01 01	00 00 00 00 00 00	95 68 32 36 68 28	PRET database registration Water and sanitation Water tanks shortage Attended register only Pit hole requested for Ngulu school VIP Toilets	No No yes	Community meeting
24	Community meeting	02/08/2018 09/09/2018 07/10/2018 04/11/2018 02/12/2018 28/02/2019 27/03/2019 24/04/2019	01 01 01 01 01 01 01 01	00 00 00 00 00 00 00 00	83 25 70 75 17 25 32 49	 Legolaneng road/ 35 houses completed Electrification Phomola Water shortage Low level bridge Water tankers VIP Toilets, Rdp units Regravelling at new stands 	Yes Yes No Yes No yes yes no	Community meeting

25	Community meeting	01/07/2019 08/07/2019 08/07/2019 01/09/2019 11/10/2019 03/05/2019	01 01 01 02 01 01 01	00 00 02 00 00 00 00	64 30 52 36 45	Water shortage Vip toilets , water Need for borehole Electrification Makaepea Patching of poholes/Roads Water Renovate Dikgalaopeng primary	No No No Yes Yes No No	Community meeting Communitymeeting
26	Community meeting	05/08/2019 10/09/2019 29/10/2019 10/12/2019 03/03/2019 01/05/2019 10/06/2019	01 01 01	00 00 01	64 30 65	 Leakage of bulk water pipes Illegal connection of water Vip toilets Construction – road paving Water shortage Regravelling of streets Sassa 	No No Yes Yes No Yes yes	Community meeting
27	Community meetin	30/06/2019 01/05/2019 10/03/2019 31/03/2019 04/02/2019 10/01/2019 07/10/2018 19/08/2018 31/07/2018 10/06/2018	01 01 01 01 01 01 01 01 01	00 00 00 00 00 00 00 00 00	38 60 64 34 54 45 41 36 69 84	 Road mainly the one to Stadium Increase number of High mast lights Water Regravelling Vip units Tar road stadium road Waste collection Jojo tanks Highmass lights Water shortage 	No No No Yes Yes No No Yes No No	Community meeting Community meeting Community meeting Community meeting Communitymeeting Communitymeeting Community meeting Community meeting Community meeting Community meeting
28	Community meeting	08/17/2018 24/08/2018 24/11/2018 5/12/2018 03/02/2019 20/03/2019	01 01 01 01 01 01	00 00 00 00 00 00	42 25 74 104 34 69	 Electrification Gravelling of Roads Water Mobile clinic Vip toilets Sassa 	Yes Yes No No No No	Community meeting Community meeting Community meeting Community meeting Community meeting Community meeting

		14/04/2019 05/05/2019 22/06/2019	01 09 01	00	115 369 29	Tar road at dipakapakengServices to all wardsWater	Yes Yes No	Community meeting Community meeting Speakers outreach
29	Community meeting	05/07/2018 16/08/2018 05/09/2018 23/01/2019 04/02/2019 23/05/2019 03/06/2019	01 01 01 01 01 01 01 01	01 00 00 00 00 00 00	57 108 37 15 39 74 41	 Repairs of boreholes RDP & dumping site needed Patching of boreholes Vip units Regravelling Clinic Water shortage at maratheng 	Yes No Yes Yes Yes No No	Community m Community meeting Community meeting Community meetin Community meeting Community meeting Community meeting
30	Community meeting	08/06/2019 15/11/2018 05/01/2019 06/12/2018 17/09/2018 14/01/2018 19/11/2018	01 01 01 01 01 01 01	00 00 00 00 00 00 00 00	55 219 49 42 55 30 68	RDP houses for people residing in farms Disconnection of electricity (electricity to be sod straight from Eskom) Land for housing Vip toilets Mining issues Water shortage	No No No Yes Yes No	Community meeting Community meeting Community meeting Community meeting Community meeting
31	Community meeting	08/07/2018 07/10/2018 08/11/2018 18/01/2019 13/06/2019	01 01 04 01 01	00 00 05 00 07	57 38 208 56 26	 Sewer leakage takes long to be fixed. Need for land. Collection of revenue Illegal speed humps&potholes High bill of water Illegal invation of land 	Yes No Yes No No	Community meeting Community meeting Community meeting Community meeting Community meeting Community meeting

2.3.5 WARD BASED MEETINGS

Name (Number) and Elected Ward (Yes/No) Established (Yes/No) Monthly Committee Members (Yes/No) Monthly Committee Meetings Held Submitted to Meetings Held	Ward	Name of Ward Councillor	Committee	Number of	Number of	Number of
Ward Committee Julia Maredi Simphiwe Mahlangu Jane Sibiloane Martha Nxumalo junior Thethe Anges Mmotong Simphiwe Mthombeni Samual Phasha Christa kotelo Mabodika Kgati Maepa Ward No 02 Cilr Phatlane A Ward Committee Mathabathe Mpho Monage Tshepo Khama Mahlangu Geeilbooi Makua Samuel Dunge Olgar Bafedi Aibiot (Deceased) Mankye Hermans Moloi Abednigo Phatlane Lucy Boroko Kodisang Mathews Ward No Cilr Mamakoko M.L Ward Committee Mputsu David Mahlangu Sonia Magashule Marie Mokwala Matron Mokwana Stephina Modiba Mary Tshego	Name (Number)	and Elected Ward Committee Members	Established (Yes/No)	Monthly Committee Meetings Held During Year	Monthly Reports Submitted to Speakers	Quarterly Public Ward Meetings Held During Year
Julia Maredi Simphiwe Mahlangu Jane Sibiloane Martha Nxumalo junior Thethe Anges Mmotong Simphiwe Mthombeni Samual Phasha Christa kotelo Mabodika Kgati Maepa Ward Committee Mathabathe Mpho Monage Tshepo Khama Mahlangu Geeilbooi Makua Samuel Dunge Olgar Bafedi Albiot (Deceased) Mankge Hermans Moloi Abednigo Phatlane Lucy Boroko Kodisang Mathews Ward Committee Myros Olgar Bafedi Albiot (Deceased) Mankge Hermans Moloi Abednigo Phatlane Lucy Boroko Kodisang Mathews Ward No 03 Ward Committee Mputsu David Mahlangu Sonia Magashule Marie Mokwala Matron Mokwana Stephina Modiba Mary Tshego	Ward No 01		Yes	10	10	4
Simphiwe Mahlangu Jane Sibiloane Martha Nxumalo junior Thethe Anges Mmotong Simphiwe Mthombeni Samual Phasha Christa kotelo Mabodika Kgati Maepa Ward No 02 Cilr Phatlane A Ward Committee Mathabathe Mpho Monage Tshepo Khama Mahlangu Geeilbooi Makua Samuel Dunge Olgar Bafedi Aibiot (Deceased) Mankge Hermans Moloi Abednigo Phatlane Lucy Boroko Kodisang Mathews Ward No 03 Cilr Mamakoko M.L Ward Committee Myustu David Mahlangu Sonia Magashule Marie Mokwala Matron Mokwana Stephina Modiba Mary Tshego						
Jane Sibiloane Martha Nxumalo junior Thethe Anges Mmotong Simphiwe Mthombeni Samual Phasha Christa kotelo Mabodika Kgati Maepa Ward No 02 Clir Phatlane A Ward Committee Mathabathe Mpho Monage Tshepo Khama Mahlangu Geeilbooi Makua Samuel Dunge Olgar Bafedi Aibiot (Deceased) Mankge Hermans Moloi Abednigo Phatlane Lucy Boroko Kodisang Mathews Ward No 03 Ward Committee Mputsu David Mahlangu Sonia Magashule Marie Mokwala Matron Mokwana Stephina Modiba Mary Tshego						
Martha Nxumalo junior Thethe Anges Mmotong Simphiwe Mthombeni Samual Phasha Christa kotelo Mabodika Kgati Maepa Ward No 02 Cllr Phatlane A Ward Committee Mathabathe Mpho Monage Tshepo Khama Mahlangu Geeilbooi Makua Samuel Dunge Olgar Bafedi Aibiot (Deceased) Mankge Hermans Moloi Abednigo Phatlane Lucy Boroko Kodisang Mathews Ward No 03 Ward Committee Mputsu David Mahlangu Sonia Magashule Marie Mokwala Matron Mokwana Stephina Modiba Mary Tshego						
junior Thethe Anges Mmotong Simphiwe Mthombeni Samual Phasha Christa kotelo Mabodika Kgati Maepa Ward No 02 Cilr Phatlane A Ward Committee Mathabathe Mpho Monage Tshepo Khama Mahlangu Geeilbooi Makua Samuel Dunge Olgar Bafedi Albiot (Deceased) Mankge Hermans Moloi Abednigo Phatlane Lucy Boroko Kodisang Mathews Ward No 03 Cilr Mamakoko M.L Ward Committee Mputsu David Mahlangu Sonia Magashule Marie Mokwana Stephina Modiba Mary Tshego						
Anges Mmotong Simphiwe Mthombeni Samual Phasha Christa kotelo Mabodika Kgati Maepa Ward No 02 Clir Phatlane A Ward Committee Mathabathe Mpho Monage Tshepo Khama Mahlangu Geeilbooi Makua Samuel Dunge Olgar Bafedi Albiot (Deceased) Mankge Hermans Moloi Abednigo Phatlane Lucy Boroko Kodisang Mathews Ward No 03 Clir Mamakoko M.L Yes 08 08 4 Ward Committee Mputsu David Mahlangu Sonia Magashule Marie Mokwala Matron Mokwana Stephina Modiba Mary Tshego						
Simphiwe Mthombeni Samual Phasha Christa kotelo Mabodika Kgati Maepa Ward No 02 Cilr Phatlane A Ward Committee Mathabathe Mpho Monage Tshepo Khama Mahlangu Geeilbooi Makua Samuel Dunge Olgar Bafedi Aibiot (Deceased) Mankge Hermans Moloi Abednigo Phatlane Lucy Boroko Kodisang Mathews Ward No 03 Cilr Mamakoko M.L Yes 08 08 4 Ward Committee Mputsu David Mahlangu Sonia Magashule Marie Mokwala Matron Mokwana Stephina Modiba Mary Tshego						
Samual Phasha Christa kotelo Mabodika Kgati Maepa						
Christa kotelo Mabodika Kgati Maepa						
Kgati Maepa						
Ward No 02 Cllr Phatlane A Yes 9 9 4 Ward Committee Mathabathe Mpho Monage Tshepo Khama Mahlangu Geeilbooi Makua Samuel Dunge Olgar Bafedi Aibiot (Deceased) Mankge Hermans Moloi Abednigo Phatlane Lucy Boroko Kodisang Mathews 8 08 4 Ward No 03 Cllr Mamakoko M.L Ward Committee Mputsu David Mahlangu Sonia Magashule Marie Mokwala Matron Mokwana Stephina Modiba Mary Tshego Yes 08 08 4						
Ward Committee Mathabathe Mpho Monage Tshepo Khama Mahlangu Geeilbooi Makua Samuel Dunge Olgar Bafedi Aibiot (Deceased) Mankge Hermans Moloi Abednigo Phatlane Lucy Boroko Kodisang Mathews Ward No 03 Cllr Mamakoko M.L Yes 08 08 4 Ward Committee Mputsu David Mahlangu Sonia Magashule Marie Mokwala Matron Mokwana Stephina Modiba Mary Tshego		Kgati Maepa				
Ward Committee Mathabathe Mpho Monage Tshepo Khama Mahlangu Geeilbooi Makua Samuel Dunge Olgar Bafedi Aibiot (Deceased) Mankge Hermans Moloi Abednigo Phatlane Lucy Boroko Kodisang Mathews Ward No 03 Cllr Mamakoko M.L Yes 08 08 4 Ward Committee Mputsu David Mahlangu Sonia Magashule Marie Mokwala Matron Mokwana Stephina Modiba Mary Tshego	Mard No 02	Clir Dhotlana A	Voc	0	0	4
Mathabathe Mpho Monage Tshepo Khama Mahlangu Geeilbooi Makua Samuel Dunge Olgar Bafedi Aibiot (Deceased) Mankge Hermans Moloi Abednigo Phatlane Lucy Boroko Kodisang Mathews Ward No 03 Cllr Mamakoko M.L Yes 08 08 4 Ward Committee Mputsu David Mahlangu Sonia Magashule Marie Mokwala Matron Mokwana Stephina Modiba Mary Tshego	Walu NO 02		162	9	9	4
Monage Tshepo Khama Mahlangu Geeilbooi Makua Samuel Dunge Olgar Bafedi Aibiot (Deceased) Mankge Hermans Moloi Abednigo Phatlane Lucy Boroko Kodisang Mathews Ward No 03 Cllr Mamakoko M.L Yes 08 08 4 Ward Committee Mputsu David Mahlangu Sonia Magashule Marie Mokwala Matron Mokwana Stephina Modiba Mary Tshego	ŀ		-			
Mahlangu Geeilbooi Makua Samuel Dunge Olgar Bafedi Aibiot (Deceased) Mankge Hermans Moloi Abednigo Phatlane Lucy Boroko Kodisang Mathews Ward No 03 Cllr Mamakoko M.L Yes 08 08 4 Ward Committee Mputsu David Mahlangu Sonia Magashule Marie Mokwala Matron Mokwana Stephina Modiba Mary Tshego			-			
Makua Šamuel Dunge Olgar Bafedi Aibiot (Deceased) Mankge Hermans Moloi Abednigo Phatlane Lucy Boroko Kodisang Mathews Ward No 03 Cllr Mamakoko M.L Yes 08 08 4 Ward Committee Mputsu David Mahlangu Sonia Magashule Marie Mokwala Matron Mokwana Stephina Modiba Mary Tshego	ŀ		-			
Dunge Olgar Bafedi Aibiot (Deceased) Mankge Hermans Moloi Abednigo Phatlane Lucy Boroko Kodisang Mathews Ward No 03 Cllr Mamakoko M.L Yes 08 08 4 Ward Committee Mputsu David Mahlangu Sonia Magashule Marie Mokwala Matron Mokwana Stephina Modiba Mary Tshego			-			
Bafedi Aibiot (Deceased) Mankge Hermans Moloi Abednigo Phatlane Lucy Boroko Kodisang Mathews Ward No 03 Cllr Mamakoko M.L Yes 08 08 4 Ward Committee Mputsu David Mahlangu Sonia Magashule Marie Mokwala Matron Mokwana Stephina Modiba Mary Tshego			=			
Mankge Hermans Moloi Abednigo Phatlane Lucy Boroko Kodisang Mathews Ward No 03 Cllr Mamakoko M.L Yes 08 08 4 Ward Committee Mputsu David Mahlangu Sonia Magashule Marie Mokwala Matron Mokwana Stephina Modiba Mary Tshego			=			
Moloi Abednigo Phatlane Lucy Boroko Kodisang Mathews Ward No 03 Cllr Mamakoko M.L Yes 08 08 4 Ward Committee Mputsu David Mahlangu Sonia Magashule Marie Mokwala Matron Mokwana Stephina Modiba Mary Tshego		1 /				
Phatlane Lucy						
Boroko Kodisang Mathews						
Ward No 03 Cllr Mamakoko M.L. Yes 08 08 4 Ward Committee Mputsu David Mahlangu Sonia Magashule Marie Mokwala Matron Mokwana Stephina Modiba Mary Tshego		Roroko Kodisang Mathews	-			
03 Ward Committee Mputsu David Mahlangu Sonia Magashule Marie Mokwala Matron Mokwana Stephina Modiba Mary Tshego		Dorono riodiodrig matieno	_			
03 Ward Committee Mputsu David Mahlangu Sonia Magashule Marie Mokwala Matron Mokwana Stephina Modiba Mary Tshego						
Mputsu David Mahlangu Sonia Magashule Marie Mokwala Matron Mokwana Stephina Modiba Mary Tshego			Yes	08	08	4
Sonia Magashule Marie Mokwala Matron Mokwana Stephina Modiba Mary Tshego	03					
Marie Mokwala Matron Mokwana Stephina Modiba Mary Tshego						
Matron Mokwana Stephina Modiba Mary Tshego						
Stephina Modiba Mary Tshego						
Mary Tshego		Matron Mokwana				
			4			
Mmapula Kgaphola			4			
	}		-			
Delige Mothibi	}		4			
Lucy Kgaphola			-			
Frans Makua		rians wakua				
Ward No 04 Cllr Moima L.M Yes 09 09 4	Ward No 04	Cllr Moima L.M	Yes	09	09	4
Ward Committee					-	
Dipuo Mashabela			1			
Lebogang Dinba			1			
Kanyane Mphahlele			1			
Makitla Sello						

Ward Name (Number)	Name of Ward Councillor and Elected Ward Committee Members	Committee Established (Yes/No)	Number of Monthly Committee Meetings Held During Year	Number of Monthly Reports Submitted to Speakers 'Office on Time	Number of Quarterly Public Ward Meetings Held During Year
	Fatima Thabethe				
	Selina Matlou				
	Lucas Mathimunyane				
	Kenneth Malapele				
	Anges Ramphisa	-			
	Israel Malapela				
Ward No 05	Cllr Makweoane	Yes	8	8	4
Walu NO 05	Ward Committee	169	0	0	4
	Violet Mashigo	_			
	Fannie Nkambule	_			
	Monicca Makgatsela	1			
	Sharleen Mphake				
	Mankwe Mokgabudi				
	Petrus Matentshi				
	Mapaseka Mokgabudi				
	Leshate Mashabela				
	Nelson Mogano				
	Thili Lepota				
	A.,				
Ward No 06	Cllr Ndlovu R.N Ward Committee	Yes	10	10	4
	Thethan Mahlangu				
	Ntombi Mahlaba				
	Nokuthula Reginah				
	Winile Ndlangamandla				
	Zakhele Hlathi				
	Sipho Mandlazi				
	Adelaide Limakwe				
	Zanele Magubane	1			
	Delisa Joseph				
	Popi Mashego				
Ward No 07	Cllr:Phala Lucas	Yes	4	4	4
vvalu NO U/	Ward Committees:	100	-	7	7
		-			
	Philimon Moshiga	-			
	Brenda Phasha Nomsa Sibeko	1			
	Glass Makatelele	1			
	Jan Mtshweni	-			
	Busisiwe Magolego	1			
	Tebogo Mokgoadi	1			
	Ericca Makuwa	1			
	Benjamane masweu	1			
	Simon Thipe	1			

Ward Name (Number)	Name of Ward Councillor and Elected Ward Committee Members	Committee Established (Yes/No)	Number of Monthly Committee Meetings Held During Year	Number of Monthly Reports Submitted to Speakers 'Office on Time	Number of Quarterly Public Ward Meetings Held During Year
Ward No 08	Cllr Ratlou S.W	Yes	11	11	4
	Ward committees				
	Charlotte Mogudi				
	Moshingwaneng Ditshego				
	Isaiah Mahlangu				
	Annah Wessels				
	Friedah Phetla				
	Bangiswane Mthombeni				
	Resigned				
	Albert Mafa				
	Resigned				
	Gloria Rahlogo				
Ward No 09	Cllr Ratau R.M	Yes	08	08	4
	Ward Committees:				
	Elijah Ntombela				
	Isaac Makofane				
	Mafa Mashinini				
	Sebongile Mohlape				
	Coshiwe Nkambule				
	Eric Nkosi				
	Louisa Masilela				
	Fortune Tsholofelo				
	Aaron Mtshweni				
	Joseph Manzini				
	·				
Ward No 10	Cllr Madisa K.F	Yes	09	09	4
	Ward Committees:				
	Zandra Makitla				
	Mathebe Rebbeca				
	Katlego Sifoleshe Madire				
	Modupi Mohlamanyane				
	Ivy Madisa				
	Zodwa Ngele				
	Sandra Ramphisa				
	Mathebe Buti				
	.Malefahlo Mokgase				
	mohlamonyane Motsumi				
Ward No 11	Cllr Namane G.R	Yes	02	02	1
	Ward Committees:				
	1 Wonderboy Cekhu	1			
	2 Delane Mugeri	1			
	3 Eleoner Matlou	1			
	4 Sepadi Mampuru				
	5 Malelula leepo	7			

Ward Name (Number)	Name of Ward Councillor and Elected Ward Committee Members	Committee Established (Yes/No)	Number of Monthly Committee Meetings Held During Year	Number of Monthly Reports Submitted to Speakers 'Office on Time	Number of Quarterly Public Ward Meetings Held During Year
	6 Samora Madisa				
	7 Rina Mutha				
	8 Moses Mafiri				
	9 Thobile Mathibedi				
	10 Anges setoto Magopa				
W 1N 40	OII DI UI		40	40	4
Ward No 12	Cllr Phorotlhoe	Yes	10	10	4
	Ward Committees				
	Mmadisele Mathebe				
	Moleme Podile				
	Mmalehu Mohlala Mothaku Namane				
	Calvin Mathunyane				
	Elizabeth Monageng Doctor Nakedi				
	Alfred Makitla				
	Betty Mathebe				
	Klass Mathebe				
	Mass Mathebe				
Ward No 13	Cllr Oosthuizen W.N.S	Yes	09	09	1
	Ward Committees:				
	Martin Coetsee				
	Dirk Hessels				
	phochanaD.M				
	Maria D.Fourie				
	J.H Mmakole				
	Dirk Walker				
	T.S Matsomane				
	A.J Schombee				
	Franska Kleinhans				
	Shaun A.Mellors				
Ward No 14	Cllr: Bogopa B	Yes	04	04	4
	Ward Committees:				
	Bareng Mphahlele(Resigned				
	Phakwane Mareng				
	Moses Boshielo				
	Chikane Kgorutle				
	Makeke Mantwa				
	Dipou Matlala				
	Stepen Maleka				
	Jaremia Phetla				
	Enock Ramoispa				
	Maggie Isa				
Ward No 15	Cllr: Mahlangu J	Yes	07	07	4
vvalu INO 13	Ward Committees:	163	OI .	O1	7
	Lucas Zwane				
	Lucas Zwalic			1	1

Ward Name (Number)	Name of Ward Councillor and Elected Ward Committee Members	Committee Established (Yes/No)	Number of Monthly Committee Meetings Held During Year	Number of Monthly Reports Submitted to Speakers 'Office on Time	Number of Quarterly Public Ward Meetings Held During Year
	Rinah Mahlangu				
	Job Tshepo Mokwena				
	Sbongile Nkosi				
	Sibongile Masilela				
	Thomas Mthombeni				
	Johannah Mashiya				
	Malehu Mokoana				
	Jan Masimula				
	Msanomnlane Mahlangu				
	3				
Ward No 16	Cllr: Zulu B.M	Yes	4	4	3
	Ward Committees				
	Mapule				
	Mokgolokgotho(removed)				
	Jabulane Mahlangu				
	Sarah Skosana				
	Fanie Makua				
	December Msitsa				
	Sinah Mahlangu				
	Maria Mthimunyane				
	Nick Mgidi				
	Khomotso Maphosa(not on				
	IEC roll)				
	Kodin Skhosana				
14/ 151 47	011 D / TT		-	_	
Ward No 17	Cllr: Ratau T.T	Yes	5	5	2
	Ward Committees:				
	Irene Mokwana				
	Moetana Mohlala				
	Rankepile Mabelane				
	Kagiso Mabelane				
	Gabriel Magashula				
	Jeaneth Motshana				
	Motlalepule Madihlaba				
	Freddy Nkadimeng(decease				
	Andries Hlabishe				
	Annah Masemola				
Ward No 18	Cllr: Machipa T.A	Voc	12	12	4
vvalu NO 10		Yes	12	14	4
	Ward Committees: Martha Mohlahlo	-			
		-			
	Jamis Chego	-			
	Maria Tshehla				
	Mojalefa Rankwe				
	Tumishi Mohlahlo				
	Annah Mnguni				
	Elsa Fenyane(resigned)				
	Sydney Phetla				

Ward Name (Number)	Name of Ward Councillor and Elected Ward Committee Members	Committee Established (Yes/No)	Number of Monthly Committee Meetings Held During Year	Number of Monthly Reports Submitted to Speakers 'Office on Time	Number of Quarterly Public Ward Meetings Held During Year
	Shemeng Mtshweni				
	Maria Makuwa				
Ward No 19	Cllr: Masimula P	Yes	5	5	4
Wala No 15	Ward Committees:	100	0		7
	Sophi Masemola	1			
	Amos Gabril	1			
	Sinkie Skosana	1			
	Ranapo Chigo	1			
	Rose Mtshweni	1			
	Keneth Mahlangu	1			
	Shabangu Dlalabaphi				
	Getrude Mashiane				
	Mahlangu Khonzephi				
	Nkosinathi Machuka				
Ward No 20	Cllr Skhosana W.J	Yes	8	8	4
	Ward Committees:				
	monica Madihlaba				
	Lina Makaleng				
	Felicia Mokoana				
	Zodwa Mokwena				
	Nteseng Madihlaba				
	Patricia Sekgala	_			
	Shima Monaledi				
	thabo Skosana				
	Debora Maredi	-			
	Thapedi letageng				
Ward No 21	Cllr: Makeke G.M	Yes	9	9	4
Wala NO 21	Ward Committees:	103	9	9	7
	1 Mavis Theresia Mthimunye	-			
	2 David Skhosana	1			
	3 Joel Mohlahlo				
	4 Khoza Dipuo				
	5 Kate Matenchi				
	6 Lejatau Seroka				
	7 Elsie Mamonyane				
	8 Sonnyboy Sekele	1			
	9 Dorcas Makeke	1			
	10 Motlapele Nkgudi				
Ward No 22	Cllr Matsepe M.M	Yes	07	07	3
	Ward Committees:	4			
	Mathibela Mashego	4			
	Annah Radingwana	1			
	Frans Mdebele	-			
	Tebogo Tau				

Ward Name (Number)	Name of Ward Councillor and Elected Ward Committee Members	Committee Established (Yes/No)	Number of Monthly Committee Meetings Held During Year	Number of Monthly Reports Submitted to Speakers 'Office on Time	Number of Quarterly Public Ward Meetings Held During Year
	Stephina Mokwal				
	Thabo Radingwana				
	Leah Tshoma				
	Jan Mashilanwako				
	Patrick Moramaga				
	lindiwe Maleka				
Mand Na OO	Olla Makila a su Na asa	N-	0.4	0.4	
Ward No 23	Cllr:Mahlangu Nomsa Ward Committees:	No	04	04	4
	Regina Ntuli				
	Lydia Lerobane				
	Jimmy Masemola				
	Thokozile Ntuli				
	Milzon Madihlaba				
	Busisiwe Motha				
	Simon Sithole				
	Rose Mokoana				
	Sipho Mahlangu				
	Sylvia Chego				
W IN 04	OII MAM	\ \ \ \ \ \ \ \ \ \ \ \ \ \ \ \ \ \ \	40	40	4
Ward No 24	Cllr: M.M	Yes	10	10	4
	Ward Committees:				
	Mpotsing Mtshweni				
	Dringe Malema				
	Prince Maloma				
	Meshack Thobejane				
	Meshack Thobejane Dorothy Makeke				
	Meshack Thobejane Dorothy Makeke Maputana Moloko				
	Meshack Thobejane Dorothy Makeke Maputana Moloko Martha Monareng	- - - - -			
	Meshack Thobejane Dorothy Makeke Maputana Moloko Martha Monareng Thabeng Nyalungu				
	Meshack Thobejane Dorothy Makeke Maputana Moloko Martha Monareng Thabeng Nyalungu Elizabeth Mathunyane				
	Meshack Thobejane Dorothy Makeke Maputana Moloko Martha Monareng Thabeng Nyalungu				
Ward No 25	Meshack Thobejane Dorothy Makeke Maputana Moloko Martha Monareng Thabeng Nyalungu Elizabeth Mathunyane Amos Tshoma	Yes	9	9	4
Ward No 25	Meshack Thobejane Dorothy Makeke Maputana Moloko Martha Monareng Thabeng Nyalungu Elizabeth Mathunyane Amos Tshoma Cllr: Maphopha E.M	Yes	9	9	4
Ward No 25	Meshack Thobejane Dorothy Makeke Maputana Moloko Martha Monareng Thabeng Nyalungu Elizabeth Mathunyane Amos Tshoma	Yes	9	9	4
Ward No 25	Meshack Thobejane Dorothy Makeke Maputana Moloko Martha Monareng Thabeng Nyalungu Elizabeth Mathunyane Amos Tshoma Cllr: Maphopha E.M Ward Committees: Jane Lekala	Yes	9	9	4
Ward No 25	Meshack Thobejane Dorothy Makeke Maputana Moloko Martha Monareng Thabeng Nyalungu Elizabeth Mathunyane Amos Tshoma Cllr: Maphopha E.M Ward Committees:	Yes	9	9	4
Ward No 25	Meshack Thobejane Dorothy Makeke Maputana Moloko Martha Monareng Thabeng Nyalungu Elizabeth Mathunyane Amos Tshoma Cllr: Maphopha E.M Ward Committees: Jane Lekala Makgadi Malatji	Yes	9	9	4
Ward No 25	Meshack Thobejane Dorothy Makeke Maputana Moloko Martha Monareng Thabeng Nyalungu Elizabeth Mathunyane Amos Tshoma Cllr: Maphopha E.M Ward Committees: Jane Lekala Makgadi Malatji Joseph Tsima	Yes	9	9	4
Ward No 25	Meshack Thobejane Dorothy Makeke Maputana Moloko Martha Monareng Thabeng Nyalungu Elizabeth Mathunyane Amos Tshoma Cllr: Maphopha E.M Ward Committees: Jane Lekala Makgadi Malatji Joseph Tsima Julia Mohlala	Yes	9	9	4
Ward No 25	Meshack Thobejane Dorothy Makeke Maputana Moloko Martha Monareng Thabeng Nyalungu Elizabeth Mathunyane Amos Tshoma Cllr: Maphopha E.M Ward Committees: Jane Lekala Makgadi Malatji Joseph Tsima Julia Mohlala Lerato Skosane Jack Motsana Reneilwe Rampedi	Yes	9	9	4
Ward No 25	Meshack Thobejane Dorothy Makeke Maputana Moloko Martha Monareng Thabeng Nyalungu Elizabeth Mathunyane Amos Tshoma Cllr: Maphopha E.M Ward Committees: Jane Lekala Makgadi Malatji Joseph Tsima Julia Mohlala Lerato Skosane Jack Motsana Reneilwe Rampedi khomotso Ramphisa	Yes	9	9	4
Ward No 25	Meshack Thobejane Dorothy Makeke Maputana Moloko Martha Monareng Thabeng Nyalungu Elizabeth Mathunyane Amos Tshoma Cllr: Maphopha E.M Ward Committees: Jane Lekala Makgadi Malatji Joseph Tsima Julia Mohlala Lerato Skosane Jack Motsana Reneilwe Rampedi khomotso Ramphisa Francinah Mampuru	Yes	9	9	4
Ward No 25	Meshack Thobejane Dorothy Makeke Maputana Moloko Martha Monareng Thabeng Nyalungu Elizabeth Mathunyane Amos Tshoma Cllr: Maphopha E.M Ward Committees: Jane Lekala Makgadi Malatji Joseph Tsima Julia Mohlala Lerato Skosane Jack Motsana Reneilwe Rampedi khomotso Ramphisa	Yes	9	9	4

Ward Name (Number)	Name of Ward Councillor and Elected Ward Committee Members	Committee Established (Yes/No)	Number of Monthly Committee Meetings Held During Year	Number of Monthly Reports Submitted to Speakers 'Office on Time	Number of Quarterly Public Ward Meetings Held During Year
	Cllr:Motlafe M. G	Yes	8	8	4
	Ward Committees:				
	Sepedi Mohlala				
	Mmantwe Tagane	-			
	Matlakala Knowledge	-			
	Ditau Magampa(removed)				
	Deborah Mashabela				
	Dazie Msiza				
	Amos Chabedi				
	Mapule Mmuledi				
	Karabo Matshingwane				
	Mmabatsheleng Matsepe				
	Matladi Tshepho				
Ward No 27	Cllr: Mokwane M.K	Yes	07	07	3
	Ward Committees:				
	Job Matladi				
	Lebogang Choma				
	Tebatso Sihlangu				
	Mogudi Meba				
	Dudu Mokadi				
	Frans Tlaka				
	Motebu Arimbi				
	Thabo Makua				
	Caroline Mantsolo				
	Thandi makuwa				
1A/ 1A1 00	011 14 : 1 0 14	V	40	40	4
Ward No 28	Cllr:Maipushe S.M	Yes	10	10	4
	Ward Committees:	-			
	Klass Maredi				
	Modupi Fenyane Evah Matuludi	-			
	Prudence Skosana	-			
	Pratick Tladi	-			
	Rachel Mohlala				
	Amos Ntobeng				
	Sarah Pheladi	-			
	Lucas Aphane	-			
	Victor Seopela	1			
	violor Goopoid				
	Cllr: Malatji M.N	Yes	11	11	4
	Ward Committees:	. 00			
Ward No 29	Thuso Makuwa	1			
	Reginah Makuwa	1			
	Lindiwe Mahlangu	1			
	Grace Malatji	1			
	Diale Motla	1			
	Caroline Matjomane	1			
	Victor Diago	1			

Ward Name (Number)	Name of Ward Councillor and Elected Ward Committee Members	Committee Established (Yes/No)	Number of Monthly Committee Meetings Held During Year	Number of Monthly Reports Submitted to Speakers 'Office on Time	Number of Quarterly Public Ward Meetings Held During Year
	Thabang Fenyane	-			
	Gautana Matsumane	-			
	Lazarus Rakgalakane				
M N 20	Oller Karara IK O	V	_	_	4
Ward No 30	Cllr: Kgopa K.S Ward Committees:	Yes	5	5	4
	Ammina Magakwe	-			
	Sebutjwane Maduna	-			
	Seraki Motstsa	-			
	Jim Molapo				
	Bongi Maabane	-			
	Thabiso Matenji	-			
	Mahlonoko Riba				
	Patricia Mokwena				
	Sinky Kodi				
	Lina Masango				
Ward 31	Cllr : Msiza M.R				
	Ward Committee	Yes	8	8	4
	Gladys Maake				
	Kgaogelo Dikotope				
	(deceased)				
	Alfred Manasoe				
	Moses simpho	-			
	Peter Tsokela	-			
	Lombard Mamogobo	-			
	Lebogang Mpunga(Resigned)				
	Ramosohlo Kgongane	-			
	Enny Matsepe	-			
	Prince Thobejane	1			

2.4 IDP PARTICIPATION AND ALIGNMENT

IDP Participation and Alignment Criteria*	Yes/No
Does the municipality have impact, outcome, input, output indicators?	yes
Does the IDP have priorities, objectives, KPIs, development strategies?	yes
Does the IDP have multi-year targets?	yes
Are the above aligned and can they calculate into a score?	yes
Does the budget align directly to the KPIs in the strategic plan?	yes
Do the IDP KPIs align to the Section 57 Managers	yes
Do the IDP KPIs lead to functional area KPIs as per the SDBIP?	yes
Do the IDP KPIs align with the provincial KPIs on the 12 Outcomes	yes
Were the indicators communicated to the public?	yes
Were the four quarter aligned reports submitted within stipulated time frames?	yes

COMPONENT D: CORPORATE GOVERNANCE

Overview of corporate governance

EMLM has a code of conduct and policies in place that served as guidance on how to execute our functions in a responsive manner. These documents are applicable to everyone in the municipality, as they set out rules, laws, customs and culture of the municipality. All officials, together with political heads, work collectively, guided by policies to deliver efficient service delivery to communities in order to achieve the vision and goals of the municipality

2.5 RISK MANAGEMENT

Elias Motsoaledi Local municipality is critically aware of the impact of risks on service delivery. As Such, it has developed extensive risk-mitigation measures for both strategic and operational risks that have been identified. This chapter provides a high-level overview of these proactive and reactive plans.

MFMA section 62 (i) (c) requires the municipality to have and maintain an effective, efficient and transparent system of risk management. For the year under review 100% of identified risks were addressed. Both risk management strategy and implementation plan were reviewed. For the year under review no cases of fraud and corruption was received that warranted internal/external investigations. There is effective risk management committee in place which meets once in a quarter and the meeting is chaired by member of audit committee.

Top ten risks identified:

Top risk identified	
Risk	Progress to date
Insufficient capacity of emerging local enterprises	Currently conducting monthly training capacitate local SMMEs
Market Risk	Applying Section 32 of MFMA 56 of 2003 to source service provider
Environmental Pollution	Environmental Awareness conducted Waste Management Schedule and plans is adhered to Public Consultation is done on the Waste management By-Law.
Failure to Recover Data and Systems efficiently and effectively in the event of disruption	Review of the BCP in progress.
Ineffective communication (Internal and External)	Report submitted to Council on monthly basis Suggestion boxes available in municipal buildings but not utilized efficiently Turnaround time of 25 working days not adhered to due to the nature of cases

Top risk identified				
Risk	Progress to date			
Inappropriate land use practice & Hazardous	The SPLUMA By-Law implemented.			
Buildings	Land Use Audit conducted in Groblersdal			
Failure to recover Data and Systems efficiently	Benchmarking in progress			
and effectively in the				
event of disruption				
Ineffective Ward Committees	The ward committee policy is in place and is currently implemented as well as the Ward Operational and reporting templates			
Insufficient Electricity	Still waiting for Eskom to provide feasibility Quotation			
Supply (20 MVA)	,			
Roll over of Projects	Project managers allocated to the project to ensure continues monitoring			

2.5.1 RISK FINANCE

Our insurance programs cover property damage, business interruption, public, product and professional liability, and Directors'and Officers' exposures. They aim to protect the Municipality against exceptionally large or numerous claims.

We neither own nor operate anycaptive insurance: we use only high-quality and financially sound insurers, combining master policies with local insurance policies. Negotiation and coordination of these programs are carried out in the Risk department unit with the help of leading insurance brokers with integrated international networks.

In this way we secure broad and consistent cover for all Municipalities activities and locations, cost optimization, and reporting and control, while ensuring compliance with local regulatory requirements. We review our insurance strategies periodically, taking into account changes in our risk profile (such as acquisitions, claims, loss events and other activities) and insurance market trends.

2.5.2 FRAUD AND ANTI-CORRUPTION STRATEGY

Note: See Chapter 4 details of Disciplinary Action taken on cases of financial mismanagement (T 4.3.6). MSA 2000 s 83 (c) requires providers to be chosen through a process which minimizes the possibility of fraud and corruption.

During the year under review, we have built an anti-fraud Strategy to prevent, detect, deter, report and respond to fraudulent activities. This is overseen by the Municipal mangers office, Anti-Fraud Committee comprising the senior management Group General and Compliance Officer.

All managers must report any suspicion of fraud, and our whistle-blowing policy enables employees to raise suspected irregularities. In the event of fraud, managers must make appropriate changes to systems, Controls, education and procedures to prevent recurrence, and the Risk and anti-fraud committee monitors the effectiveness of such actions.

Municipality conducted a fraud risk assessment and trained some key people in anti-fraud, anti-bribery, anti-trust and ethics. In addition trained by Cogta or fraud and corruption, we also sent out awareness poster to all municipal departments.

BUSINESS CONTINUITY MANAGEMENT

Municipality cannot identify all risk that faces the institution. Therefore we have business continuity responses designed to improve resilience to unforeseen events – such as a supply chain disruption, employee repatriation, or network intrusion attempts – and minimize their impact on stakeholders and reputation. The business continuity policy and strategy was approved and rolled out to departments for awareness. It encompasses basic escalation and communication rules, guidelines for anticipation and action, and clear roles and responsibilities. Training was limited due financial constrains

2.6 PUBLIC SATISFACTION SURVEY

No public satisfaction survey was conducted during the year under review.

2.7 SUPPLY CHAIN MANAGEMENT

Municipality has SCM policy in place to minimize fraud and corruption. There are SCM committees in place that are reviewable as and when required to ensure value for money in awarding of tenders. For the year under review thirteen (13) tenders were awarded.

Table 7: Information of SCM committees

Descriptio n	Number of meetings	members of the committee	functions	
Bid specificatio n committee	5	Manager: Assets Manager Property Management Electrical Engineer Superintended: Roads SCM Practitioner(Secretariat) Manager: Fleet	Compile a proper and unbiased specification for a specific requirement Ensure proper Terms of Reference are drawn up for the service required clearly indicating the scope of the requirements, the ratio between price and functionality, evaluation criteria as well as their weights and values Ensuring availability of funds Set ranges indicating breakdown of points, percentages as provided in the relevant sliding scales for the selected specified goals	Formatted: Font: 12 pt, Font color: Auto Formatted: Font: (Default) +Body (Calibri), Font color: Auto, English (South Africa) Formatted: Font: (Default) +Body (Calibri), Font color: Auto, English (South Africa) Formatted: Font: (Default) +Body (Calibri), Font color: Auto, English (South Africa) Formatted: Font: (Default) +Body (Calibri), Font color: Auto, English (South Africa)
Bid Evaluation committee	10	Management Senior Manager: Infrastructure	Evaluate the bids in accordance with the specifications for a specific procurement Evaluate as per the set out point system and PPPFA	Formatted: Font: 12 pt, Font color: Auto

Descriptio n	Number of meetings	members of the committee	functions
		Deputy CFO Manager waste and environmental services Manager Legal Services SCM Practitioner	 Evaluate each bidders' ability to execute the contract Check in respect of the recommended bidder whether municipal rates and taxes and municipal services are not in arrears Submit to the adjudication committee a report and recommendations regarding the award of the bid or other related matter.
		SCM Practitioner(Secretariat)	
Bid Adjudicatio n committee	9	Senior Manager: Community Services Senior Manager: Executive Support Senior Manager: Corporate Services Senior Manage development planning Chief Financial Officer Manager SCM Accountant Demand and Acquisition (Secretariat)	 Ensure that all necessary bid documents have been submitted Ensure that disqualifications are justified and valid and accountable reasons / motivations were furnished for passing over bids. Ensure that scoring has been fair, consistent and correctly calculated and applied; and bidder's declarations of interests have been taken cognizance of. Make final awards or a recommendation to the Accounting Officer to make final award; or make another recommendation to the Accounting officer on how to proceed with the relevant procurement Consider and rule on all recommendations /reports regarding the amendments ,variations, extension, cancellations or transfer of contracts awarded

Formatted: Font: 12 pt, Font color: Auto

Formatted: Font: 12 pt, Font color: Auto

Formatted: Font: 12 pt, Font color: Auto

2.8 BY-LAWS

For the year under review, the municipality has developed 03 by-laws which were approved by council for public participation. No by-law gazetted during the year under review.

Table 8: Information of by-laws

By-laws introduced during year 2018/2019							
Newly developed	Revised	Public Participation Conducted Prior to Adoption of By- Laws (Yes/No)	Dates of Public Participation	By-Laws Gazetted* (Yes/No)	Date of Publication		
By-law regulating dogs and cats	Yes	No	-	No	-		
Tarriff by-law	Yes	No	-	No	-		
Propertes rates by- law	Yes	No	-	No	-		

2.9 WEBSITE

A municipal website is an integral part of a municipality's communication infrastructure and strategy. If managed effectively, it allows easy access to relevant municipal information, it serves as a tool for community participation, improves stakeholder involvement and facilitates stakeholder monitoring and evaluation of municipal performance. The municipal website is www.eliasmotsoaledi.gov.za Municipality's website is available and functional to assist members of the community and fellow South Africans to easly access municipal information.

Table 9: Municipal website information

Municipal Website: Content and Currency of Material							
Documents published on the Municipality's Website	Yes /	Publishing					
	No	Date					
Current annual and adjustments budgets and all budget-related documents	Yes	-					
All current budget-related policies	Yes	-					
The annual report 2017/2018 published	Yes	-					
All current performance agreements required in terms of section 57(1)(b) of	Yes	-					
the Municipal Systems Act and resulting scorecards							
All service delivery agreements 2017/2018	no	n/a					
All long-term borrowing contracts 2017/2018	n/a	n/a					
All supply chain management contracts above a prescribed value	no	n/a					
An information statement containing a list of assets over a prescribed value	n/a	n/a					
that have been disposed of in terms of section 14 (2) or (4) during 2018/2019							
Contracts agreed in 2017/2018 to which subsection (1) of section 33 apply,	n/a	n/a					
subject to subsection (3) of that section							

Public-private partnership agreements referred to in section 120 made in 2017/2018	n/a	n/a
All quarterly reports tabled in the council in terms of section 52 (d) during 2017/2018	Yes	-

2.10. AUDIT COMMITTEE

The Audit Committee of the Municipality was established in terms of Section 166 of the Municipal Finance Management Act, Act 56 of 2003. The Audit Committee comprised of Five (05) members appointed for the period of three (03) years with effect from January 2016 to December 2018. The term for audit committee members ended in December 2018 and was extended by two years from January 2019 to January 2021. The extension was for only four members as one member (Mr M.G Mathabathe) has already served in audit committee for 06 years therefore it could not be extended further. The vacant post was therefore advertised and suitable candidate was appointed during June month and will resume duty in the next financial year. Audit Committee reported to council on their activities and recommendations as required by the Audit Committee Charter and section 166 of the MFMA. For the year under review, Four (4) ordinary and Six (06) special audit committee meetings were held.

Table 10: Audit Committee members

Surname and initials	Gender
Ramutsheli M.P (Chairperson)	Female
Mathabathe M.G	Male
Thipe M.M	Male
Chuene V.K	Male
Mojapelo M.O	Male

Table 11: Attendance of meetings

N	AUDIT COMMITTEE	ORE	INARY	MEE	TINGS		SPE	CIAL	MEET	INGS			
0		1	2	3	4	Tot al	1	2	3	4	5	6	Total
1	Mrs Ramutsheli M.P (Chairperson)	~	~	~	~	4	~	~	~	~	~	~	6
2	Mr Mathabathe M.G	~	~	×	×	2	~	~	~	~	×	×	4
3	Adv. Thipe M.M	~	~	~	~	4	×	X	X	X	~	~	2
4	Mr. Chuene V.K	~	~	~	~	4	~	~	~	×	~	~	5
5	Mr. Mojapelo M.O	~	~	~	X	3	~	~	~	~	~	~	6

Legend:

- ✓ Attended
- × Not attended

CHAPTER 3

SERVICE DELIVERY PERFORMANCE

COMPONENT A: BASIC SERVICES

2.11ELECTRICITY

Municipality is licensed to provide electricity in 2 wards, which are ward 13 and ward 30 (Groblersdal and Roossenekal areas), and the other 29 wards are Eskom licensed areas. We have managed to increase our revenue base by acquiring the Electricity distribution license of the following areas: Game Farm, Twin City Mall, Masakaneng and Mapoch Grond. The municipality is planning to upgrade the current Groblersdal substation from 20MVA to 40MVA as it will reach its full capacity and will have a negative economic growth of the municipality.

Municipality has a backlog of 4% (3099) households without electricity. A total number of 55698 Households (96%) has access to Electricity (serviced both Eskom and EMLM). The municipality received an allocation of R 10 009 million for INEP in 2018/2019 financial year. Makaepea, Tambo and Masakaneng villages were electrified using the allocated funds from INEP. The progress for electrification projects was at 98% at the end of the financial year; all villages are energised except for Tambo. Municipality rely on Eskom to supply all other areas within EMLM whereby mostly the challenge is capacity on the network as certain areas could not be electrified until Eskom upgrade the networks.

The municipality has appointed a service provider for the Development development of Public lighting master plan. The master plan has been developed and approved by Council.

The status of the two licensed areas can be summarized by the following analysis

Strengths	Weakness
 We have 11Kv 1 x 20MVA ring feed for Groblersdal and 11Kv 5MVA overhead for Roossenekal Stable underground cable network Qualified human resource Up to date Eskom Account for both Areas Ability to complete the Electrification projects Fleet to service the two areas is available Provision of high-mast lights to various wards 	Inability to carry out major maintenance due to budget constraints Deteriorating Network from lack of maintenance Lack of Bulk statistical metering system Inability to realise full collection from Consumers at Roossenekal Lack of revenue enhancement strategy.
Opportunities	Threats
 Revenue base can be increased. We can establish system of improving revenue collection through the use of prepayment Groblersdal Capacity can be upgraded to 11Kv 2 x 20 MVA 	The loss of the one 20 MVA transformer will pose a problem to Municipal Customers. Inability of paying Eskom account and Maintaining the high mast lights in various wards due to none payment customers Skill retention strategy

Table 1: Employees in electricity unit information

Employees: Electricity Services							
	2017/18	2018/19					
Job Level task grades	Employees	Posts	Employees	Vacancies (fulltime equivalents)	Vacancies (as a % of total posts)		
	No.	No.	No.	No.	%		
0 – 3	0				0%		
4 – 6	03	06	03	03	33%		
7 – 9	01	02	01	01	0%		
10 – 12	04	05	04	01	20%		
13 – 15	0	01	0	01	100%		
16 – 18	01	01	01	0 0	0%		
Total	09	15	09	06	20%		

Table 2: Capital expenditure on Electricity services

Capital expenditure on Electricity services

Capital Expenditure Year 201	8/2019 : Electricity	Services			R' 000
Capital Project	2018/19				
	Original budget	Budget Adjustment	Actual Expenditure	Variance	Total Budget
Total All	R 8 693 565	R8 693 565	R8 684 019		
Electrification of Masakaneng	R2 912 000	R2 912 000	R2 908 329		
Electrification of Makaepea	R2 869 565	R2 869 565	R2 869 565		
Electrification of Tambo	R2 912 000	R2 912 000	R2 906 125		

2.12 WASTE MANAGEMENT

Elias Motsoaledi Local Municipality renders an effective refuse removal service to households and Businesses in the following areas: Motetema, Hlogotlou, Groblersdal, Roossenekal (Town & RDP). During the year under review the municipality was unable to render refuse removal services to Elanddoorn, O R Tambo Township and Walter Sisulu RDP. Refuse removal service has been outsourced to Selema Plant Hire/ Mashumi Construction Supply and Projects. Municipality provides street cleaning and litter picking services in Groblersdal town only, cleaning of illegal dumps is being done as when as it is required throughout the municipality. The project has created 30 Job opportunities.

2.12.1 Landfill sites:

Municipality has two (2) licensed Landfill sites, namely Groblersdal, Roosenekal and one (1) transfer station at Hlogotlou. The municipality has outsourced the management of landfill sites to Selema Plant Hire. The project has generated 08 job opportunities for the local communities inclusive of all available skills.

Table 3: Waste streams:

Waste streams	Total volumes in tons
Domestic waste	1096,42
Business Waste	3857,63
Builders Waste	2154,46

2.12.2 Recycling:

Table 4: Recycling firms operate within the municipality:

Name	Location	Material recycled
Silver ink Environmental solution	Groblersdal	Card box and Plastic
Poverty combaters	Moutse	Card box and Plastic
Pieterse Scrap Metals	Groblersdal	Steel
JH Metals	Groblersdal	Steel

2.12.3 Awareness campaigns

The Municipality has conducted Environmental Awareness and cleaning campaigns in the following areas:

Masakaneng VillageGroblersdal Landfillsite

Groblersdals: EMLM Chamber

Sindile Primary School

Table 5: Distribution of skips (Rented skip bins on monthly basis)

Area	Number of containers	Ward	Frequency of collection
Groblersdal Taxi rank	3	13	As and when is required
Groblersdal bus terminal	1	13	As and when is required
Marble hall road next to standard bank	1	13	As and when is required
Voortrekker street	2	13	As and when is required
Open space behind quality meat	1	13	As and when is required
Complex next to Nandos	1	13	As and when is required
Home affairs	1	13	As and when is required
Parking opposite Groblersdal library	1	13	As and when is required
EMLM main Office	1	13	As and when is required
Mogaung	1	22	As and when is required
Luckau	1	24	As and when is required
Medupi crèche	1	25	As and when is required
U save Tafelkop	1	26	As and when is required
Tafelkop (Stadium)	1	27	As and when is required
Tafelkop: Boikano disability center	1	28	As and when is required
Tafelkop – Motetema road	1	R579	As and when is required

Table 6: Skip bins places at strategically points to address illegal dumping

Area	Number of	Ward	Frequency of collection
	containers		
Groblersdal Taxi rank	3	13	As and when is required
Groblersdal bus terminal	1	13	As and when is required
Marble hall road next to standard bank	1	13	As and when is required
Voortrekker street	2	13	As and when is required
Open space behind quality meat	1	13	As and when is required
Complex next to Nandos	1	13	As and when is required
Home affairs	1	13	As and when is required
Parking opposite Groblersdal library	1	13	As and when is required
EMLM main Office	1	13	As and when is required
Mogaung	1	22	As and when is required
Luckau	1	24	As and when is required
Medupi crèche	1	25	As and when is required
U save Tafelkop	1	26	As and when is required
Tafelkop (Stadium)	1	27	As and when is required
Tafelkop: Boikano disability center	1	28	As and when is required
Tafelkop – Motetema road	1	R579	As and when is required

Table 7: Level of service for refuse removal for households

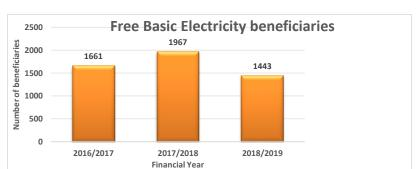
Service Area/Suburb	Collection Day	2016/2017	2017/2018	2018/2019
Roossenekal	Monday & Thursday	578	578	578
Groblersdal A and B	Tuesday - A Thursday - B	1300	1300	1300
Hlogotlou A, B and RDP	Wednesday - A Friday - B and RDP	3220	3220	3220
Motetema	Tuesday	1142	1142	1142
TOTAL		6240	6240	6240

Table 8: Employees for Solid Waste Management Services

lab Laural		2018/2019					
Job Level	Employees	Posts	Employees	Vacancies (fulltime	Vacancies (as a %		
task grades	No.	No.	No.	equivalents) No.	of total posts) %		
4 – 6	11	58	11	47	81%		
7 – 9	07	10	07	03	30%		
10 – 12	01	03	01	02	67%		
13 – 15	01	01	01	0	0%		
19 – 20	01	01	01	0	0%		
Total	22	73	22	51	71%		

2.12.4 FREE BASIC SERVICES AND INDIGENT SUPPORT

EMLM has an indigent policy in place which outlines criteria for registering indigents. Free basic electricity is the only benefit that municipality provides to indigents households. The number of indigent registered in the financial year under review is 6941 and only 1443 were configured by Eskom to receive free basic electricity which is an increase from 2017/2018 financial year. Municipality provides free basic electricity to both Eskom- and municipalicensed areas. Municipality budgeted R1, 260 million for free basic electricity and the actual expenditure thereof amounted to R663 000.00 by the end of the financial year.



Graph 2: Free Basic Electricity beneficiaries

Table 9: Financial Performance 2017/18: Cost to Municipality of Free Basic Services Delivered.

Financial Performance 2018/2019: Cost to Municipality of Free Basic Services Delivered R'000						
Services Delivered 2015/16 2016/17 2018/2019						
	Actuals	Actuals	Original	Adjustment	Actuals	Variance
			Budget	budget		to Budget
Electricity	R195	R195	R2,000	R1,260	R663	R596
Mayor and Council: Mayor	R0	R 0	R213	R213	R177	R34
Waste Management (Solid Waste)	R0	R 0	R0	R0	R0	R0
Total	R1 000	R195	R2,213	R1,473	R840	R630

COMPONENT B: ROAD TRANSPORT

2.13 TRANSPORT OVERVIEW

EMLM has one mode of transport: which is road transport. Communities depend on buses, taxis and their own cars for transportation. There are two bus companies within the municipality, namely Great North Transport and PUTCO. Great North Buses provide services locally in all 31 wards and PUTCO Buses provide services from Groblersdal and Moutse area to City of Tshwane on daily basis. PUTCO service in Groblersdal is available only in the morning and afternoon as compared to Moutse area where the service to City of Tshwane is available the whole day. Most community members rely on buses as the cheapest mode of transport and few utilises taxis and their own cars as mode of transport. Buses are available in all 31 wards to commute people to their destination. Most community members rely on bus services because of their accessibility to remote areas as compared to taxis that use main roads only. The municipality has appointed a service provider for the development of roads and

storm water master plan, the objectives is to get the maintenance plan, conditional assessment of the roads and priority list in terms of maintaining and upgrading the municipal roads.

2.13.1 PERFORMANCE ON ROADS

The municipality has a backlog of 1299.44km of gravel roads and 7.71km of roads were constructed during the year under review. The total capital budget of municipality was R77 301 754 that was adjusted upwards to R110 949 069 during the special adjustment budget and the actual expenditure was R108 124 941. The municipality has gravel road programme in place. Roads and Storm water are key Municipal functions. Most roads within the Municipality are in a state of decay, with provincial roads in dire need for resealing and surfacing. Gravel roads are also a challenge as most are inaccessible due to lack of storm water controls. The municipality extended the maintenance teams to accelerate its services to every ward through satellite offices. The long term strategy of the Municipality is to surface roads within the municipal area even though the Municipality relies on Grants for roads projects. To improve accessibility to villages, 70km has been regravelled and 536.5km bladed.

Table 10: Gravelled and asphalted roads

Gravel Road Infrastructure							
				Kilometres			
	Total gravel roads	New gravel roads constructed	Gravel roads upgraded to asphalt / surfaced roads	Gravel roads graded /maintained			
2016/17	1311.95km	0km	6.3km	573km (Bladed)			
2017/18	1305.65km	0km	6.21km	641km (Bladed)			
2018/19	1299.44km	0km	7.71km	536.5km (Bladed) 70km (regravelled)			

Table 11: Asphalted Road Infrastructure

Asphalted Road Infrastructure Kilometres						
	Total roads (backlog)	New asphalt / surfaced roads	Existing asphalt roads resurfaced	Asphalt roads maintained		
2016/17	1311.95km	6.3km	0km	0km		
2017/18	1305.65km	6.21km	4.5km	4.6km		
2018/19	1290.34	7.71km	12.6km	0km		

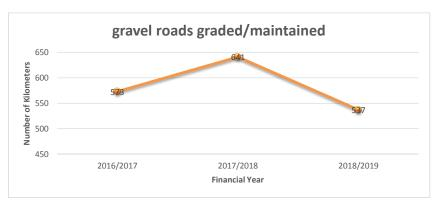
Graph 3: New asphalt road constructed



Graph 4: Total Gravel roads



Graph 5: Gravel roads graded/ maintained



Graph 6: Existing asphalt roads re-surfaced



Graph 7: Asphalt roads maintained



Graph 8: Development of municipal roads



Table 12: Roads and stormwater services employees

	2016/17	2018/2019					
Job Level task grade	Employees	posts Employees Vacancies (fulltime Vacancies equivalents) % of total					
	No.	No.	No.	No.	%		
4 – 6	68	84	64	20	23%		
7 – 9	01	06	06	0	0%		
10 - 12	0	02	01	01	50%		
13 - 15	02	02	01	01	50%		
Total	71	94	72	22	23%		

Table 13: Development of municipal roads

Development of municipal roads as required	new surfaced roads developed	km of municipal roads developed
2016/2017	11.6 km	150.75km
2017/2018	6.3km	157.05km
2018/2019	7.71km	164.76km

Table 14: Capital Expenditure for road services

	2018/19						
Capital Projects	Budget	Adjustme nt Budget	Actual Expenditure	Variance from original budget	Source of funding		
Kgaphamadi construction of bus route,			R19,925,817.				
bridge and storm water control	R19,942,000.00	0.00	73		MIG		
Construction of Laersdrift bus road	R16,515,084.13	0.00	R15,477,342.		MIG		
Mpheleng construction of bus route and			R9,747,691.9				
strom water control	R9,750,000.00	0.00	8		MIG		
Kgoshi Mathebe, Matsepe and Makgopheng construction of ring road			R8,993,725.2 1				
and storm water control	R9,000,000.00	0.00			MIG		
Naganeng bus road and storm water control	R6,624,915.87	0.00	R6,624,915,. 87		MIG		
Groblersdal Roads and Streets	R4,420,005.45	0.00	R4,420,005.4 5		Revenue		
Rehabibilation of Ramogwerane to			R1,722,424.0				
Nkadimeng road	R1,725,000.00	0.00	0		Revenue		
Construction of Nyakoroane road	R1,500,002.00	0.00	R1,493,735.0 0		Revenue		

2.13.2 MUNICIPAL INFRASTRUCTURE GRANT EXPENDITURE

Table 15: Municipal infrastructure grant expenditure

	Budget	Adjustme nt Budget	Actual	Variance		Major	
Details				Original Budget	Adjustment Budget	donor (continue	by if
Infrastructure - Road transport						,	
Roads, Pavements & Bridges	R53,832,0 00.00	R8,000,00 0.00	R61,832,000 .00				
Storm water	R0	R0	R0	R0	R0		
Infrastructure - Electricity							
Generation	R0	R0	R0	R0	R0		

	Budget	Adjustme	Actual	Variance	Variance		
Details	nt Budget			Original Budget	Adjustment Budget	conditions applied donor (continue below necessary)	by if
Street Lighting	R0	R0	R0	R0	R0		
Infrastructure - Other							
Transportation	R0	R0	R0	R0	R0		
Gas	R0	R0	R0	R0	R0		
Other Specify:							
Sports - Outdoor	R0	R8,079	R8,079	(R8,079)	R0		
Street Parking	R0	R0	R0	R0	R0		
Waste Management	R0	R0	R0	R0	R0		
Total							

COMPONENT C: PLANNING AND DEVELOPMENT

2.14 Departmental Overview

The core functions of Development Planning department are as follows;

- · Sptatila Planning and Land Use Management,
- Upholding building regulations to promote uniform standards in terms of building of structures as per the
 provision of National Building Regulations and Building Standards Act (103:1977).
- Property Management
- Promoting Local Economic Development
- Land Use Applications

The total number of land use and land development applications received and processed within a period of 90 days are thirteen (13). Those applications as tabulated below were for various uses such as rezoning, subdivisions, consolidations, removal of restrictive conditions, township establishments, consent uses, and way-leave services. Respectively were processed by the relevant authority in terms of categorization enshrined in Spatial Planning and Land Use Management Act (SPLUMA), Act no 16 of 2013 read together with EMLM SPLUMA Bylaw, 2016.

Table 16: The processed Land Use Applications

RESPONSIBLE AUTHORITY	DESCRIPTION OF APPLICATION
Authorised Official	Proposed removal restrictive conditions on the title deed in terms of section 63 of the EMLM Spatial planning and land use management by-law, 2016. Portion 1 of Erf 254 Groblersdal Ext 2
Authorised Official	Proposed Consent use in terms of section 74 of the EMLM Spatial planning and land use management by-law, 2016. Portion 1 of Erf 254 Groblersdal Ext 2.
Authorised Official	Proposed special consent in terms of section 74 of the EMLM spatial planning and land use management by-law, 2016. Portion 5 of the farm Hartebeestfontein 20 JS.
Authorised Official	Proposed exemption in terms of section 69(1) (d) (i) of EMLM SPLUMA by-law, 2016. Walkraal 35 JS, Zondagsfontein 32 JS, Valschfontein 33js, Kuilsriver 31JS and Loskop Noord 12 JS.
Authorised Official	Proposed wayleave. Moratiwa Crossing
Tribunal	Proposed rezoning in terms of section 62 and subdivision in terms of section 65 of the EMLM spatial planning and land use management by-law, 2016. Portion 0 of Vlaklaagte 154JS.
Tribunal	Proposed consolidation in terms of section 71 and subsequent subdivision in terms of 65 and simultaneous rezoning in terms of section 62 of the EMLM spatial planning and land use management by-law,2016. Remainder of portion 4 and portion 9 of farm Luckau 127 JS.
Authorised Official	Proposed exemption in terms of section 69(1) (G) of the EMLM spatial planning and land use management by-law, 2016. Portion 10 of farm Rooikraal 188 JS.
Tribunal	Proposed rezoning in terms of section 62(1) of the EMLM spatial planning and land use management by-law, 2016.Erf 677 Motetema-A.
Authorised Official	Proposed wayleave. Loskop rugby club
Authorised Official	Proposed consent in terms of section 74 of the EMLM spatial planning and land use management n by-law, 2016. Portion 26 of the farm Dewagendrift 79 JS.
Authorised Official	Proposed exemption in terms of section 69(e) of the EMLM spatial planning and land use management by-law, 2016. Remainder of portion 370 of the Loskop Suid 53js
Authorised Official	Proposed special consent to operate guest house. Erf 64 Groblersdal

Since the development, planning department is the custodian of land use and land development management, the implementation of Spatial Planning and Land Use Management (SPLUMA), Act no 16 of 2013 is at the core of the departmental functions. In supporting the traditional authorities on proper planning for human settlements, the municipality has undertaken the process of demarcating sites for the Bakwena Ba Matsepe (at Tafelkop Makaepea) and Ndebele Tribal (Mogaung village) Traditional authority respectively. These undertakings seek to create and foster a sustainable and uniform use of land.

Presumably, the above arrangement will result in cheaper installation of engineering serves (i.e. water, sewer, electricity, storm water and internal roads) and solid waste.

2.14.1 Building Control

Building Control is a statutory function assigned to local authorities in terms of the Constitution. The National Building Regulations and Building Standards Act (Act 103 of 1977) also assigns duties to local authorities, the most important of which are the approval of building plans applications, enforcement of the regulations and the issuing of certificates of occupancy.

The National Building Regulations and Building Standards Act No. 103 of 1977 makes provision for the promotion of uniformity in the law relating to the erection of buildings in the areas of local authorities; for prescribing building standards, and for matters connected therewith.

The building control give effects to the provisions of the act by fulfilling its functions by controlling and regulating the following building activities:

- Erection of new buildings
- Alterations/extensions/conversions of existing buildings
- Demolition of existing/structures

In addition, the other services by building control division include the following:

- · Building plan approval
- Minor works permit approval(for work such as swimming polls, small' wendy' houses etc)
- Temporary structure permits
- Demolishing permits
- · Building inspection during the construction period
- Issuing of occupancy certificates
- General enforcement of building regulations
- · Investigations and resolving building complaints, contraventions and illegal building work
- Maintaining statistics on building construction activity.

2.14.2 Building plans applications

The total number of building plans applications of more than five hundred (500) and less than square metre received and processed. Those applications were in the form of dwellings, commercial, industrials, churches, and also alterations and additions of buildings.

Number of dwellings applications	3	
63	37	9

2.14.3 Site Development plans applications

The total number of site development plans received and processed were sixteen (16)

2.14.4 Revenue collected

The total revenue collected as a result of the above mentioned services provided is three hundred and sixty five thousand six hundred and six rand forty eight cent (R 365 606.48).

2.14.5. Occupation certificates issued

The total number of occupation certificates issued for commercial and dwelling buildings is twenty (20).

2.14.6. Building Inspections

More than six hundred (600) construction sites were visited to ensure compliance and enforcement of building regulations. In addition, thirty three (33) non-compliances were issued and thirty (30) of them resolved by complying as the law required.

2.15. Challenges and Opportunities

This entails problems that currently experienced by the local authority and have a bearing in land development matters in general. In addition, opportunities to that effect are also tabled in order to privilege the community with possible opportunities the municipality is likely to harness.

Challenges

- Land invasion, unlawful demarcation of sites and selling of stands on municipal and state owned land
- · Mushrooming of informal settlements,
- Poorly managed stated owned properties i.e. houses that are owned by the Department of Public Works in Groblersdal.

Opportunities

- Agriculture potential
- Groblersdal a provincial growth point, it is also host to strategic roads, i.e. the R25, N11 that provide
 accessibility to major urban centres
- Availability of municipal land for development.

2.16. Local Economic Development

Elias Motsoaledi Local Municipality supports participative strategies for local economic development in its area of jurisdiction, with the aim of promoting economic growth geared to local conditions and resources, creating income and employment opportunities for all segments of the population and enhancing good governance at local level

The municipality is operating in a market economy wherein the engines of economic development are primarily in the hands of private businesses that create wealth and jobs however the private sector cannot succeed without favorable business conditions in which to thrive and grow. The municipality is currently working hand in gloves with other public sector institutions in helping to establish and maintain those favorable business conditions so that firms that operates within the jurisdiction of the municipality can compete successfully and fairly with firms from other regions.

Given the above conditions and the roles that the municipality has played in pursuit of local economic development in 2018/19 financial year are amongst others; that the municipality in collaboration with Department of Public Works has managed to create 1760 work opportunities through EPWP and CWP programmes. In addition, the Gold Rush Gaming Group has created 43 permanent employment opportunities by opening a new branch at Groblersdal Regional Mall.

In striving to capacitate the SMMEs and cooperatives the municipality in collaboration with SEDA (Small Enterprise Development Agency) has ensured that 33 enterprises received their working equipment through IMEDP (Informal and Micro- Enterprise Development Programme), the equipment are for catering, saloon, dress making, car wash, cleaning, electrical and etc. It is expected that this start-up equipments will assist these enterprises to grow and make a meaningful impact on our economy.

In striving to capacitate local business entities, the municipality has embarked on a year long training for 30 SMMEs and Cooperatives, which focused on:

- Practical Costing & Pricing
- Basic Accounting Practices
- Managing Finances
- Basic Financial Statement
- Customer Care
- Income Tax
- Tenderina
- Project Management
- Business Plan

In response to both the social and economic problems affecting local communities, economic growth and enterprise development are considered one of the catalytic efforts to effectively address the reduction of the challenges experienced by local people. It was based on the above statement that a recommendation was concluded to host an event promoting locally owned businesses to strengthen their participation in the mainstream economy.

The intention was to promote the township and rural economy and also to encourage active participation of the private sector. The event was held on the 12th of April 2019 at Moutse Central Circuit, during the event the then MEC Seaparo Sekoati donated operational equipment and materials to 11 (eleven) of the identified small business owners from Moutse community as a support mechanism to sustain their businesses. These enterprises were supported through LEDA Enterprise Development and Finance Division complemented by the support from other local developmental institutions such as Department of Agriculture and LED unit from the Municipality.

To develop capable institutions which will drive economic development, there is need for provision and maintenance of critical infrastructure. SANRAL is bringing huge investments in the form of road construction, improvement and maintenance. Currently four (4) national roads which cut across the municipality were identified for upgrading and maintenance, namely the N11, R573, R555 and R579. It is expected that these investments will create more opportunities for unemployed and SMMEs. Two Project Liaison Committees were established to facilitate works execution, sub-contracting and employment facilitation. They will also serve to ensure communication and transparency in the execution of works and to ensure inclusivity in the allocation of projects to benefit black business and local communities.

The youth were also prioritised, the municipality has facilitated the establishment of NYDA offices at Commando offices to nurture the business acumen of young people of Elias Motsoaledi Local Municipality and also expose them to funding and business or investment opportunities available within the country. We are in processing of witnessing the fruits of this office as young people are currently frequenting for various assistance.

The municipality has comparative advantage in terms of agricultural production, the major crops produced in our area includes citrus, table grapes and vegetables however, the majority of land reform farms are currently not operational due to myriad of challenges which amongst others includes lack of finance, production inputs, access to market, lack of skill and group dynamics. During the upcoming financial period 2019/20 the municipality together with relevant stakeholders will focus largely on unlocking these challenges such that the farms which were previously productive will resume with their production. This will help in terms of reducing persistent poverty amongst our communities since more jobs will be created during the production processes.

Table 18: Jobs created through CWP

Job creation through CWP*				
Year	No. of Wards	Participants		
2016/2017	29	768		
2017/2018	30	1264		
2018/2019	31	1181		
*- Community Works Progr	amme	•		

Table 19: Jobs created through EPWP

Job creation through EPWP* Projects					
EPWP Projects	Jobs created through EPWP Projects				
No	No				
9	99				
3	373				
4	661				
	EPWP Projects No				

Table 20: Employees for Local Economic Development

Job Level	al Economic Development 2018/2019						
	Posts	Employees	Vacancies (fulltime equivalents)	Vacancies (as a % of total posts)			
	No.	No.	No.	%			
4 – 6	1	0	1	100%			
7 – 9	1	1	0	0%			
10 – 12	2	1	1	50%			
13 – 15	1	1	0	0%			
19 – 20	0	0	0	0%			
Total	5	3	2	40%			

Table 17: Employees for Planning Services

	2017/18			
Job Level	Posts	Employees	Vacancies - fulltime equivalents	Vacancies
	(No)	(No)	(No)	(% of total posts)
7 – 9	2	1	1	50%
10 – 12	2	1	1	50%
13 – 15	2	1	1	50%
16 – 18	1	1	0	0%
Total	7	4	3	43%

COMPONENT D: COMMUNITY AND SOCIAL SERVICES

2.17. Overview

2.17.5. LIBRARIES

Municipality operates library services in Groblersdal, Roosenekal and Sephaku village to improve the culture of learning.

Table 21: Employees for libraries

	Employees: Libraries						
		2018/2019					
Job Level	Employees	Posts	Employees	Vacancies (fulltime	Vacancies (as a % of total		
task grades				equivalents)	posts)		
	No.	No.	No.	No.	%		
4 - 6	0	0	0	0	0		
7 - 9	0	03	0	0 3	0%		
10 - 12	03	03	03	03	100%		
16 - 18	0	0	0	0	0		
Total	03	06	03	0 3	100%		

2.17.6. CEMETERIES

The municipality has a total number of 84 cemeteries and only 04 are well maintained which are: Groblersdal, Roosenekaal, Motetema and Hlogotlou. Cemeteries in rural areas are without fencing and ablution facilities. The municipality is responsible for cleaning and cutting grass in cemeteries as and when the service is required. There is a grave digging service in Groblersdal cemeteries only and in other wards, graves are dug by community members.

2.17.7. SAFETY AND SECURITY

2.17.7.1. Traffic

The Municipality provides public safety services through effective and informed Law-enforcement of the National Road Traffic Act, National Land Transport Act, National Land Transport Transition Act and the Municipal By-Laws. Other services provided also include but are not limited to escorts and point duties that promote the free flow of traffic at accidents and events or marches. The Traffic Division also aims at having a well-informed and educated public by working together with the Limpopo Department of Transport (Road Safety division) in their Educational and Road Safety programs. The purpose of safety and security unit is to ensure that vehicle and pedestrian traffic are controlled effectively (24) twenty-four hours a day (365) three hundred and sixty-five days a year.

The vast increase in vehicle population and limited resources resulted in the Municipality embarking on a project to outsource speed and red light law enforcement cameras by effectively executing speed law enforcement at 20 identified hot spots in the area of jurisdiction of Elias Motsoaledi Local Municipality.

Municipality works jointly with Limpopo Provincial Department of Transport and the SAPS to reduce accidents during the festive seasons that include the Easter - and Christmas holidays.

Table 23: Law Enforcement statistics

Description	2017/ 2018	VALUE	2018/ 2019	VALUE
Total Section 56 issued	3 974	R 4 541 750.00	3 985	R 4 877 550.00
Total Section 341 issued	117	R 88 000.00	131	R 109 500.00
Total Camera fines	100 854	R 77 911 050.00	57 155	R 43 658 700.00
printed				
Total Section 56 paid	789	R 648 030.00	650	R 305 460.00
Total Section 341 paid	12	R 8 800.00	10	R 4 250.00
Total Camera fines paid	11 623	R 6 684 828.00	9 128	R 5 131 285.00
Total Section 56	1 441	R 1 315 750.00	1 612	R 2 12 950.00
withdrawn				
Total Section 341	6	R 6 750.00	0	0
withdrawn				
Total Camera fines	13 841	R 10 947 800.00	457	R 355 500.00
closed				
Warrants	1 423	R 1 823 250.00	1 067	R 1 446 600.00
Total Section 56	1 744	R 2 229 500.00	1 671	R 2 108 050.00
outstanding				
Total Camera fines	75 390	R 60 278 422.00	60 324	R 46 870 750.00
outstanding				
Total Section 341	107	R 78 750.00	121	R 100 750.00
outstanding				

2.17.7.2. Licensing

Elias Motsoaledi Local Municipality is a registered Registration Authority with a Grade A Driving License Testing Facility and a non-functioning Grade A Vehicle Testing Facility. The Licensing Division is a core revenue generating part of the municipality with a well-developed organizational structure to ensure uninterrupted, effective and efficient service to the public. The municipality uses electronic Learners License. The electronic learners' license is the corrective measure implemented to curb corruption in the DLTC. The system is user-friendly and 100% fair and has been found to eliminate fraud and corruption in the Learners License tests.

The table below provides the Learner and Driving License statistics for the past three financial years:

Table 24: Learners licence information

Description	2017/2018	2018/2019
number of learners application received	1330	902
number of learners licence passed	806	510
number of learners licence failed	473	349

Table 25: Driver's license information

Description	2017/2018	2018/2019
number of drivers licence application received	1482	1813
number of drivers licence passed	1228	1581
number of drivers licence failed	127	138

COMPONENT I: CORPORATE POLICY OFFICES AND OTHER SERVICES

2.18. EXECUTIVE AND COUNCIL

Executive committee is the principal committee of the council which receives reports from the other committees of the council and which must forward these reports together with its recommendations to the council when it cannot dispose of the matter in terms of its delegated powers. The executive committee must identify the needs of the municipality, review and evaluate those needs in order of priority. The committee recommends to municipal council strategies, programmes and services to address priority needs through the integrated development plan and estimates of revenue and expenditure, taking into account any applicable national and provincial development plans.

The municipality comprises of three service delivery priorities which is the roads, waste management and electricity. The municipality is having 1352 kilometer of roads. Due to the vastness and rural nature of the municipality, priority is given to roads functions to ensure that internal roads are maintained for accessibility to community members for them to access municipal services. 7.71km of roads were completely surphased through MIG grant and internal funding in the year under review.

2.19. HUMAN RESOURCE SERVICES

Human resource comprises of occupational health services, labour relations, administration, payroll and ICT units. It is responsible for the recruitment processes, leave administration, disciplinary procedures, skills development, pay roll, ICT and labour relation issues.

2.20. INFORMATION TECHNOLOGY

EMLM has ICT unit in place with the total number of 07 officials and most of the services are outsourced. ICT unit is responsible for running daily, weekly, monthly data and backups. It ensures that municipal website is always functional and provides user support. There is a helpdesk where all ICT related queries are forwarded through emails and Technicians will respond to those queries in sufficient time. ICT unit ensures that network is always available to all municipal applications such as Munsoft, emails, internet, payroll system and leave system for efficient and effective service delivery.

Table 26: Employees for ICT unit

	es: ICT Services (ho		the listed task grades a	nd vacancies)
Job Level			2018/2019	
	Posts	Employees	Vacancies (fulltime equivalents)	Vacancies (as a % of total posts)
	No.	No.	No.	%
4 - 6	1	1	0	0%
7 - 9	0	0	0	0
10 - 12	5	4	1	20%
13 - 15	1	1	0	0%
19 - 20	0	0	0	0
Total	7	6	1	14%

Table 27: Capital expenditure for ICT unit

Capital Expenditure 2018/2019: ICT Services												
Capital Projects 2018/2019												
	Budget	Adjustment Budget	Actual Expenditure	Variance from original budget	Total Project Value							
Total All												
Computer Equipment	300 000	800 000	700 232.90	99 767.10	700 232.90							

COMPONENT J: PERFORMANCE REPORT (INSTITUTIONAL SCORECARD)

KPA 1: SPATIAL DEVELOPMENT ANALYSIS AND RATIONALE

STRATEGIC OBJECTIVES : To promote integrated human settlements

Programme	Key performance indicator	Budget Source	Adjuste d budget	Expen diture	Audited Baseline 2017/18	Annual target	progress to date	challenges /variences	remedial action	Evidence	Achieved / Not achieved	Responsibi lity
Spatial planning	% site demarcation at Ga-Matsepe	1000	900 EGE		New	100% site demarcatio n application	15% appointment letter and inception report	Delays due to requirements to comply with supra legislations as well as consultation with the host traditional authority	Council granted approval of extension of period in terms of se 116 of MFMA	Appointme nt letter and inception report	Not achieved	Development planning
Spatial planning	% site demarcation at Inkosi Mahlangu	000	869 565	0	New	100% site demarcatio n application	15% appointment letter and inception report	Delays due to requirements to comply with supra legislations as well as consultation with the host traditional authority	Council granted approval of extension of period in terms of se 116 of MFMA	Appointme nt letter and inception report	Not achieved	Development planning
Spatial planning	Subdivision of Erve Roosenekaal	Opex	Opex	opex	New	100% approved subdivision application	15% appointment letter and inception report	Delays due to requirements to comply with supra legislations as well as consultation with the host	Council granted approval of extension of period in terms of se 116 of MFMA	Appointme nt letter and inception report	Not achieved	Development planning

Programme	Key performance indicator	Budget Source	Adjuste d budget	Expen diture	Audited Baseline 2017/18	Annual target	progress to date	challenges /variences	remedial action	Evidence	Achieved / Not achieved	Responsibi lity
								traditional authority				
Land use managemen t	% development of land use scheme (LUS)	Opex	Opex	0	new	50% LUS status quo report	50% LUS status quo report	None	None	LUS status quo report	Achieved	Developme nt planning
Land use managemen t	% of land use applications received and processed withitn 90 days	Opex	Opex		100%	100%	of land use applications received and processed withitn 90 days	None	None	Land use application register	Achieved	Developme nt planning
Compliance with National building regulations	% of new building plans of less than 500 square meters assessed within 10 days of receipt of plans	n/a	n/a		100%	100%	100% of new building plans of less than 500 square meters assessed within 10 days of receipt of plans	None	None	Building plans application register	Achieved	Developme nt planning

Programme	Key performance indicator	Budget Source	Adjuste d budget	Expen diture	Audited Baseline 2017/18	Annual target	progress to date	challenges /variences	remedial action	Evidence	Achieved / Not achieved	Responsibi lity
Compliance with National building regulations	% of new building plans of more than 500 square meters assessed within 28 days of receipt of plans	n/a	n/a		100%	100%	100% % of new building plans of more than 500 square meters assessed within 28 days of receipt of plans	None	None	Building plans application register	Achieved	Developme nt planning
Compliance with National building regulations	% of inspections conducted on building construction with an approved plan to ensure compliance with Sec 6© and 17(b) of national regulations and building standard Act	n/a	n/a		100%	100%	100% % of inspections conducted on building construction with an approved plan to ensure compliance with Sec 6© and 17(b) of national regulations and building standard Act	None	None	Inspection report	Achieved	Developme nt planning

KPA 2: INSTITUTIONAL DEVELOPMENT AND MUNICIPAL TRANSFORMATION	
Strategic objectives: To build capable, responsive, accountable, effective and efficient municipal institutions and administration	
89	

Programme	Key performance indicator	Budget Source	Adjusted budget	Expendit ure	Audited Baseline 2017/18	Annual target	progress to date	challenges /variences	remedial action	Evidence	Achieved / Not achieved	Responsi bility
Policy review	Number of corporate services related policies reviewed and approved	n/a	0	0	new	3 overtime policy, subsistence and traveling policy	9 policies reviewed	None	None	Council resolutio n	Achieved	Corporate services
Policy developme nt	Number of policies developed and approved	n/a	n/a	0	new	1 behaviour management policy	draft behaviour management / personal protection of information policy in place Record management policy was developed	Awaiting comments on draft behaviour managem ent policy Personal protection of informatio n policy from SSA (state security agency)	Follow up on draft behaviour manageme nt policy Developme nt of records manageme nt policy was consequent to audit findings	Council resolutio n	Not achieved	Corporate services
Employme nt equity	Establishme nt of employment equity forum	n/a	0	0	New	1	1 employment equity forum established	None	None	Appointm ent letters	Achieved	Corporate services

Programme	Key performance indicator	Budget Source	Adjusted budget	Expendit ure	Audited Baseline 2017/18	Annual target	progress to date	challenges /variences	remedial action	Evidence	Achieved / Not achieved	Responsi bility
	by 1 February 2019						prior to 1 February 2019					
	Submission of employment equity report to DOL by 31st January 2019	n/a	n/a	n/a	New	1	1 employment equity report to DOL by 31st January 2019	None	None	Acknowl edgemen t letter	Achieved	Corporate services
Skills programm e	Number of employees approved for study financial assistance	opex	Opex	Opex	New	1	employees approved for study financial assistance	None	None	Approve d letters signed by municipal manager	Achieved	Corporate services
WSP	Approval of reviewed WSP (work skills plan) by 30 June 2019	n/a	n/a	n/a	new	1	1 WSP (workplace skills plan) reviewed by 30th June 2019	None	None	Council resolutio n	Achieved	Corporate services

Programme	Key performance indicator	Budget Source	Adjusted budget	Expendit ure	Audited Baseline 2017/18	Annual target	progress to date	challenges /variences	remedial action	Evidence	Achieved / Not achieved	Responsi bility
	% of a municipality' s budget actually spent on implementin g its workplace skills plan	1%	1%	1%	0.9%	1%	1 97%(1 364 573.61/R1 403 100.00) municipality's budget actually spent on implementing workplace skills plan	None	Nine	Budget report	Achieved	Corporate services
LLF	Number of LLF meetings held	n/a	n/a	n/a	6	12	13 LLF meetings held	Municipal grading, slowness of job evaluation	Continuous engageme nt with SALGA and organised labour	Attendan ce register and minutes	Achieved	Corporate services
ICT	Number of ICT steering committee meetings	n/a	n/a	n/a	5	4	ICT steering committee meetings held	None	None	Attendan ce register and minutes	Achieved	Corporate services

Programme	Key performance indicator	Budget Source	Adjusted budget	Expendit ure	Audited Baseline 2017/18	Annual target	progress to date	challenges /variences	remedial action	Evidence	Achieved / Not achieved	Responsi bility
	Number of ICT reports generated	n/a	n/a	n/a	New	8	8 ICT reports generated	None	None	ICT reports	Achieved	Corporate services
Customer services	Number of customer care services reports generated	n/a	n/a	n/a	New	8	8 Customer care services reports generated	None	None	Custome r care reports	Achieved	Corporate services
Staff turnover	Number of staff turnover reports generated	n/a	n/a	n/a	New	8	8 Staff turnover reports generated	None	None	Staff turnover reports	Achieved	Corporate services
Occupatio nal health and safety (OHS)	Number of OHS reports generated	n/a	n/a	n/a	New	8	8 OHS reports generated	None	None	OHS reports	Achieved	Corporate services
Employee Assistance Programm e (EAP)	Number of employee assistance programme	n/a	n/a	n/a	New	8	8 Employee assistance programme	None	None	EAP reports	Achieved	Corporate services

Programme	Key performance indicator	Budget Source	Adjusted budget	Expendit ure	Audited Baseline 2017/18	Annual target	progress to date	challenges /variences	remedial action	Evidence	Achieved / Not achieved	Responsi bility
	reports generated						reports generated					
Disciplinar y cases	Number of disciplinary cases reports generated	n/a	n/a	n/a	New	8	Disciplinary cases reports generated	None	None	Disciplin ary cases report	Achieved	Corporate services
Training	Number of training reports generated	n/a	n/a	n/a	New	8	8 Training reports generated	None	None	Training reports	Achieved	Corporate services
Performan ce manageme nt	% of KPI and projects attaining organisation al targets (total organisation) by 30 June 2019	Opex	Opex	Opex	67%	95%	73% KPI and projects attaining organisationa I targets (total organisation) by 30 June 2019	09 capital projects were not achieved, AG matters and internal audit findings were not fully addressed	To ensure improveme nt in all KPA's in the next financial year	Performa nce report	Not achieved	Municipal manager

Programme	Key performance indicator	Budget Source	Adjusted budget	Expendit ure	Audited Baseline 2017/18	Annual target	progress to date	challenges /variences	remedial action	Evidence	Achieved / Not achieved	Responsi bility
	Final SDBIP approved by mayor within 28 days after approval of budget	n/a	n/a	n/a	1	1	Final SDBIP approved by mayor within 28 days after approval of budget	None	None	Approve d SDBIP	Achieved	Municipal manager
Municipal infrastructu re grant (MIG)	Number of MIG reports submitted to Coghsta	n/a	n/a	n/a	New	12	MIG reports submitted to Coghsta	None	None	Proof of submissi on	Achieved	Infrastructu re
Departmen t of energy (DOE)	Number of reports submitted to department of energy	n/a	n/a	n/a	New	12	reports submitted to department of energy	None	None	Proof of submissi on	Achieved	Infrastructu re

KPA: 3 LOCAL ECONOMIC DEVELOPMENT

Strategic objectives: To promote conducive environment for economic growth and development

Programm e	Key performance indicator	Budge t Source	Adjuste d budget	Expendi ture	Audited Baseline 2017/18	Annual target	progress to date	challenges /variences	remedial action	Evidence	Achieved / Not achieved	Responsibil ity
EPWP	Number of job opportunities provided through EPWP grant by 30 June 2019 (GKPI)	EPWP grant	EPWP Grant		68	69	EPWP participants employed	None	None	List of approved appointees	Achieved	Developmen t planning
	Number of job opportunities created on capital projects through EPWP grant by 30 June 2019 (GKPI)	EPWP grant	EPWP grant	10 002 000	468	500	job opportunities created on capital projects through EPWP grant by 30 June 2019 (GKPI)	Unable to reach target due to the designs of projects	Training of consulta nts and municipal officials	List of appointees	Not achieved	Infrastructur e

Programm e	Key performance indicator	Budge t Source	Adjuste d budget	Expendi ture	Audited Baseline 2017/18	Annual target	progress to date	challenges /variences	remedial action	Evidence	Achieved / Not achieved	Responsibil ity
	Grant agreement signed between EMLM and dept of public works stipulating the EPWP targets	n/a	n/a	n/a	1	1	Grant agreement signed between EMLM and dept of public works stipulating the EPWP targets	None	None	Signed grant agreement	Achieved	Municipal manager
SMME's	Number of networking events held by 30 June 2019	Opex	Opex		3	2	networking events held by 30 June 2019	None	None	Reports and attendance registers	Achieved	Developmen t planning
	Number of SMME'S and co- operatives capacity building workshops/trainin g held by 30 June 2019 (LED training	Opex	Opex		13	8	SMME'S and co- operatives capacity building workshops/tr aining	None	None	Reports and attendance registers	Achieved	Developmen t planning

Programm e	Key performance indicator	Budge t Source	Adjuste d budget	Expendi ture	Audited Baseline 2017/18	Annual target	progress to date	challenges /variences	remedial action	Evidence	Achieved / Not achieved	Responsibil ity
LED strategy	% Reviewal of LED strategy	Opex	Opex	0	new	100% draft LED strategy	0% draft LED strategy	The identified client was unable to furnish the required document s to implement sec 32 of SCM regulation	To review the strategy internally	None	Not achieved	Developmen t planning

KPA 5: MUNICIPAL FINANCIAL VIABILITY AND MANAGEMENT

Strategic Objective: To improve sound and municipal financial management

Programme	Key performance indicator	Budget Source	Adjusted budget	Expenditure	Audited Baseline 2017/18	Annual target	progress to date	challenges /variences	remedial action	Evidence	Achieved / Not achieved	Responsibil ity
Financial management	Cost coverage ratio by the 30 June 2019 (GKPI)	Opex	Opex	n/a	4:01	1 to 3 months	Cost coverage ratio by the 30 June 2019 (GKPI)	Poor expenditure manageme nt	Reduce contracted services and implement cost containment measures	2018/2019 AFS	Not achieved	Budget and treasury
Revenue	% outstanding service debtors to revenue by the 30 June 2019 (GKPI)	Opex	Opex	n/a	15%.	5%	19.20% outstandin g service debtors to revenue by the 30 June 2019 (GKPI)	Levying of property rates on unproclaim ed township	Perform data cleansing on the valuation roll	2018/2019 AFS	Not achieved	Budget and treasury
Budget	Submission of MTREF budget to council 30 days before the start of the new financial year	n/a	n/a	n/a	1	1	MTREF budget to council 30 days before the start of the new financial year	None	None	Council resolution	Achieved	Budget and treasury

Programme	Key performance indicator	Budget Source	Adjusted budget	Expenditure	Audited Baseline 2017/18	Annual target	progress to date	challenges /variences	remedial action	Evidence	Achieved / Not achieved	Responsibil ity
AFS	Audited annual financial statements (AFS) and audit report submitted to council by 25 January 2019	n/a	n/a	n/a	1	1	Audited annual financial statements (AFS) and audit report submitted to council by 25 January 2019	None	None	Council resolution	Achieved	Budget and treasury
SCM	Number of monthly SCM deviation reports submitted to municipal manager (reducing number of deviations)	n/a	n/a	n/a	12	12	monthly SCM deviation reports submitted to municipal manager (reducing number of deviations)	None	None	Signed deviation register	Achieved	Budget and treasury

Programme	Key performance indicator	Budget Source	Adjusted budget	Expenditure	Audited Baseline 2017/18	Annual target	progress to date	challenges /variences	remedial action	Evidence	Achieved / Not achieved	Responsibil ity
Expenditure	% payment of creditors within 30 days	Opex and capex budget	Opex and capex budget	Opex and capex budget	100%	100%	payment of creditors within 30 days	None	None	Creditors age analysis	Achieved	Budget and treasury
Assets management	Number of assets verification reports submitted to municipal manager by 30 June 2019	n/a	n/a	n/a	1	1	assets verification reports submitted to municipal manager by 30 June 2019	None	None	Assets verificatio n report signed by MM	Achieved	Budget and treasury
Expenditure	% spend of the total operational budget excluding non-cash items by 30 June 2019	Opex	Opex	Opex	86%	95%	103% spend of the total operational budget excluding non-cash items by 30 June 2019	None	None	Budget report	Achieved	Municipal manager

Programme	Key performance indicator	Budget Source	Adjusted budget	Expenditure	Audited Baseline 2017/18	Annual target	progress to date	challenges /variences	remedial action	Evidence	Achieved / Not achieved	Responsibil ity
	Remuneration (employee related costs and councillors remuneration) as % total operating expenditure per quarter	Opex	Opex	Opex	<44%	25% to 40%	40% Remunerat ion (employee related costs and councillors remunerati on) as % total operating expenditur e per quarter	None	None	Section 71 report	Achieved	Municipal manager
Project management	% spending on MIG funding by the 30 June 2019	MIG	MIG	52 462 232	100%	100%	98% spending on MIG funding by the 30 June 2019	The unspent 2% is the additional allocation due to delay in approval of connection to R555 road by SANRAL	To apply for roll over from treasury	MIG monthly report	Not achieved	Infrastructur e

Programme	Key performance indicator	Budget Source	Adjusted budget	Expenditure	Audited Baseline 2017/18	Annual target	progress to date	challenges /variences	remedial action	Evidence	Achieved / Not achieved	Responsibil ity
Electricity	% spending on INEP funding by 30 June 2019	INEP	INEP	7 439 000	new	100%	100% spending on INEP funding by 30 June 2019	None	None	INEP monthly report	Achieved	Infrastructur e

KPA 4: BASIC SERVICE DELIVERY AND INFRASTRUCTURE DEVELOPMENT

Strategic Objectives: To provide for basic services delivery and sustainable infrastructural development

Programme	Key performance indicator	Budget Source	Adjusted budget	Expenditu re	Audite d Baselin e 2017/18	Annual target	progress to date	challenges /variances	remedial action	Evidence	Achieve d / Not achieve d	Responsi bility
Electricity	Number of stands provided with electrical infrastructure by 30 June 2019 (GKPI)	INEP	INEP	7 439 000	98%	783	1188	None	None	Completion certificate	Achieve d	Infrastruct ure
	% development of public lighting master plan	Opex	Opex	Opex	15%	100% developed public lighting master plan and adopted by council	100%	None	None	Council resolution	Achieve d	Infrastruct ure
Roads and Stormwate r	Kilometres of roads upgraded	MIG	MIG	52 462 232	8.26 km	9.3km	7.71km	Laersdrift project still under	To be finalised in 2019/2020 fy	Completion certificate	Not achieve d	Infrastruct ure

Programme	Key performance indicator	Budget Source	Adjusted budget	Expenditu re	Audite d Baselin e 2017/18	Annual target	progress to date	challenges /variances	remedial action	Evidence	Achieve d / Not achieve d	Responsi bility
	from gravel to tar							constructio n				
Roads and Stormwate r	Kilometres of gravelled roads regraveled	Opex	Opex	Opex	New	30km	70km	None	None	Completion certificate	Achieve d	Infrastruct ure
	Kilometres of gravelled roads bladed	Opex	Opex	Opex	New	350km	536km	None	None	Completion certificate	Achieve d	Infrastruct ure
Energy efficiency and demand site manageme nt	% installation of energy efficient managemen t system	Opex	Opex	4 991 011.00	New	100% completion of installation of energy efficient managemen t system	100%	None	None	Completion certificate	Achieve d	Infrastruct ure
Indigents	% of indigents households with access to free basic electricity services by	Opex	Opex	Opex	19% (1500)	2.5% (1500)	20.99%	None	None	Indigent register and Eskom beneficiary list	Achieve d	Budget and treasury

Programme	Key performance indicator	Budget Source	Adjusted budget	Expenditu re	Audite d Baselin e 2017/18	Annual target	progress to date	challenges /variances	remedial action	Evidence	Achieve d / Not achieve d	Responsi bility
	30 Jun 2019 (GKPI)											
Transversa I programee s	Number of transversal programmes implemented in term of mainstreami ng with respect to HIV/AIDS, Gender, Disabled, Woman and Children Rights by the 30 June 2019	Opex	Opex	opex	10	4	8	Implementa tion of special programme s in partnership with sector department	None	Programme and attendance register	Achieve d	Executive support
Waste manageme nt	% of households with access to a minimum level of basic waste removal by 30 June 2019 (once	Opex	Opex	Opex	9%	9% (5985) from billing report over the 66330 from the IDP of the total household)	8% (5457) from billing report over the 66330 from the IDP of the total household)	The target was inclusive of billing of other institutions	To target to be calculated on households only	Service reconciliati on report	Not achieve d	Communit y services

Programme	Key performance indicator	Budget Source	Adjusted budget	Expenditu re	Audite d Baselin e 2017/18	Annual target	progress to date	challenges /variances	remedial action	Evidence	Achieve d / Not achieve d	Responsi bility
	per week) (GKPI)											
Education / libraries	Number of initiatives held to promote library facilities by 30 June 2019	n/a	n/a	n/a	4	4	initiatives held to promote library facilities by 30 June 2019	None	None	Attendance register and report	Achieve d	Communit y services
Environme ntal manageme nt	Number of waste minimisation projects initiated by 30 June 2019 (environment al awareness programmes)	Opex	Opex	Opex	4	4	Environmen tal awareness programme s conducted	None	None	Attendance register and report	Achieve d	Communit y services

Programme	Key performance indicator	Budget Source	Adjusted budget	Expenditu re	Audite d Baselin e 2017/18	Annual target	progress to date	challenges /variances	remedial action	Evidence	Achieve d / Not achieve d	Responsi bility
Disaster manageme nt	Number of disaster awareness campaigns conducted by 30 June 2019	Opex	Opex	Opex	4	4	Disaster awareness campaigns conducted	None	None	Attendance register and report	Achieve d	Communit y services

KPA 4: BASIC SERVICE DELIVERY AND INFRASTRUCTURE DEVELOPMENT

Strategic Objectives: To provide for basic services delivery and sustainable infrastructural development

CAPITAL PROJECTS

Ward no	Programme	Key performance indicator	Budget Source	Adjusted budget	Expenditur e	Audited Baseline 2017/18	Annual target	progress to date	challenges /variances	remedial action	Evidence	Achieved / Not achieved	Respons ibility
25	Electrification of households at Makaepea village	% electrification of households in Makaepea (279)	2 869 565	2 869 565	2 869 565	100%	100% electrificatio n of households in Makaepea (279)	100%	None	None	Completi on certificate	Achieved	Infrastruc ture
9	Reticulation of stands with electrical infrastructure at New Town (Thambo village)	Number of stands reticulated with electrical infrastructure by June 2019	2 912 000	2 912 000	2 906 125	100%	stands reticulated with electrical infrastructur e by June 2019	283	None	None	Completi on certificate	Achieved	Infrastruc ture
14	Reticulation of stands with electrical infrastructure	Number of stands reticulated with electrical	2 912 000	2 912 000	2 908 329	90%	221 stands reticulated with	221	None	None	Completi on certificate	Achieved	Infrastruc ture

Ward no	Programme	Key performance indicator	Budget Source	Adjusted budget	Expenditur e	Audited Baseline 2017/18	Annual target	progress to date	challenges /variances	remedial action	Evidence	Achieved / Not achieved	Respons ibility
	at Masakaneng	infrastructure by June 2019					electrical infrastructur e by June 2019						
13	Installation of electrical meters in Groblersdal	% installation of bulk, prepaid meters and vending system	1 304 384	0	0	New	100% completion of installation of bulk prepaid meters and vending system by June 2019	0%	Contractor not yet appointed due to non- responsiv eness of tender bids	Adjustment of specificatio n vending system from pre- paid meters. Re- advertise	None	Not achieved	Infrastruc ture
13	Upgrading of Groblersdal substation	Initiation of Groblersdal substation upgrade (zero weighted)	869 565	0	0	New	Zero weighted (funds relocated	Zero weighted (funds relocated	Zero weighted (funds relocated	Zero weighted (funds relocated	Zero weighted (funds relocated	Zero weighted (funds relocated	Zero weighted (funds relocated
20,1 8,10, 25	Monsterlus to makgopheng road, kgoshi Mathebe and	% construction of Monsterlus to Makgopheng road, kgoshi	7 826 087	7 826 087	7 820 631	new	100% construction of Monsterlus to makgophen g road,	100%	None	None	Completi on certificate	Achieved	Infrastruc ture

Ward no	Programme	Key performance indicator	Budget Source	Adjusted budget	Expenditur e	Audited Baseline 2017/18	Annual target	progress to date	challenges /variances	remedial action	Evidence	Achieved / Not achieved	Respons ibility
	kgoshi Matsepe	Mathebe and kgoshi Matsepe					kgoshi Mathebe and kgoshi Matsepe						
21	Kgaphamadi road	% construction of Kgaphamadi road	15 601 739	17 340 874	17 326 798	74%	100% construction of Kgaphamad i road by 30 June 2019	71% contractor is currently busy with Stormwater drains and earthworks	Progress is moving on a slow pace	The project is multi year and to be completed in 2019/2020 fy	Progress report	Not achieved	Infrastruc ture
13	Groblersdal roads and streets	% construction of Groblersdal roads and streets	1 739 130	3 843 483	3 843 483	100%	100% maintenanc e of Groblersdal roads and streets by 30 June 2019	100%	None	None	Completi on certificate	Achieved	Infrastruc ture
14	Naganeng construction of bus route	% construction of Naganeng bus route	8 817 000	5 500 391	5 500 391	95%	100% construction of Naganeng bus route by	100%	None	None	Completi on certificate	Achieved	Infrastruc ture

Ward no	Programme	Key performance indicator	Budget Source	Adjusted budget	Expenditur e	Audited Baseline 2017/18	Annual target	progress to date	challenges /variances	remedial action	Evidence	Achieved / Not achieved	Respons ibility
							30 March 2019						
7	Nyakoroane road construction	% construction of Nyakoroane road	1 304 348	1 304 348	1 298 900	new	100% construction of Nyakoroane road by 30 June 2019	100%	None	None	Completi on certificate	Achieved	Infrastruc ture
5	Mpheleng road construction	% construction of Mpheleng road	8 478 261	8 478 261	8 476 254	new	100% construction of Mpheleng road by 30 June 2019	100%	None	None	Completi on certificate	Achieved	Infrastruc ture
31	Motetema internal streets	% development of designs for Motetema internal street	3 478 261	0	0	0%	100% designs of Motetema internal streets by 30 June 2017	0% tender advertised and closed	Re-advert due to non- responsiv eness of bidders	To accelerate procureme nt of service provider	Detailed design report	Not achieved	Infrastruc ture
29	Ramogweran e to Nkadimeng road and storm water	% construction of Ramogwera ne to Nkadimeng road and storm water	1 500 000	1 500 000	1 497 760	0%	100% construction of Ramogwera ne to Nkadimeng road and storm water	100%	None	None	Completi on certificate	Achieved	Infrastruc ture

Ward no	Programme	Key performance indicator	Budget Source	Adjusted budget	Expenditur e	Audited Baseline 2017/18	Annual target	progress to date	challenges /variances	remedial action	Evidence	Achieved / Not achieved	Respons ibility
							by 30 June 2019						
30	Laersdrift road	% construction of Laersdrift road	6 087 000	15 059 225	13 077 753	New	100% construction of Laersdrift road by 30 June 2019	79,3% contractor is busy with kerbs, prefabricate d and Stormwater culverts	Application for connection on the intersection was submitted to SANRAL on the 12 June awaiting approval	Contractor to proceed with excavation and apply for extension of time to catch up with work	Progress report	Not achieved	Infrastruc ture
13	Development of workshop offices	% development of workshop offices	4 447 165	4 447 165	4 447 165	0%	100% developmen t of workshop offices by 30 June 2019	65%	Target was overstated due to poor planning	Do proper planning in future	Progress report	Not Achieved	Infrastruc ture
13	Mobile offices	% construction of mobile offices (zero weighted	500 000	0	0	New	Zero weighted (funds relocated)	Zero weighted (funds relocated)	Zero weighted (funds relocated)	Zero weighted (funds relocated)	Zero weighted (funds relocated)	Zero weighted (funds relocated)	Zero weighted (funds relocated

Ward no	Programme	Key performance indicator	Budget Source	Adjusted budget	Expenditur e	Audited Baseline 2017/18	Annual target	progress to date	challenges /variances	remedial action	Evidence	Achieved / Not achieved	Respons ibility
		funds relocated)											
n/a	Furniture and office equipment	% expenditure on furniture and office equipment	400 000	400 000	279 060.40	100%	100% expenditure on furniture and office equipment	70% (279 060.40/400 000.00) expenditure and office equipment	Tender non- responsiv eness	Considerati on in the next financial year	Expendit ure report Purchase order Delivery note	Not achieved	Corporat e services
n/a	Computer equipment	% expenditure on computer equipment	500	1 000 000	594 063.53	100%	100% expenditure on computer equipment	59% (594 063.53/1 000 000) expenditure on computer equipment	Anticipate posts were not filled hence additional computers were not procured	Expenditur e anticipated to occur as an when vacant posts are filled Service providers contract terminated	Expendit ure report Purchase order Delivery note	Not achieved	Corporat e services
n/a	Machinery and equipment	% expenditure on	500 000	400 000	322 648	100%	100% expenditure on	81% (322 648/400	Expenditur e indicator	Saving i.e met	Expendit ure report	Not achieved	Corporat e services

Ward no	Programme	Key performance indicator	Budget Source	Adjusted budget	Expenditur e	Audited Baseline 2017/18	Annual target	progress to date	challenges /variances	remedial action	Evidence	Achieved / Not achieved	Respons ibility
		machinery and equipment					machinery and equipment	000) expenditure on machinery and equipment		demands with less	Purchase order Delivery note		
n/a	Air conditioners	% expenditure on supply and installation of air conditioners	500	400 000	297 000	100%	100% expenditure on supply and installation of air conditioners	74% (297 000/400 000) expenditure on supply and installation of air conditioner	Expenditur e indicator	Savings i.e central air conditioner' s supply and installation in the BTO	Expendit ure report Purchase order Delivery note	Not achieved	Corporat e services
13	Groblersdal landfill site	Upgrading of landfill site	3 000 000	1 600 000	0	New	% construction of the cell	50% designs completed	Budget was adjusted downward during budget adjustmen t	The projects is fully funded for the next financial year 2019/2020	None	Not achieved	Communi ty services

Ward no	Programme	Key performance indicator	Budget Source	Adjusted budget	Expenditur e	Audited Baseline 2017/18	Annual target	progress to date	challenges /variances	remedial action	Evidence	Achieved / Not achieved	Respons ibility
9	Fencing of Elandsdoorn cemeteries	% fencing of Elandsdoorn cemeteries	521 739	521 739	0	New	100% fencing of Elandsdoor n cemeteries by June 2019	6% fencing of Elandsdoor n cemeteries by June 2019	MBD9 form stated wrong terms of reference and resulted in the tender to be withdrawn	None No provision is made on 2019/2020 budget	The MBD9 form of the tender advertise d	Not achieved	Communi ty services
							ROLLED OVE	R PROJECTS					
30	Laersdrift road	% construction of Laersdrift road	380 806	0	380 806	New	100% construction of Laersdrift road by 30 June 2019	79,3% contractor is busy with kerbs, prefabricate d and Stormwater culverts	Application of connection of the intersection was submitted to SANRAL on the 12	Contractor to proceed with excavation and apply for extension of time to catch up with work	Progress report	Not achieved	Infrastruc ture

Ward no	Programme	Key performance indicator	Budget Source	Adjusted budget	Expenditur e	Audited Baseline 2017/18	Annual target	progress to date	challenges /variances	remedial action	Evidence	Achieved / Not achieved	Respons ibility
									June awaiting approval				
25	Electrification of households at Makaepea village	% electrification of households in Makaepea (279)	2 869 565	0	2 869 565	100%	100% households reticulated and energised by June 2019 (279)	100%	None	None	Completi on certificate	Achieved	Infrastruc ture
14	Reticulation of stands with electrical infrastructure at Masakaneng	Number of stands reticulated with electrical infrastructure by June 2019	2 912 635	0	2 908 329	100%	stands reticulated with electrical infrastructur e by June 2019	221	None	None	Completi on certificate	Achieved	Infrastruc ture

KPA 6: GOOD GOVERNANCE AND PUBLIC PARTICIPATION

Strategic objectives: To enhance good governance and public participation

Programme	Key performance indicator	Budget Source	Adjusted budget	Expenditure	Audited Baseline 2017/18	Annual target	progress to date	challenges /variances	remedial action	Evidence	Achieved / Not achieved	Responsibili ty
Good governance and oversight	Submission of final audited consolidated annual report to council on or before end of January 2019	n/a	n/a	n/a	1	1	1	None	None	Council resolutio n	Achieved	Municipal manager
	Submission of annual report oversight report to council by March 2019	n/a	n/a	n/a	new	1	1	None	None	Council resolutio n	Achieved	Municipal manager
	2019/2020 IDP review process plan approved by 30 th June 2019	n/a	n/a	n/a	new	1	1	None	None	Council resolutio n	Achieved	Municipal manager
IDP development	Final IDP tabled and approved by	n/a	n/a	n/a	1	1	1	None	None	Council resolutio n	Achieved	Municipal manager

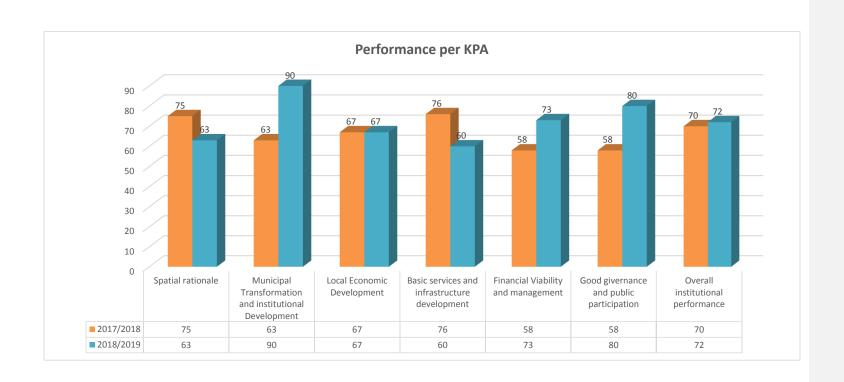
Programme	Key performance indicator	Budget Source	Adjusted budget	Expenditure	Audited Baseline 2017/18	Annual target	progress to date	challenges /variances	remedial action	Evidence	Achieved / Not achieved	Responsibili ty
	council by 31 May 2019											
Audit	Obtain an unqualified auditor general opinion for the 2017/18 financial year	n/a	n/a	n/a	Qualified audit opinion	Unqualifi ed audit opinion	Unqualifi ed audit opinion	None	None	AGSA audit report	Achieved	Municipal manager
Audit	% of auditor general matters resolved as per the approved audit action plan by 30 June 2019 (Total organisation)	n/a	n/a	n/a	82%	100%	85%	The remaining findings can not be addressed retrospectively and others are work in progress	To address the findings going forward to avoid re-occurrenc e of the findings in future	Audit action plan	Not achieved	Municipal manager
Audit	% internal audit findings resolved per quarter as per the audit plan (total organisation)	n/a	n/a	n/a	new	90%	77%	The remainder findings are work in progress	To address the findings going forward to avoid re-occurrenc	Quartely IA status report	Not Achieved	Municipal manager

Programme	Key performance indicator	Budget Source	Adjusted budget	Expenditure	Audited Baseline 2017/18	Annual target	progress to date	challenges /variances	remedial action	Evidence	Achieved / Not achieved	Responsibili ty
									e of the future findings in future			
Risk management	Number of risk management reports submitted to risk management committee per quarter	n/a	n/a	n/a	new	4	4	None	None	Quarterly risk manage metn report	Achieved	Municipal manager
Risk management	Number of quarterly risk management committee meetings convened by June 2019	n/a	n/a	n/a	new	4	3	Lack of quorum	An independe nt chairperso n has been appointed	Attendan ce register and minutes	Not achieved	Municipal manager
Risk management	% execution of identified risk management plan within prescribed timeframes per	n/a	n/a	n/a	95%	100%	100%	None	None	Quarterly risk assessm ent reports	Achieved	Municipal manager

Programme	Key performance indicator	Budget Source	Adjusted budget	Expenditure	Audited Baseline 2017/18	Annual target	progress to date	challenges /variances	remedial action	Evidence	Achieved / Not achieved	Responsibili ty
	quarter (total organisation)											
Community participation	Number of public participation reports submitted to council	n/a	n/a	n/a	3	4	4	None	None	Council resolutio n	Achieved	Executive support
MPAC	Number of MPAC quarterly reports submitted to council	n/a	n/a	n/a	4	4	7	There were unplanned MPAC investigations reports submitted to council	None	Council resolutio n	Achieved	Executive support
Mayoral programme	Number of mayoral outreach projects initiated by 30 june 2019	Opex	Opex	Opex	3	4	4	None	None	Report and attendan ce register	Achieved	Executive support
Ward committee	Number of ward committee reports submitted to	n/a	n/a	n/a	New	4	4	None	None	Council resolutio n	Achieved	Executive support

Programme	Key performance indicator	Budget Source	Adjusted budget	Expenditure	Audited Baseline 2017/18	Annual target	progress to date	challenges /variances	remedial action	Evidence	Achieved / Not achieved	Responsibili ty
	council quarterly											
	Number of ward committee conference held	Opex	Opex	Opex	New	2	2	None	None	Report and attendan ce register	Achieved	Executive support

Num ber	Key Performance Area	Total number of KPIs		Number of KPI's achieved		Number of KPI's not achieved		Zero weighted		Performance percentage per KPA	
		2017/18	2018/19	2017/18	2018/19	2017/18	2018/19	2017/18	2018/19	2017/18	2018/19
1	Spatial Rationale	8	8	6	5	2	3	0		75%	63%
2	Municipal transformation and institutional development	8	20	5	18	3	2	0		63%	90%
3	Local economic development	6	6	4	4	2	2	0		67%	67%
4	Basic service delivery and Infrastructure development	49	35	35	21	11	14	3	2	76%	60%
5	Financial viability and management	13	11	7	8	5	3	1		58%	73%
6	Good governance and public participation	12	15	7	12	5	3	0		58%	80%
	TOTAL	96	95	64	68	28	27	4	2	70%	72%



CHAPTER 4 ORGANISATIONAL DEVELOPMENT PERFORMANCE

COMPONENT A: INTRODUCTION TO MUNICIPAL PERSONNEL

3. OVERVIEW

3.14. Employees totals, Turnover and Vacancies

Municipality advertise vacant posts in the national print media and on the municipal website and those who are interested they do apply for the advertised posts. Municipality follows its approved recruitment policy in filling of the vacant positions.

Table 1: staff turnover

Description	Total
Dismissal/ Terminations	1
Contract ended	0
Retention	0
Death	0
Retirements	3
III health	0
Resignation	5
Total number of vacancies	43
Total number of employees	360
Total posts on the organogram	403

Table 2: Turnover rate

Turn-over Rate								
Details	Total Appointments as of beginning of Financial Year	Terminations during the Financial Year	Turn-over Rate*					
	No.	No.						
2016/2017	364	21	5.8%					
2018/2019	361	22	6%					
2018/2019	339	7	2%					

^{*} Divide the number of employees who have left the organisation within a year, by total number of employees who occupied posts at the beginning of the year

Table 3: Organisational structures information

	2018/2019			
Description	Approved Posts	Employees	vacancies	Variance
	No.	No.	No.	%
Infrastructure services	110	88	22	20%
Municipal manager' office	22	14	8	36%
Development planning and Local Economic development	17	13	4	24%
Community services	141	110	31	22%
Budget and Treasury	59	49	10	17%
Executive Support	36	26	10	28%
Corporate services	44	41	3	7%
Totals				

Table 3: Vacancy rate information

Vacancy Rate 2018/2019			
Designations	*Total Approved Posts	*Variances (Total time that vacancies exist using fulltime equivalents)	*Variances (as a proportion of total posts in each category)
Municipal Manager	1	0	0
CFO	1	6 months	1
5			
Executive Support	1	0	0
Development Planning	1	0	0
Community Services	1	0	0
Infrastructure	1	0	0
Corporate Services	1	0	0
Other S57 Managers (Finance posts)	0		
Chief Risk Management Officer(T15)	1	0	0
Manager Communication (T15)	1	0	0
Manager Hlogotlou Service Delivery Point (T15)	1	0	0
Manager Roossenekal Service Delivery Point(T15)	1	0	0
Manager Motetema Service Delivery Point (T15)	1	0	0
Electrical Engineer (T16)	1	0	0
Manager Electrical (T15)	1	3years	0
Manager PMU (T15)	1	0	0
Manager Road, Storm water & Maintenance (T15)	1	0	0
Manager legal (T15)	1	0	0

Vacancy Rate 2018/2019				
Designations	*Total Approved Posts	*Variances (Total time that vacancies exist using fulltime equivalents)	*Variances (as a proportion of total posts in each category)	
Manager audit (T15)	1	0	0	
Manager PMS (T15)	1	0	0	
Manager IDP (T15)	1	0	0	
Manager Human Resource (T15)	1	0	0	
Manager Council Support (T15)	1	0	0	
Manager Intergovernmental relations	1	0	0	
Manager ICT (T15)	1	0	0	
Manager Assets	1	0	0	
Manager Supply chain	1	0	0	
Manager Expenditure	1	0	0	
Manager revenue	1	0	0	
Manager budget	1	0	0	
Manager administration	1	0	0	
Manager LED	1	0	0	
Manager Planning	1	0	0	
Manager fleet	1	0	0	
Deputy CFO	1	0	0	
Manager Enviromental	1	0	0	
Manager Public Safety	1	0	0	
Manager Licensing	1	0	0	

COMPONENT B: MANAGING THE MUNICIPAL WORKFORCE

3.15. POLICIES

The municipality has developed policies as a guideline to all officials and are reviewed as a when the need arises. For the year under review twenty 26 policies were reviewed.

Table 4: Approved and reviewed policies

No.	Policy name	Approved	Reviewed	Resolution	Date
				number	approved
1.	Credit control policy		Х	BT18/19-66	28/05/2019
2.	Investment policy		Х	BT18/19-66	28/05/2019
3.	Budget policy		Х	BT18/19-66	28/05/2019
4.	Borrowing policy		Х	BT18/19-66	28/05/2019
5.	Expenditure management policy		Х	BT18/19-66	28/05/2019
6.	Assets management policy		Х	BT18/19-66	28/05/2019
7.	Supply chain management policy		Х	BT18/19-66	28/05/2019
8.	Indigent policy		Х	BT18/19-66	28/05/2019
9.	Virements policy		Х	BT18/19-66	28/05/2019
10.	Funding and reserves policy		Х	BT18/19-66	28/05/2019
11.	Property rates policy		Х	BT18/19-66	28/05/2019
12.	Tariff policy		Х	BT18/19-66	28/05/2019
13.	Roads and storm water policy		Х	118/19-34	11/10/18
14.	Patch management policy		Х	C18/19-20	28/08/2018
15.	Physical server room access policy		Х	C18/19-21	28/08/2018
16.	Anti-virus policy		Х	C18/19-22	28/08/2018
17.	Fire wall policy		Х	C18/19-23	28/08/2018
18.	User Access Control Policy		Х	C18/19-68	26/06/2018
19.	Health and safety policy		Х	C17/18-85	26/06/2018
20.	Employment Equity Policy and Plan		Х	C17/18-90	26/06/2018
21.	Records Management Policy		Х	C18/19-55	25/02/2019
22.	Records Management Plan		Х	C18/19-56	25/02/2019
23.	Cellphone and Mobile Data Policy		Х	C18/19-18	28/08/2018
24.	Overtime Policy		Х	C18/19-10	28/08/2018
25.	Leave Policy		Х	C18/19-11	28/08/2018
26.	Subsistance and Travel Allowance Policy		X	C18/19-34	27/03/2019

3.16. INJURIES, SICKNESS AND SUSPENSIONS

Table 6: Cost of injuries on duty

Number and Cost of Injuries on Duty										
Type of injury	Injury Leave Taken	Employees using injury leave	Average injury leave taken per employee	Average Injury Leave per employee	Total Estimated Cost					
	Days	No.	%	Days	R'000					
Required basic medical attention only	83	04	25%	20,75	R96 792, 47					
Temporary total disablement	0	0	0%	0	0					
Permanent disablement	0	0	0%	0	0					
Fatal	0	0	0%	0	0					

Table 7: Average sick leave per employees

Salary band	Total sick leave	Proportion of sick leave without medical certification	Employee s using sick leave	Total employe es in post*	*Average sick leave per Employee s
	Days	%	No.	No.	Days
Unskilled (Levels 1-4)	179	1,7%	22	107	80
Semi-Skilled (Levels 5)	261	6,7%	15	39	80
Skilled (levels 6-7)	155	1,9%	20	78	80
Specialised skilled (Levels 8-10)	208	3,5%	31	60	80
Professional (Level 11-14)	225	5,6%	25	40	80
Managerial skilled (Level 15)	119	4,9%	13	24	80
Strategic Management (MM and S57)	16	2,3%	2	07	80
Total	1163	26,6%	125	355	560

^{*}Average calculated by taking sick leave in column 2 divided by total employees in column 5

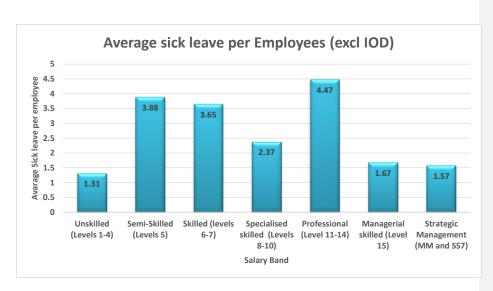


Table 7: Number and period of suspension

	Numbe	r and period of sus	spension	
Position	Nature of Alleged Misconduct	Date of suspension	Disciplinary action taken or Status of Case and Reasons why not Finalized	Date Finalized
Assistant Sup Traffic	1.Misuse of municipal fire arm. 2.Unauthorised possession of municipal property 3.violation of Fire Arm Control Act 60 of 2000	01/ 12/ 2017	Case was finalised and employee found guilty and dismissed. The employee appealed against the ruling of the commissioner	27/ 11/ 2018

Table 8: Cases on Financial Misconduct information

Disciplinary Action Taken on Cases of Financial Misconduct							
Position	Nature of Alleged Misconduct and Rand value of any loss to the municipality	Disciplinary action taken	Date Finalized				
None							

3.17. PERFORMANCE MANAGEMENT

In EMLM, performance management is limited to Section 56 Managers. The municipality has conducted the 2017/2018 annual performance assessments for 04 senior managers who signed the performance agreements and no senior manager qualified for performance bonuses. The 2018/2019 mid-year assessment was also conducted as a monitoring process to detect poor performance at an early stage. Through the session, senior managers are offered an opportunity to state their challenges and be assisted by panel members based on those challenges in order to meet their set targets by the end of the financial year. During the year under review the following officials signed their performance agreements:

Table 9: Performance agreements

Cinning of part	4	
Officials Signing or perro	ormance agreement signed	not signed
	Signed	not signed
Municipal Manager	V	
Senior manager: Executive Support	✓	
Chief financial officer	✓	
Senior manager : community services	✓	
Senior manager: Infrastructure	✓	
Senior manager : development planning	✓	
Senior manager : Corporate services	✓	

COMPONENT C: CAPACITATING THE MUNICIPAL WORKFORCE

3.18. Skills development and training

Municipality has a work skills plan (WSP) that is utilised for personnel capacity building. Each department is requested to forward their training plans to corporate services in May each year, in order to be included in the WSP which serves as a guide as to how many officials should undergo training in the next financial year. The plan is also used to determine the expenditure for training. For the year under review, 83 (45 males and 38 females) employees received different training. The WSP and annual training report were submitted to LGSETA.

Municipality budgeted R 1 503 900 that was adjudted downwards during adjustment budget to R1 207 103 for personnel training. The total amount of R1 364 574 was spent on training by end of the financial year. The variance for the year was R157 471. Municipality did receive the mandatory grants in the form of rebates from LGSETA for the funding of HR students workbased exposure training for the year under review.

Table 10: Training for officials

Programme	No. Of Officials	Males	Female	Status
Municipal Governance	5	1	4	Completed
Monitoring and Evaluations	3	2	2	Completed
Advanced driving	1	1	0	Completed
Records management	35	18	17	Completed
Contract management	3	1	2	Completed
Road maintenance	6	6	0	Completed

Programme	No. Of Officials	Males	Female	Status
Customer care services	3	3	0	Completed
Municipal finance management program	9	4	5	Completed
Sundry debtors and sundry registry	3	1	2	Completed
Vip sage (HR module)	3	2	1	Completed
Risk management	8	3	5	Completed
Audit and ethics	1	0	1	Completed
Supply chain management	2	2	0	Completed
Environmental management	1	1	0	Completed
Total	83	45	38	

Table 11: training for councillors

Programme	No. Of Councillors	Males	Female	Status
Municipal Executive Financial Management	3	1	2	In progress
Executive Leadership Municipal Development	6	6	0	In progress
Public Administration and Management	3	2	1	In progress
TOTAL	12	9	3	

Table 12: Compliance with prescribed minimum competency levels

	Prescribed minimum competency levels								
Description	A Total number of officials employed by municipality (regulation	B Total number of officials employed by municipal entities (regulation	Consolidated:	Consolidated: Competency assessments completed for A and B (regulation	Consolidated: total number of officials whose performance agreements comply with regulation 16 (regulation	Consolidated: total number of officials that meet prescribed competency levels (regulation 14(4)(e)			
	14(4)(a) and (c))	14(4)(a) and (c))	Total of A and B	14(4)(b)and (d))	14(4)(f))				
Financial officials									
Accounting Officer	1	0	1	1	1	1			
Chief Financial Officer	1	0	1	1	1	1			
Senior Managers	4	0	4	4	4	4			
Any other financial officials	45	0	38	0	0	27			
Finance managers	5	0	5	0	0	5			
Supply chain management officials	4	0	4	0	0	4			
Heads of supply chain unit	1	0	1	0	0	1			
Supply chain management senior managers	0	0	0	0	0	0			

*

COMPONENT D: MANAGING THE WORKFORCE EXPENDITURE

3.19. EMPLOYEE EXPENDITURE

The municipality manages its workforce expenditure very well, as we have policies in place such as overtime policies, and travelling allowance policies, that are complied with before any expenditure can be incurred. EMLM has the organisational structure that is aligned to the IDP and budget, to ensure that all workforce expenditure has been budgeted for.

3.20. DISCLOSURE OF FINANCIAL INTEREST

Disclosure forms are given to all officials and councillors at the beginning of the financial year for completion

CHAPTER 5 FINANCIAL INFORMATION

CHAPTER 5: FINANCIAL PERFORMANCE

INTRODUCTION

The Elias Motsoaledi Local Municipality strives to ensure an effective and efficient administration, and has provided the following components for discussion within this chapter:

- Component A: Statement of financial performance
- Component B: Spending against capital budget
- Component C: Other financial matters

COMPONENT A: STATEMENTS OF FINANCIAL PERFORMANCE

Introduction to Financial Statements

Elias Motsoaledi Local Municipality handed over the 2017/18 annual financial statements to the Auditor General (Limpopo) on 31st August 2018 as per the Municipal Finance Management Act. The aforesaid components of the financial statements are discussed in detail below:

5.1 STATEMENTS OF FINANCIAL PERFORMANCE

	2017/18	Bud	lget Year 201	18/19	Vari	nace
Description	Audited	Original	Adjusted	YearTD	Original	Adjusted
	Outcome	Budget	Budget	actual	Budget	Budget
Revenue By Source						
Property rates	25 978	36 650	33 010	32 756	11%	1%
Service charges - electricity revenue	67 575	89 297	81 798	75 108	16%	8%
Service charges - water revenue	_	_	_	_	_	_
Service charges - sanitation revenue	_	_	_	_	_	_
Service charges - refuse revenue	7 299	12 249	8 127	7 854	36%	3%
Service charges - other	_	_	_	_	_	_
Rental of facilities and equipment	944	1 220	1 000	1 644	-35%	-64%
Interest earned - external investments	2 928	3 000	2 800	2 966	1%	-6%
Interest earned - outstanding debtors	9 693	8 161	6 692	8 350	-2%	-25%
Dividends received	_	_	_	_	_	_
Fines, penalties and forfeits	67 325	73 218	70 209	56 635	23%	19%
Licences and permits	4 956	4 950	5 200	4 707	5%	9%
Agency services	_	_	_	_	_	_
Transfers and subsidies	226 163	245 278	245 278	245 283	0%	0%
Other revenue	11 118	2 761	1 582	1 721	38%	-9%
Gains on disposal of PPE	_	_	_	_	_	_
Total Revenue (excl capital transfers)	423 980	476 783	455 697	437 024	8%	4%
Expenditure By Type						
Employee related costs	127 202	134 149	130 473	146 968	-10%	-12.64%
Remuneration of councillors	22 874	25 070	24 291	23 662	6%	3%
Debt impairment	74 839	53 421	55 000	47 752	11%	13%
Depreciation & asset impairment	53 654	51 181	51 181	54 178	-6%	-6%
Finance charges	281	2 500	2 900	2 797	-12%	4%
Bulk purchases	68 602	80 000	70 000	73 727	7.84%	-5.32%
Other materials	9 806	17 093	8 829	12 552	27%	-42.18%
Contracted services	67 951	60 020	59 841	69 384	-16%	-16%
Transfers and subsidies	841	4 404	3 580	2 483	44%	31%
Other expenditure	93 908	43 468	43 074	43 614	0%	-1%
Loss on disposal of PPE	1 470	_	_	_	_	_
Total Expenditure	521 428	471 306	449 169	477 117	-1%	-6%
Surplus/(Deficit)	(97 448)	5 477	6 528	(40 092)		
Transfers and subsidies - capital (monetary allocation	97 901	63 830	94 050	70 766	1	
Surplus/(Deficit) after capital transfers & contribution	453	69 307	100 578	30 674		
Taxation	-	_	_	_		
Surplus/(Deficit) after taxation	453	69 307	100 578	30 674		
Surplus/(Deficit) attributable to municipality	453	69 307	100 578	30 674		
Surplus/ (Deficit) for the year	453	69 307	100 578	30 674	1	

	2017/18		Budget Year 2018/19				
Description	Audited	Original	Adjusted	YearTD	Full Year		
	Outcome	Budget	Budget	actual	Forecast		
ASSETS							
Current assets							
Cash	6 194	2 457	8 691	12 339	8 691		
Call investment deposits	_	15 582	15 582	11 838	15 582		
Consumer debtors	24 953	40 483	40 483	28 840	40 483		
Other debtors	30 866	58 923	58 924	47 417	58 924		
Current portion of long-term receivables	_		_	_	_		
Inventory	3 328	3 400	3 400	6 245	3 400		
Total current assets	65 342	120 845	127 079	106 679	127 079		
Non current assets							
Long-term receivables				_	_		
Investments				_	_		
Investment property	53 739	53 728	53 728	58 240	53 728		
Investments in Associate		_		_			
Property, plant and equipment	952 317	1 016 632	1 016 632	999 144	1 016 632		
Agricultural	_	_	_	_			
Biological	_	_	_	_			
Intangible	85	291	291	39	291		
Other non-current assets	12 706	12 841	12 841	13 539	12 841		
Total non current assets	1 018 848	1 083 492	1 083 492	1 070 962	1 083 492		
TOTAL ASSETS	1 084 189	1 204 337	1 210 572	1 177 641	1 210 572		
LIABILITIES							
Current liabilities							
Bank overdraft							
Borrowing	_	10 000	6 811	9 624	6 811		
Consumer deposits	5 249	5 260	5 260	5 383	5 260		
Trade and other payables	81 839	52 466	52 466	113 764	52 466		
Provisions	4 251	5 412	2 412	3 762	2 412		
Total current liabilities	91 339	73 138	66 949	132 534	66 949		
Non current liabilities							
Borrowing	_	30 677	23 240	13 469	23 240		
Provisions	93 955	85 952	85 952	94 152	85 952		
Total non current liabilities	93 955	116 629	109 192	107 621	109 192		
TOTAL LIABILITIES	185 294	189 767	176 141	240 155	176 141		
NET ASSETS	898 896	1 014 570	1 034 431	937 486	1 034 431		
COMMUNITY WEALTH/EQUITY							
Accumulated Surplus/(Deficit)	898 896	1 014 570	1 034 431	937 486	1 034 431		
Reserves	_	_		_	_		
TOTAL COMMUNITY WEALTH/EQUITY	898 896	1 014 570	1 034 431	937 486	1 034 431		

COMMENT ON FINANCIAL PERFORMANCE

Revenue

Property rates

The original budget for property rates for 2018/19 financial year was R36, 650 million which was adjusted downwards to R33, 010 million and the actual revenue billed is R32, 756 million. This gave rise to an unfavourable variance of 11% and 1% respective on original budget and adjusted budget.

Service charges

This is made up of service charges for electricity and refuse removal and the original budget thereof was R101, 546 million that was adjusted downwards to R89, 925 million and the actual revenue generated was R82, 962 million that reflects a 81,70% and 92,26% unfavourable variance respectively on both original budget and adjusted budget.

Investment revenue

The investment revenue is mainly interest earned on the external investments that the municipality has made throughout the financial year. Interest on investments budget was adjusted downwards to R2, 800 due to under performance in the first few months of the financial year, and this resulted in the actual interest earned exceeding the adjusted budget by 5,93%. The performance of this revenue line item reflects an improved investment practice of the municipality.

Transfer recognized - operational

This is revenue realized from both conditional and unconditional operating grants and subsidies including equitable share. The results show full spending of both conditional and unconditional grants and with regards to conditional grants, all grants were spent in line with the conditions of the respective grants.

Other Income

The over performance of other revenue is attributed to revenue from clearance certificates and advertisement boards. This revenue is hard to accurately project due to its dependency on the rate of consumers who turn up for those revenue related activities, and hence the inconsistencies between the budget and actuals thereof. The adjusted budget was slightly close to the actual revenue received.

Expenditure

Employee related cost

The over performance of employee related cost is as a result of classification of remuneration of ward committee members that according to GRAP is part of employee related cost and in terms of mSCOA is part of general expenses. In terms of the financial statements presentation, the line item is classified as employee related cost yet the budget is sitting under general expenses. In addition, the over performance has partially resulted from actuarial gains and losses as well as other actuary related expenses that were not incorporated in the budget particularly on original budget. There is overspending of 12,64% based on the adjusted budget.

Remuneration of Councillors

Remuneration of Councillors relates to salaries of Public Office Bearers and the original budget thereof was R25, 070 million that was adjusted downwards to R24, 291 million and the actual expenditure incurred amounted to R23, 662 million. The increase from 2017/18 to 2018/19 financial year expenditure is as a result of implementation of upper limits.

Depreciation and asset impairment

Provision was made in the budget for capital asset depreciation and impairment and the budget thereof was R51, 181 million and it was reduced from the 2017/18 actuals, due to the disposals planned to be incurred in 2018/19, however number of assets that were not included in the asset register were included; some assets were incorrectly valued and donated assets no accounted for and this resulted in depreciation and assets impairment increasing from R51, 181 million to R54, 178 million and also had a negative impact on unauthorised expenditure.

Materials and bulk purchases

This line item was mainly for purchase of electricity. The bulk purchase expenditure was within the approved budget thereof and this gave rise to a favourable variance of 7, 84% and the adjustment budget was slightly unfavarable with the variance of 5, 32%. Other materials mainly relate to materials and supplies relating to both repairs and maintenance and cleaning materials. The actual expenditure thereof is higher than the adjustment budget by variance of 42.18%.

Transfers and grants - expenditure

Transfers and grants refer to subsidies made to indigent and pensioners consumers, external bursaries awarded, and medical aid contributions made to pensioners who are former employees of the municipality. The subsidies were done in the form of special rebates on property rates and free basic electricity.

The budget provision still appears to be too little in light of Equitable share allocation that amounted to R237, 506 million since this is the source of funding thereof. The number of registered indigents is still little and hence the underspending of R1, 097 million of the budget allocated for this subsidy.

Finance charges

Finance charges is mainly interest on finance lease and this was informed by the amortisation schedule thereof. The original budget thereof was R2, 500 million the budget was later revised and led to upward adjustment to R2, 900 million. The actual expenditure incurred was R2.797.

Other expenditure

Other expenditure line item includes items such as debt impairment; contracted services; lease rentals on operating lease; loss on disposal of property, plant and equipment as well as general expenses. The actual expenditure is higher as compared to 2017/18 financial year actuals and this is attributed to debt impairment of traffic fines; contracted services and leases.

5.2	GRANTS

	2017/18		Budget Year 2018/19					
Description	Audited	Original	Adjusted		YearTD	Budget	Adjustme	
	Outcome	Budget	Budget	YearTD actual	budget	original	nt Budget	
R thousands						%	%	
EXPENDITURE								
Operating expenditure of Transfers and Grants								
National Government:	226 163 000	240 283 153	240 283 157	240 283 153	240 283 153	100%	100%	
Local Government Equitable Share	223 019 000	237 511 153	237 511 153	237 511 153	237 511 153	100%	100%	
Finance Management	1 700 000	1 770 000	1 770 004	1 770 000	1 770 000	100%	100%	
EPWP Incentive	1 444 000	1 002 000	1 002 000	1 002 000	1 002 000	100%	100%	
Total operating expenditure of Transfers and Grants:	226 163 000	240 283 153	240 283 157	240 283 153	240 283 153	100%	100%	

COMMENT ON OPERATING TRANSFERS AND GRANTS:

All grants gazetted for 2017/18 financial year were received and cognizance should be taken that the above table does not include capital grants. The total amount received on operational grants amounted to R240, 283 during

the 2018/19 financial year. All grants were received from national sphere of government and nothing was gazetted to be received from the provincial government and the district municipality and/or any other source.

COMMENT ON CONDITIONAL GRANTS AND GRANTS RECEIVED FROM OTHER SOURCES:

No grants were received from other sources.

5.3 ASSET MANAGEMENT

	2017/18	2017/18 Budget Year 2018/19				
Description	a disa a d	Outstand	A discount		Durdent	A disease a
	Audited	Original	Adjusted		Budget	Adjustme
	Outcome	Budget	Budget	YearTD actual	original	nt Budget
R thousands					%	%
Repairs and Maintenance	12 304 962	17 093 456	8 908 782	15 839 277	93%	178%
Depreciation and asset impairment	53 448 631	51 180 556	51 180 598	54 138 249	106%	106%
Renewal of existing assets	42 569 456	34 071 304	41 465 765	35 017 880	103%	84%
Asset register summary (WDV)	951 854 000	1 070 651 027	1 016 922 723	999 314 468	93%	98%

COMMENT ON ASSET MANAGEMENT:

The actual asset register value for 2017/18 is R951, 854 million and the original budget thereof was R1, 070 billion that was adjusted down to R1, 016 billion during the adjustments budget. Taking the actual book value as at end of 2018/19 financial year of R999, 314 million, and the asset register value had increased and this attributed to high spending on capital budget and assets that were not included in the register and incorrectly valued in the previous financial years that are now recorded in the register.

The additional assets that were recognized resulted in increase on depreciation and asset impairment of R2, 957 million. Cognizance should be taken that this from budget point of view is a non-cash item (i.e. the movement did not have cash flow implication) and as a result it is pure financial accounting transaction.

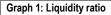
In addition, capital expenditure (renewal of existing assets) amounting to R35, 017 million and repairs and maintenance amounting to R15,837 million was incurred during the 2018/19 financial year.

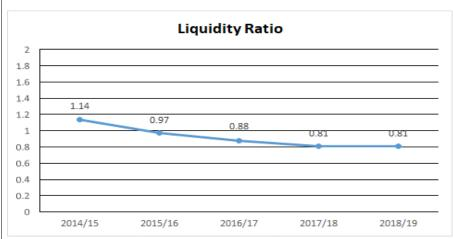
	2017/18	Budget Year 2018/19				
Description						
	Audited	Original	Adjusted		Budget	Adjustme
	Outcome	Budget	Budget	YearTD actual	original	nt Budget
R thousands					%	%
Repairs and Maintenance	12 304 962	17 093 456	8 908 782	15 839 277	93%	178%

COMMENT ON REPAIR AND MAINTENANCE EXPENDITURE:

The repairs and maintenance budget represent 92, 66% of the total original budget and 177, 79% of the adjusted budget and in terms of the actual expenditure, the spending represent 3, 32% of the total operating expenditure incurred for 2018/19 financial year. A total of R15, 839 million was spent, reflecting an underspending variance of 7% based on original budget and over-spending variance 77, 79% based on adjusted budget.

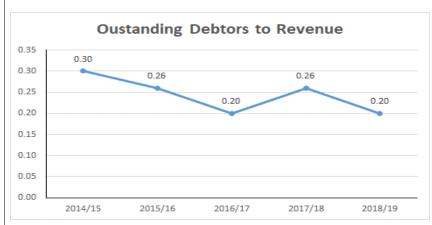
5.4 FINANCIAL RATIOS BASED ON KEY PERFORMANCE INDICATORS





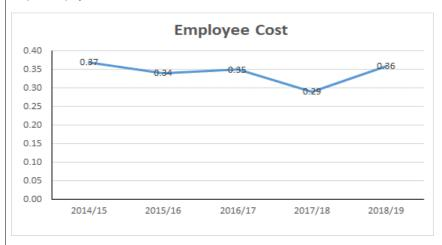
Liquidity Ratio – Measures the municipality's ability to pay its bills, and is calculated by dividing the monetary assets by the municipality's current liabilities. A higher ratio is better; however, the graph portrays a picture that shows a staggering liquidity ratio for 2018/19 financial year since the ratio is less than 1. This is attributed to high amount of invoices that were paid at year end using accruals.

Graph 2: Outstanding Debtors to revenue



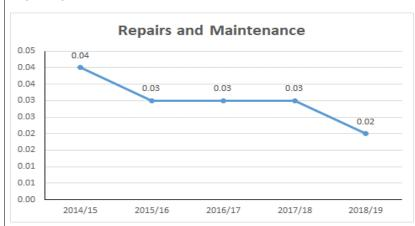
Outstanding Service Debtors to Revenue - Measures how much money is still owed by the community for electricity, waste removal and other services, compared to how much money has been paid for these services. It is calculated by dividing the total outstanding debtors, by the total annual revenue thereof. A lower score is better. The graph shows that the municipality has a ratio of 0.20 outstanding debtors that has slightly decreased by 0.06 when compared to 2017/18 ratio.





Employee related cost ratio measures what portion of revenue was spent on paying employee costs. It is calculated by dividing the total employee cost by the difference between total revenue and capital revenue

Graph 4: Repairs and maintenance



Repairs and Maintenance - This represent the proportion of operating expenditure spent, and is calculated by dividing the total repairs and maintenance by total revenue excluding capital revenue.

COMMENT ON FINANCIAL RATIOS:

The municipality is still facing a challenge of achieving 8% threshold of operating expenditure for repairs and maintenance. Liquidity ratio is negatively affected by invoiced that are paid accruals at year end since the magnitude thereof was too high in 2018/19 financial year as those invoices are treated as current liabilities. The municipality is in a process of implementing cost containment measures as documented in the National Treasury Instruction letter number 03 and this will result in improved liquidity ratio and in addition, it will do away with unnecessary expenditure.

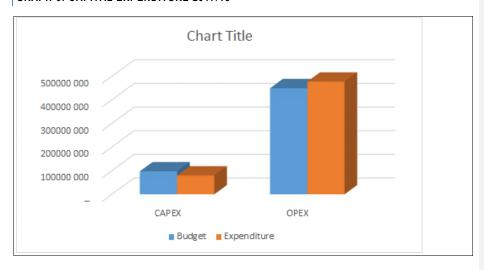
COMPONENT B: SPENDING AGAINST CAPITAL BUDGET

INTRODUCTION TO SPENDING AGAINST CAPITAL BUDGET

Capital expenditure relates mainly to projects and/or items whose outputs will result in assets that will have to be documented in the asset register. Capital expenditure is funded from grants and own revenue. Component B deals with capital spending, indicating where the funding comes from and whether the Municipality is able to spend the available funding as planned. In this component, it is important to indicate the different sources of funding as well as how these funds are spent.

5.5 CAPITAL EXPENDITURE

GRAPH 5: CAPITAL EXPENDITURE 2017/18



5.6 SOURCES OF FINANCE

	2017/18	Budg	get Year 20	18/19	Variance	
Vote Description	Audited	Original	Adjusted	YearTD	Original	Adjusted
	Outcome	Budget	Budget	Actual	Budget	Budget
Funded by:						
National Government	83 864	55 504	81 841	61 536	-11%	25%
Provincial Government	_	_	_	_	_	_
District Municipality	_	_	_	_	_	_
Other transfers and grants	_	_	_	_	_	_
Transfers recognised - capital	83 864	55 504	81 841	61 536	-11%	25%
Public contributions & donations	_	_	_	_	_	_
Borrowing	_	_	_	_	_	_
Internally generated funds	23 699	20 365	15 417	18 155	11%	-18%
Total Capital Funding	107 563	75 869	97 258	79 690	-5%	18%
Capital Expenditure						
Roads, pavement and bridges	84 672	55 854	75 023	63 909	-14%	15%
Electricity	12 946	10 868	13 487	8 647	20%	36%
Landfill site	_	3 000	1 600	1 234	59%	23%
Other Assets	_	278	278	620	-123%	-123%
Cemeteries/Crematoria	_	522	522	_	100%	100%
Computer Equipment	749	500	1 000	594	-19%	41%
Furniture and Office Equipment	362	400	400	183	54%	54%
Municipal Offices	_	4 447	4 947	4 503	-1%	9%
Sport and recreation	8 834	_	-	_	_	_
Total Capital Expenditure - Functional Classificati	107 563	75 869	97 258	79 690	-5%	18%
Roads, pavement and bridges	78.72%	73.62%	77.14%	80.20%		
Electricity	12.04%	14.32%	13.87%	10.85%		
Landfill site	0.00%	3.95%	1.65%	1.55%		
Other Assets	0.00%	0.37%	0.29%	0.78%		
Cemeteries/Crematoria	0.00%	0.69%	0.54%	0.00%		
Computer Equipment	0.70%	0.66%	1.03%	0.75%		
Furniture and Office Equipment	0.34%	0.53%	0.41%	0.23%		
Municipal Offices	0.00%	5.86%	5.09%	5.65%		
Sport and recreation	8.21%	0.00%	0.00%	0.00%		

COMMENT ON SOURCES OF FUNDING:

The original capital budget for 2018/19 financial year was R75, 869 million that was adjusted upward to R97, 258 million. The actual expenditure is R79, 690 million and this reflects an under-spending variance of 18,06% and this under spending was on grants funded and internally funded projects.

Funding of capital budget:

Original budget: R55, 504 million was funded by grants and R20, 365 million was funded internally Adjusted budget: R81, 841 million was funded by grants and R15, 417 million was funded internally Actual expenditure: R61, 536 million was funded by grants and R18, 155 million was funded internally

5.7 CAPITAL SPENDING ON FIVE LARGEST PROJECTS

Capital Expenditure on Five Largest Projects*

D	,	n	n	n

		R'000 Current Year	Variance Current Year		
Name of Project	Original Budget	Adjustment Budget	Actual Expenditur e	Original Variance (%)	Adjustment Variance (%)
A – kgaphamadi Bus Route	17,942	19,942	19,926		100%
B – Laersdrift Bus Road	7,000	16,515	15,039		91%
C – Kgoshi Mathebe, Matsepe and Makgopheng Ring Road	9,000		8,994		100%
D – Mpheleng Bus Route	9,750		9,748		100%
E - Naganeng Bus Road	10,140	6.625	6,625		100%

Name of Project - A	Kgaphamadi Bus Route
Objective of Project	Reduction in the level of service delivery backlogs
Delays	Slow progress on site, community outcry i.e non-payment of subcontractors
Future Challenges	Constant project stoppages
Anticipated citizen benefits	Easy access to services

Name of Project - B	Laersdrift Bus Road
Objective of Project	Reduction in the level of service delivery backlogs
	Slow progress on site, delays in approving the designs for R555 intersection by
Delays	SANRAL
Future Challenges	None
Anticipated citizen benefits	Easy access to services

Name of Project - C	Kgoshi Mathebe, Matsepe and Makgopheng Ring Road
Objective of Project	Reduction in the level of service delivery backlogs
Delays	None
Future Challenges	None
Anticipated citizen benefits	Easy access to services

Name of Project - D	Mpheleng Bus Route
Objective of Project	Reduction in the level of service delivery backlogs
Delays	None
Future Challenges	None
Anticipated citizen benefits	Easy access to services

Name of Project - E	Naganeng Bus Road
Objective of Project	Reduction in the level of service delivery backlogs
Delays	None
Future Challenges	None
Anticipated citizen benefits	Easy access to services

COMMENT ON CAPITAL PROJECTS:

During 2018/19 Financial Year, the Municipality received a Total Allocation of **R61 832 000.00 (R53 832 000.00 + R8 000 000.00)** of MIG grant inclusive of the additional fund. A total of five (5) projects were implemented, of which all were roads projects. As at end of the financial year, only three projects were completed and one was a multi-year project that continued into 2019/20 FY. One of the fifth project was rolled over with the approved amount of **R 1.5 million**, and is anticipated to be completed by end of December 2019.

5.8 BASIC SERVICE AND INFRASTRUCTURE BACKLOGS - OVERVIEW

INTRODUCTION TO BASIC SERVICE AND INFRASTRUCTURE BACKLOGS

There is still huge backlog in terms of Basic Infrastructure that is Water and Sanitation which is implemented at District level. The backlog for Electricity is only 4.%.

Service Backlogs as at 30 June 2019						
	Hous	eholds (HHs)				
*Service level above minimum **Service level below minimum						
	stand	standard		rd		
	No HHs	% HHs	No HHs	% HHs		
Electricity	66 330	95.3%	3112	4.7 %		
Waste management	66 330	0%	66 330	16.5		
Housing						
% HHs are the service above	ve/below minimum standar	d as a proportion of	f total HHs. 'Housing' ref	ers to * formal and		

** informal settlements.

COMMENT ON BACKLOGS:

There is a minor backlog in terms of electricity only 4% backlog has been identified with regards to households that do not have access to basic electricity. This backlog is due to expansion of the existing villages.

Roads and storm water as key function of the municipality is being implemented by MIG funds and own funding. The municipality has a serious backlog on roads and storm water and has challenges of resources and lack of

funding to enable them to deal with the backlog. The identified backlog of unsurfaced roads and storm water controls is up to 92% on the municipal road networks.

The municipality has a program for re-gravelling and blading of internal roads for accessibility to reduce the backlog. The machinery is stationed at satellite offices and there is a register for the rotation of those machinery to different wards. There has been an improvement on accessibility of internal roads.

		Adjustment	Actual	Variance	Major	
Details		Budget		Original Budget	Adjustment Budget	conditions applied by donor (continue below if necessary)
Infrastructure - Road transport						
Roads, Pavements & Bridges	R53,832	R61,832	R60,331	(R6,499)	1,500	Prioritize residential infrastructure for roads and sports facilities
Storm water	R0	R0	R0	R0	R0	
Infrastructure - Electricity						
Generation	R0	R0	R0	R0	R0	
Street Lighting	R0	R0	R0	R0	R0	
Infrastructure - Other						
Transportation	R0	R0	R0	R0	R0	
Gas	R0	R0	R0	R0	R0	
Other Specify:						
Sports - Outdoor	R0	R0	R0	R0	R0	
Street Parking	R0	R0	R0	R0	R0	
Waste Management	R0	R0	R0	R0	R0	
Total	R53,832	R61,832	R60,331	(R6,499)	1,500	

COMPONENT C: CASH FLOW MANAGEMENT AND INVESTMENTS

INTRODUCTION TO CASH FLOW MANAGEMENT AND INVESTMENTS

The cash flow outcome presents the actual revenue and actual payments made during the year under review. Actual revenue realized should be differentiated from revenue billed because revenue billed does not portray the holistic financial position and performance of the municipality.

As a result, the cash flow outcome is presented on cash basis as opposed accrual basis of accounting.

Cash and cash equivalent of the municipality is made up of cash in the primary and all the short term investment.

Cash and cash equivalent of the municipality is made up of cash in the primary and all the short term investment.

	2017/18		Budget Ye	Budget Year 2018/19		
Description	Audited	Original	Adjusted	Monthly	YearTD	
	Outcome	Budget	Budget	Actual	Actual	
CASH FLOW FROM OPERATING ACTIVITIES						
Receipts						
Property rates	20 409	28 587	20 797	1 827	27 132	
Service charges	68 403	89 922	80 709	4 224	88 126	
Other revenue	14 831	18 225	18 724	1 741	4 469	
Government - operating	226 165	245 278	245 278	_	245 283	
Government - capital	97 899	63 830	93 601	_	93 601	
Interest	12 621	4 632	4 170	209	2 707	
Dividends	_	-	_	_	_	
Payments						
Suppliers and employees	(343 186)	(359 801)	(336 508)	(15 058)	(356 478	
Finance charges	(281)	(2 500)	(2 900)	(76)	(2 79	
Transfers and Grants	(841)	(4 404)	(3 580)	(86)	(2 483	
NET CASH FROM/(USED) OPERATING ACTIVITIE	96 019	83 769	120 291	(7 219)	99 560	
CASH FLOWS FROM INVESTING ACTIVITIES						
Receipts						
Proceeds on disposal of PPE	2 400	2 000	2 000	_	2 839	
Decrease (Increase) in non-current debtors		2 000	_	_	_	
Decrease (increase) other non-current receivables	_	_		_	_	
Decrease (increase) in non-current investments		_		_	_	
Payments						
Capital assets	(106 372)	(75 869)	(97 572)	(7 990)	(76 437	
NET CASH FROM/(USED) INVESTING ACTIVITIES	(103 972)	(71 869)	(95 572)	(7 990)	(73 598	
CASH FLOWS FROM FINANCING ACTIVITIES						
Receipts						
Short term loans		-			-	
Borrowing long term/refinancing		-		_	-	
Increase (decrease) in consumer deposits	_	171	171	(603)	833	
Payments						
Repayment of borrowing	(6 900)	(10 000)	(6 811)	(751)	(8 843	
NET CASH FROM/(USED) FINANCING ACTIVITIES	(6 900)	(9 829)	(6 640)	(1 354)	(8 010	
NET INCREASE/ (DECREASE) IN CASH HELD	(14 854)	2 071	18 079	(16 562)	17 952	
Cash/cash equivalents at beginning:	21 048	15 968	6 194		6 225	
Cash/cash equivalents at month/year end:	6 194	18 039	24 273		24 177	

COMMENT ON CASH-FLOW OUTCOMES:

Cash and cash equivalent at the beginning of the financial year was R15, 968 million and when comparing this to the cash and cash equivalent as at end of 2018/19 financial year, the results reflects a increase in cash and cash equivalent of R2, 071 million and this portrays a negative picture about cash management of the municipality and this is supported by unfavourable liquidity ratio. Cognizance should be taken that the municipality is still dependent on grants since a major portion of revenue realized is made up of transfer recognized (both operating and capital).

5.10 BORROWING AND INVESTMENTS

INTRODUCTION TO BORROWING AND INVESTMENTS

Actual Borrowings 2016/17-2018/19							
R'000							
Instrument	2016/17	2017/18	2018/19				
<u>Municipality</u>							
Long-term loans (annuity/reducing balance)	-	-	-				
Long-term loans (non-annuity)	-	-	-				
Local registered stock	-	-	-				
Instalment credit	-	-	-				
Financial leases	6.900	0	30,050				
PPP liabilities	-	-	-				
Finance granted by cap equipment supplier	-	-	-				
Marketable bonds	-	-	-				
Non-marketable bonds	-	-	-				
Bankers acceptances	-	-	-				
Financial derivatives	-	-	-				
Other securities	-	-	-				
Municipal Total	6,900	0	30,050				
Municipal Entities	-	-	-				
Long-term Loans (annuity/reducing balance)	-	-	-				
Long-term Loans (non-annuity)	-	-	-				
Local registered stock	-	-	-				
Instalment credit	-	-	-				
Financial leases	-	-	-				
PPP liabilities	-	-	-				
Finance granted by cap equipment supplier	-	-	-				
Marketable bonds	-	-	-				
Non-Marketable bonds	-	-	-				
Bankers acceptances	-	-	-				
Financial derivatives	-	-	-				
Other Securities	-	-	-				
Entities Total	-	-	-				

Municipal and Entity Investments 2016/17 – 2018/19					
R'000					
Investment time	2016/17	2017/18	2018/19		
Investment type		Actual	Actual		
Municipality					
Securities - national government	-	-	-		
Listed corporate bonds	-	-	-		
Deposits –bank	15,631	0	11 837		
Deposits -public investment commissioners	-	_	_		

Deposits -corporation for public deposits	l –	_	l –
Bankers' acceptance certificates	_	_	_
Negotiable certificates of deposit - Banks	_	_	_
Guaranteed endowment policies (sinking)	-	_	_
Repurchase agreements - Banks	-	_	_
Municipal bonds	-	_	-
Other	-	_	_
Municipal Entities			
Securities - National government	-	_	_
Listed corporate bonds	-	_	_
Deposits – Bank	-	_	_
Deposits - Public Investment Commissioners	-	-	-
Deposits - Corporation for Public Deposits	-	_	_
Bankers' acceptance certificates	-	-	-
Negotiable certificates of deposit- Banks	-	-	-
Guaranteed endowment policies (sinking)	-	-	_
Repurchase agreements – Banks	-	-	_
Municipal bonds	-	_	_
Other	_	_	_
Entities Sub-Total	15,631	0	11,837
Consolidated Total:	15,631	0	11,837

COMMENT ON BORROWING AND INVESTMENTS:

The municipality had borrowing in the form of finance lease for heavy machinery and equipment amounting to as R30, 050 million at end of 2018/19 financial year.

The closing balance on investments was R11, 837 for the financial year.

5.11 PUBLIC-PRIVATE PARTNERSHIPS

PUBLIC-PRIVATE PARTNERSHIPS

Not applicable

COMPONENT D: OTHER FINANCIAL MATTERS

5.12 SUPPLY CHAIN MANAGEMENT

SUPPLY CHAIN MANAGEMENT

The financial statements for the 2018/19 financial year presents an irregular expenditure of R167, 142 million as opening balance and during the year irregular expenditure amounting to R49, 832 million was incurred. This leaves the municipality with overall irregular expenditure of R216, 975 million that emanated from procurement of goods and services without fully following the supply chain management processes. For 2018/19 financial year none of the year to date irregular expenditure was written off by Council of the municipality.

The municipality has implemented central supplier database that has been rolled out by National Treasury with the intention of maintaining a database of organisations, institutions and individuals who can provide goods and services to government institutions. This database serves as the single source of key supplier information for

organs of state and it provides consolidated, accurate, up-to date, complete and verified supplier information to procuring organs of state.

5.13 GRAP COMPLIANCE

GRAP provides the rules and principles by which municipalities are required to abide by in preparing the financial statements. Successful GRAP compliance and implementation will ensure that municipal accounts are transparent, comparable and more informative to the users of the financial statement.

Elias Motsoaledi local municipality was audited on annual financial statements that were prepared using mSCOA trial balance and general ledger that were GRAP compliant.

5.14 Service provider's performance

Project Name	2018/2019 budget	Challenges (any signs of poor performance)	Mitigations (any warning given to the service provider)	Name of Consultant / Contractor	Assessment Rating or comments	Construction Tender Awarded to
Kgapahamadi construction of bus	R19,942,000.00	The progress on	Weekly	Sky High Consulting	4	
route, bridge and storm water control PH1E		site is proceeding at a slower pace	intervention meetings to monitor the progress	Engineers Sihle Civil and Project Development	4	
Construction of Laersdrift bus road PH1B	R16,515,084.13	Contractor's progress is very	The contractor was requested to	Dikgabo Consulting Engineers	4	
		slow	submit the revised programme of works with extension of time and catch-up plan	Mothakge Phadima Construction	4	
Kgoshi Mathebe, Matsepe and Makgopheng construction of ring road	R9,000,000.00	None	None	Tlou Integrated Tech	5	
and storm water control				Moleleki A Tlala Transport and Projects	5	
Mpheleng construction of bus route and storm water contro PH1D	R9,750,000.00	None	None	Munei Consulting and Project Managers	5	
				Maditsi Jan Construction and Projects	5	
Naganeng construction of bus road	R6,624,915.87	None	None	Dolmen Engineers	5	
				Sihle Civil and Project Develoment	5	
Development of Fleet centre PH2	R5,881,377.04	None	None	Dikgabo Consulting Engineers	5	

				Shatadi Developers	5	
Groblersdal Roads and Streets	R4,420,005.45	None	None	Kgwadi ya Madiba	5	
Rehabilitation of Ramogwerane to Nkadimeng Road	R1,725,000.00	None	None	Kgwadi ya Madiba	5	
Construction of Nyakoroane Road	R1,500,002.00	None	None	Kgwadi ya Madiba	5	
Upgrading of Groblersdal Landfill Site	R1,650,000.00	None	None	Moribo / Maditsi JV	5	
Energy Efficiency and Demand Site Management	R5,000,000.00	None	None	Xsemble	5	
Electrification of Makaepea	R3,300.000.00	None	None	NSK Electrical and Construction Managers Lefhumo Lwa Barema Trading	5	
Electrification of Masakaneng	R3,344,000.00	None	None	NSK Electrical and Construction Managers KF Phetla Projects	5	
Electrification of Tambo	R3,344,000.00	None	None	NSK Electrical and Construction Managers Lefhumo Lwa Barema	5	
				Trading		
Printing Services	As per the contract rates	None	None		4	n/a
Printing Services	As per the contract rates	None	None		4	n/a
Investigation Support to MPAC		None	None	KEP Consulting	4	n/a
Investigation Support to MPAC		None	None	Makanaka Risk & Advisory	4	n/a

Investigation Support to MPAC		None	None	RCA & Company	4	n/a
Develop Land Use Scheme status quo analysis	R500 000. 00	None	O B Media Solutions	Nhlase Development Consultants	3	n/a
Site Demarcations at 'Kgoshi' Matsepe traditional area	R500 000	None	KEP Consulting	Pfukani Kusile Consulting	3	n/a
Site Demarcations at 'Kgoshi' Mahlangu traditional area	R500 000	None	Makanaka Risk & Advisory	Mok Development Consultants	3	n/a
Subdivision of Residential Ervens in Roossenekal	R350 000	None	None	Black Dot Property Consultants	3	n/a
Outdoor advertising	n/a	Yes	Notified about displeasure of service and requested a performance report	DirectoSign	1	n/a
Server, network maintenance and support	R2, 730, 698	No skill transfer	Service provider was engaged to implement skills transfer	РМН	3	n/a
Microsoft software licensing	R 924 911	Submission of invoice in dollars	Continuous engagement with National / Provincial Treasury	Microsoft	3	n/a
Maintenance of telephone management system	R2, 738, 597	Budget management system was not properly functional	The system was fixed to the extent that it is now properly functional	MHOFU	4	n/a
Bulk printing maintenance and support	R788, 314	Undesirably slow turnaround time in providing	Continuous engagement with service provider	Canon Masakhane	1	n/a

		maintenance, repair & support				
Supply & delivery of computer hardware devices	R800,000	Delivery of goods & services behind scheduled time	Continuous engagement with service provider i.e. 16/07/2018	Moagi Technologies	1	n/a
Website maintenance and support	Finance (BTO) to provide details	None	None	SITA	4	n/a
Supply, installation, fault finding and repairs of air conditioners for	Finance (BTO) to provide details	None	None	Maditsi Jan Construction and Projects	3	n/a
Munsoft Consultants	R6 440 000 pa	None	None	Munsoft	3	n/a
Printing of statements [Expired]	R288 000 pa	None	None	CAB Holdings	3	n/a
Asset Management	R4 700 000 pa	None	None	Market Demand	3	n/a
Financial system	R 120 000 pa	None	None	Caseware	3	n/a
Valuation services	R144 000 pa	None	None	UNIQUECO	3	n/a
Financial services	Bank charges	None	None	Nedbank	3	n/a
Payment service [Expired]	R4.72 per transaction	None	None	Pay@	3	n/a
Data Validations [Expired]	R540 000 pa	None	None	Cross Check	3	n/a
Payroll services	R98 000 pa	None	None	VIP	3	n/a
Selema Plant Hire /Mashumi Construction supply JV	2 622 000.00	None	None	Mr Sihlangu	3	n/a
Selema Plant Hire Construction	320 000.00 pm	None	None	Mr Bill Ramonyai	3	n/a
Rating description						
Poor Performance	1					

Fair Performance	2			
Good Performance	3			
Excellent Performance	4			
Outstanding Performance	5			

CHAPTER 6 AUDITOR-GENERAL AUDIT FINDINGS

COMPONENT A: AUDITOR GENERAL OPINION OF FINANCIAL STATEMENT

COMPONENT B:

AUDITOR GENERAL'S OPINION 2018/2019

6.2 AUDITOR GENERAL'S REPORT 2018/2019

Auditor – General's Report on Financial Performance 2018/2019		
Audit Report Status*:	Qualified opinion	

Non- Compliance Issues	Remedial Action Taken
As stipulated in the AGSA report	Audit action plan developed

Auditor-General's Report on Service Delivery Performance 2018/2019		
Audit Report Status:	Unqualified opinion	

Non-Compliance Issues	Remedial Action Taken
As stipulated in the AGSA report	Qualified opinion

6.3 MUNICIPAL MANAGER AND CHIEF FINANCIAL OFFICER'S COMMENTS:

In terms of section 126(1) of the MFMA the Accounting Officer of a municipality must:

"Prepare the annual financial statements of the municipality and, within two months after the end of the financial year to which those statements relate, submit the statements to the Auditor-General for auditing;"

The financial statement as on 30 June 2019 of the municipality was submitted to the Auditor General on the 30^{th} August 2019.

In terms of section 126(3)(a)(b) of the MFMA the Auditor General must:

"Audit those financial statements; and submit an audit report on those statements to the Accounting Officer of the municipality or entity within three months of receipt of the statements."

The Audit report for 2018/2019 was submitted to the Accounting Officer on 30 November 2019

The financial statements as on 30 June 2019 of the municipality was submitted within two months of the financial year end to the Auditor General on the Auditor General on the 30th August 2019.

The municipality has received a Qualified Audit opinion for the financial year ended 30 June 2019.

Council take note of the contents in the Auditor General report and Audit Action Plan developed to address issues raised by AGSA and the Annual Financial Statements.

6.4 AUDIT COMMITTEE COMMENTS:

The Audit Committee of the municipality has considered the Auditor General of South Africa (AGSA) report at a special meeting held with AGSA on 29 November 2019. The report showed a regress with the 2018/2019 audit outcome which was evidenced by a qualified audit opinion as compared to an unqualified audit opinion from the previous 2017/2018 financial year. The Audit Committee expressed their unhappiness to the municipality's management with regard to regress in the audit opinion. The Committee advised that management should develop an adequate Action Plan to address the findings which have been highlighted in the audit report as these may create problems in the upcoming audits if not attended to. The Audit Committee requested that management should put reasonable measures in place to ensure that there is no further regression from the current audit opinion, instead further improvement is expected in the future years.

AUDIT ACTION PLAN

FINANCIAL YEAR	2018/2019
Municipality Name	Elias Motsoaledi Local Municipality
Audit Opinion	Qualified
Reporting Period	2018/2019

Report of the auditor general to Limpopo Provincial Legislature and the council of the Elias Motsoaledi Local Municipality Report on the audit of the financial statements Qualified Opinion

- 1. I have audited the financial statements of the Elias Motsoaledi Local Municipality set out on pages to xx -xx which comprise the statement of financial position as at 30 June 2019, the statement of financial performance, statement of changes in net assets and cash flow statement and the statement of comparison of budget information with actual information for the year then ended, as well as the notes to the financial statements, including a summary of significant accounting policies.
- 2. In my opinion, except for the effects of the matters described in the basis for qualified opinion section of my report, the financial statements present fairly, in all material respects the financial position of the Elias Motsoaledi Local Municipality as at 30 June 2019, and its financial performance and cash flows for the year then ended in accordance with accordance with South African standard of Generally Recognised Accounting Practice (SA Standards of GRAP) and the requirements of the Municipal Finance Management Act of South Africa (Act No. 56 of 2003) (MFMA) and Division of Revenue Act of South Africa, 2018 (Act No.1 of 2018) (DoRA).

Basis for qualified opinion Property plant and equipment

- 3. I identified a difference of R21 203 357 (2018: R23 688 449) between depreciation and the underlying records. The municipality did not reconcile the difference. Consequently, depreciation stated at R54 177 802 (2018: R53 653 958) as per the financial statements is overstated by R21 203 351 (2018: R23 688 449) and property, plant and equipment is understated by the same amount. Additionally, there was a resultant impact on surplus for the period and accumulated surplus.
- 4. I identified buildings with a carrying amount of R45 297 603 that meet the definition of Investment property in accordance with GRAP 16, *Investment property*, which was incorrectly accounted for as property, plant and equipment. Consequently, property, plant and equipment stated at R998 680 328 (2018: R952 369 603) in the financial statements is overstated by R45 297 602. I was unable to determine the full extent of the understatement of investement property stated at R58 239 775 (2018: R53 501 215). Additionally, there was a resultant impact on surplus for the period and accumulated surplus.

Finance lease obligation

5. I have identified a difference of R8 072 542 between the finance lease obligation and the underlying records. The municipality did not account for finance lease obligation in accordance with GRAP 13, *Leases*. Consequently, finance lease obligation of R23 093 165 as disclosed in note 15 to the financial statements is understated by R8 072 542 and property, plant and 2

equipment is understated by the same amount. Additionally, there was a resultant impact on surplus for the period and accumulated surplus.

Allowance for impairment

6. I identified a difference of R19 396 867 between the allowance for impairment for consumer debtors from exchange transactions and the underlying records. The municipality did not reconcile the difference. Consequently, allowance for impairment of R52 582 997 as disclosed in note 13 to the financial statements is overstated by R19 396 867 and consumer debtors from exchange transaction is understated by the same amount. Additionally, there is a resultant impact on debt impairment, VAT receivable, surplus for the period and accumulated surplus.

Landfill site provision

7. I was unable to determine the present value for the rehabilitation of landfill site due to the status of the accounting records. I was unable to confirm the provision of landfill site by alternative means. Consequently, I was unable to determine whether any adjustment was necessary to the provision for landfill site of R51 958 701 (2018: R50 958 809) as disclosed in note 18 in the financial statements. Additionally, there was an impact on surplus for the period and accumulated surplus.

Revenue from non-exchange transactions

8. The municipality incorrectly accounted for traffic fines receipt of R7 599 206 in revenue for fines, penalties and forfeits instead of reducing the receivables from non exchange transactions. Consequently, fines, penalties and forfeits is overstated by R7 599 206 and receivable from non exchange transactions is overstated by the same amount. Additionally, there was a resultant impact on the surplus for the period and accumulated surplus.

Bulk purchases

9. I was unable to obtain sufficient appropriate audit evidence for bulk purchases as the municipality did not maintain proper financial records for bulk purchases invoices before recording in the financial statements. I was unable to confirm the amount of bulk purchases by alternative means. Consequently, I was unable to determine whether any adjustments relating to bulk purchases stated at R73 726 891 in the financial statements was necessary. Additionally, there is a consequential impact on payables from exchange transaction, surplus for the period and accumulated surplus.

Cash flow statement

10. SA Standards of GRAP 2, Cash flow statements, requires that the municipality summarises the entity's operating, investing and financing activities. The municipality did not prepare and present its cash flow statement in accordance with GRAP 2 as differences were identified. Consequently, the cash flow statement was not properly prepared and presented as a result of the following:

$\hfill \square$ A difference of R5 415 886 was identified between cash generated from operation activities and the underlying records.
$\hfill \square$ A difference of R33 182 733 was identified between net cash flow from investing activities and the underlying records.

Context for the opinion

11. I conducted my audit in accordance with the International Standards on Auditing (ISAs). My responsibilities under those standards are further described in the auditor-general's responsibilities for the audit of the financial statements section of this auditor's report.

12. I am independent of the Municipality in accordance with sections 290 and 291 of the International Ethics Standards Board for Accountants' Code of ethics for professional accountants and, parts 1 and 3 of the International Ethics Standards Board for Accountants' International Code of Ethics for Professional Accountants (including International Independence Standards) (IESBA codes) as well as the ethical requirements that are relevant to my audit in South Africa. I have fulfilled my other ethical responsibilities in accordance with these requirements and the IESBA codes.

13. I believe that the audit evidence I have obtained is sufficient and appropriate to provide a basis for my qualified opinion.

Emphasis of matters

14. I draw attention to the matters below. My opinion is not modified in respect of these matters

Restatement of corresponding figures

15. As disclosed in note 41 to the financial statements, some corresponding figures for 30 June 2018 were restated as a result of errors discovered in the financial statements of the municipality at, and for the year ended, 30 June 2019

Significant uncertainties

16. With reference to note 38 of the financial statements, the municipality is currently involved in litigation with various third parties. The ultimate outcome of the matters cannot presently be determined and no provision for any liability that may result has been made in the financial statements.

Unauthorised expenditure

17. As disclosed in note 45 to the financial statements, unauthorised expenditure to the amount of R109 649 323 was incurred, as the total amount appropriated in the municipality's approved budget has been overspent.

Fruitless and wasteful expenditure

18. As disclosed in note 46 to the financial statements, fruitless and wasteful expenditure to the amount of R595 640 due to non compliance with applicable laws and regulations.

Irregular expenditure

19. As disclosed in note 47 to the financial statements, irregular expenditure to the amount of R216 975 283 was incurred due to non-compliance with applicable laws and regulations.

Material losses - electricity

20. As disclosed in note 48 to the financial statements, material electricity losses of R17 995 804 was incurred, which represents 25% of total electricity purchased.

Other matters

21. I draw attention to the matters below. My opinion is not modified in respect of these. **Unaudited supplementary schedules**

22. The supplementary schedules set out on pages xx to xx does not form part of the financial statements and is presented as additional information. I have not audited this schedule and, accordingly, I do not express an opinion thereon.

Unaudited disclosure notes

23. In terms of section 125(2)(e) of the MFMA the municipality is required to disclose particulars of non-compliance with the MFMA. This disclosure requirement did not form part of the audit of the financial statements and accordingly I do not express an opinion thereon.

Responsibilities of accounting officer for the financial statements

24. The accounting officer is responsible for the preparation and fair presentation of the financial statements in accordance with SA Standards of GRAP and the requirements of the MFMA and DoTA and for such internal control as the accounting officer determines is necessary to enable the preparation of financial statements that are free from material misstatement, whether due to fraud or error.

25. In preparing the financial statements, the accounting officer is responsible for assessing the municipality's ability to continue as a going concern, disclosing, as applicable, matters relating to going concern and using the going concern basis of accounting unless the appropriate governance structure either intends to liquidate the municipality or to cease operations, or has no realistic alternative but to do so.

Auditor-general's responsibilities for the audit of the financial statements

26. My objectives are to obtain reasonable assurance about whether the financial statements as a whole are free from material misstatement, whether due to fraud or error, and to issue an auditor's report that includes my opinion. Reasonable assurance is a high level of assurance, but is not a guarantee that an audit conducted in accordance with the ISAs will always detect a material misstatement when it exists. Misstatements can arise from fraud or error and are considered material if, individually or in aggregate, they could reasonably be expected to influence the economic decisions of users taken on the basis of these financial statements.

27. A further description of my responsibilities for the audit of the financial statements is included in the annexure to this auditor's report.

5

Report on the audit of the annual performance report Introduction and scope

28. In accordance with the Public Audit Act of South Africa, 2004 (Act No. 25 of 2004) (PAA) and the general notice issued in terms thereof, I have a responsibility to report material findings on the reported performance information against predetermined objectives for selected key performance areas presented in the annual performance report. I performed procedures to identify findings but not to gather evidence to express assurance.

29. My procedures address the reported performance information, which must be based on the approved performance planning documents of the Municipality. I have not evaluated the completeness and appropriateness of the performance indicators/ measures included in the planning documents. My procedures also did not extend to any disclosures or assertions relating to planned performance strategies and information in respect of future periods that may be included as part of the reported performance information. Accordingly, my findings do not extend to these matters.

30. I evaluated the usefulness and reliability of the reported performance information in accordance with the criteria developed from the performance management and reporting framework, as defined in the general notice, for the following selected objectives presented in the annual performance report of the municipality for the year ended 30 June 2019:

Objective Pages in the annual performance report

KPA 4: Basic services and infrastructure x

APPENDICES

APPENDIX A- COUNCILLORS, COMMITTEE ALLOCATION AND COUNCIL ATTENDANCE

Surname	Full names	full time/ Part time FT/PT	Committee Allocated	Ward and /or Party represent ed	No of council meetings held	no. of council meetings attended	No. of apologies for non-attendance	No of Absence without leave
Mphela	Mojabeng Amelia	PT	Finance. Council	ward	19	19	0	0
Phatlane	Alfred	FT	Corporate Services EXCO Council Meeting Ethics	ward	19	14	2	3
Mamakoko	Mokgohlwe Lettie	PT	Planning Council	ward	19	16	0	3
Moima	Lizzy Mahlatse	PT	Community Services Council	ward	19	16	1	2
Makweoane	Agnes Mapetle	PT	Infrastructure Council	ward	19	15	1	3
Ndlovu	Raymond Ndumiso	PT	Executive Council	ward	19	17	1	1
Phala	Magabolle Lucas	PT	MPAC: member Ethics Council	ward	19	16	1	2
Ratlou	Sefako Winter	PT	Community Services Council Rule and petition	ward	19	19	0	0
Ratau	Rose Mmapule	PT	Executive Support Council	ward	19	15	2	2
Madisa	Kgadi Francinah	PT	Planning Council	ward	19	11	5	3
Namane	Given Ranyaba	PT	Planning Council	ward	19	16	0	3
Phorotlhoe	Thabiso Andries	PT	Finance. Council	ward	19	16	0	3

Surname	Full names	full time/ Part time FT/PT	Committee Allocated	Ward and /or Party represent ed	No of council meetings held	no. of council meetings attended	No. of apologies for non-attendance	No of Absence without leave
			Rules and petitions					
Oosthuizen	Willem Nicolaas Saaiman	PT	Council Executive Support	ward	19	15	2	2
Bogopa	Botha(M)	PT	Community Services Council	ward	19	11	8	0
Mahlangu	Julia (F)	PT	Ethics Council	ward	19	11	0	0
Zulu	Ben Madolombane (M)	PT	Infrastructure Council	ward	19	14	3	2
Ratau	Tsimisi Thabiso(M)	PT	Corporate Services Council Meeting	ward	19	12	2	5
Machipa	Toudi Aron (M)	FT	Head Finance. EXCO Council	ward	19	19	0	0
Masimula	Phahlana (M)	PT	Corporate Services Council	ward	19	16	1	2
Skhosana	Waziwa Jim (M)	PT	Finance. Council	ward	19	15	1	3
Makeke	George Monnana (M)	PT	Ethics MPAC Member Council	ward	19	13	2	4
Matsepe	Motlalekgomo Maria(F)	PT	Planning council	ward	19	16	1	2
Mahlangu	Nomsa Ndazi (F)	PT	Council Executive Support	ward	19	17	0	2
Mokganyetji	Thomas Mareme (M)	PT	Infrastructure Rules and Petitions Council	ward	19	16	0	3

Surname	Full names	full time/ Part time FT/PT	Committee Allocated	Ward and /or Party represent ed	No of council meetings held	no. of council meetings attended	No. of apologies for non-attendance	No of Absence without leave
Maphopha	Emily Maabele	PT	Community Services Council	ward	19	16	0	3
Motlafe	Manthwaleng Girly	PT	Ethics Council	ward	19	18	0	1
Mokwane	Magdeline Kubane	PT	Infrastructure Council	ward	19	18	0	1
Maipushe	Sekina Manku	PT	Rules and Petitions Council	ward	19	14	0	5
Malatji	Meriam Nape	PT	Finance. Council Rule and petition	ward	19	18	0	1
Кдора	Kgabo Silas	PT	Corporate Services Council	ward	19	18	1	0
Msiza	Mothibe Rhodes	PT	Corporate Services Council Rules and petition	ward	19	17	0	2
Mathebe	Julia Lata	FT	EXCO/Mayor Council	PR	19	15	0	4
Matjomane	Germinor Delly (F)	FT	Head Infrastructure Council	PR	19	18	0	1
Tladi	Magetle David	FT	Speaker	PR	19	18	0	1
Phahlamohlaka	Tebogo Mafereke	FT	Ethics Council	PR	19	17	0	2
Mehlape	Salminah Hlaole	PT	MPAC: member Council	PR	19	16	1	2
Mmutle	Thabo Nelson	PT	Head Planning Council EXCO	PR	19	7	2	10

				Ward and	No of	no. of	No. of	No of
		full time/ Part time		/or Party represent	council meetings	council meetings	apologies for non-	Absence without
Surname	Full names	FT/PT	Committee Allocated	ed	held	attended	attendance	leave
Matsepe	Thapelo Stephina	PT	Finance. Council	PR	19	8	1	9
Makunyane	Hlako Justice	PT	MPAC-Chairperson Council	PR	19	18	1	0
Mashilo	Malope Samaria	PT	Head Community Services Council EXCO	PR	19	18	0	1
Phetla	Mannyana Grace	PT	Head Executive Support Council	PR	19	18	0	1
Makitla	Ramotlogeli Johannes	PT	Planning Council	PR	19	17	1	1
Mogotji	Fanie Motshele	PT	Executive Support Council	PR	19	15	1	2
Madondo	Vernatia-Claudia Philile	PT	Rules and Petitions Council	PR	19	15	4	0
Mohlala	Moses Themba	PT	MPAC member Council	PR	19	16	1	2
Alberts	Rots	PT	Infrastructure council	PR	19	16	0	3
Mathebe	Chipane Norman	DT	Community Services Council	DD	19	46	_	
Tshivhula	Murathi Pat	PT PT	Planning Corporate Services Council Ethics	PR PR	19	16	2	3
Kotze	Johan Pieter	PT	Finance. Council	PR	19	16	1	2

Surname	Full names	full time/ Part time FT/PT	Committee Allocated	Ward and /or Party represent ed	No of council meetings held	no. of council meetings attended	No. of apologies for non-attendance	No of Absence without leave
Hlathi	Margaret Zodwa	PT	council	PR	19	13	1	5
Shai	Kweletsi Collen	PT	EXCO Council	PR	19	11	1	7
Lecheko	Virginia Morotse	PT	Planning Council	PR	19	12	0	7
Ngwenya	Zodwa	PT	Council	PR	19	15	1	3
Ntuli	Mamotale Brenda	PT	Council Infrastructure	PR	19	15	1	3
Mosotho	Mooimane Tatane	PT	Council Planning	PR	19	12	3	4
Ranala	Maselopi	PT	Council Executive Support	PR	19	11	1	7
Ntheko	Tshepo Mokgobo	PT	Council	PR	19	13	1	5
Mthombeni	Vensile Lea	PT	Corporate Services Council Ethics	PR	19	15	2	2
Maloba	Alpheus Matome	PT	Community Services Council EXCO Rules and Petitions	PR	19	15	1	3
Ramphisa	Motiba William	PT	Council	PR	19	12	0	7
Matunyane	Nthabiseng Topsion	PT	Finance. Council Finance	PR	19	7	0	12

APPENDIX B - COMMITTEE AND COMMITTEE PURPOSE

Committees (other than N	Mayoral/Executive Committee) and Purposes of Committees				
Municipal Committee	Purpose of Committee				
Corporate Services Committee	Addressing relevant issues and reports				
Infrastructure Committee	Addressing relevant issues and reports				
Finance Committee	Addressing relevant issues and reports				
Social Development Committee	Addressing relevant issues and reports				
Executive Support Management Committee	Addressing relevant issues and reports				
Development Planning Committee	Addressing relevant issues and reports				
Local labour forum	Address all employer and employee related matters				
Municipal public accounts	Oversight committee addressing AG report, financial reporting				
committee	investigating items delegated by council				
Executive Committee	Give political direction to executive management and report to council				
Rules and ethics	Investigates reports of unethical conduct, formulates rules and				
	principles, and recommends actions on ethical issues				
Programming	Deals with all items submitted and determines which items must serve				
	in portfolio committees and which one must serve in council without				
	serving in portfolio committees				
Local geographical names	Deals with changing of street names within the municipal area				
change(LGNC):					

APPENDIX C- THIRD TIER ADMINISTRATIVE STRUCTURE

Designation	Initial And Surname	Gender
Municipal Manager	Ms R.M Maredi	Female
Senior Manager: Executive Support	Mr. M. M. Kgwale	Male
Senior Manager: Corporate Services	Mr. N.D. Matumane	Male
Senior Manager: Infrastructure	Ms N.R Makgata	Female
Chief Financial Officer	Vacant	-
Deputy Chief Financial Officer	Mr L.M Sebelemetja	Male
Senior Manager: Community Services	Ms. G. E. Kegopotsemang	Female
Senior Manager: Development Planning	Mr. N. W. Phala	Male
Manager: Property Management and Housing	Mr. R Palmer	Male
Manager: Mayor Support	vacant	-
Manager: Assets	Mr. C. Tjiane	Male
Manager: Budget	Ms K.U Sebelebele	Female
Manager: Council Support	Mrs. M Burger	Female
Manager: Supply Chain Management	Mr M Mthimunye	Male
Manager: Revenue	Vacant	-
Manager: Hlogotlou	Mr. A Madiba	Male
Manager: Roossenekal	Mr. M. J. Maboa	Male
Manager: Motetema	Mr. C. C. Masemola	Male
Manager: Human Resources	Mr. L. Mafiri	Male
Manager: Administration	Mr. G. M. Ditshego	Male
Manager: ICT	Mr T. Mashaba	Male
Manager: Environmental services	Ms M Mokhulwane	Female
Manager: Expenditure	Mr. C Mtsweni	Male
Superintendent Roads Construction Unit	Mr. J Malaka	Male
Manager: Public Safety	Mr. C Coetzee	Male
Manager: Roads	Vacant	-
Manager: Licensing	Ms. M. V. Matlala	Female

Designation	Initial And Surname	Gender
Manager: LED	Mr. M Sebei	Male
Manager: IDP	Mr. J Motha	Male
Manager: PMU	Mr. F Debeila	Male
Manager: PMS	Ms P Mdluli	Female
Manager: IGR	Mr. M. J. Mathebe	Male
Electrical engineer	Mr K.K. Mametsa	Male
Chief Risk Officer	Mr K. Mathebe	Male
Manager: Development and Town Planning	Mr B. Sethojoa	Male
Manager: Internal Audit	Ms. V. Mokoele	Female
Manager: Fleet	Mr. V. Masilela	Male

APPENDIX D - FUNCTIONS OF MUNICIPALITY/ENTITY

Municipal/Entity Functions					
Municipal Functions	Function Applicable to Municipality (Yes/No)*	Function Applicable to Entity (yes/no)			
Constitution, Schedule 4, Part B Functions					
Air pollution	yes				
Building regulations	yes				
Child-care facilities	yes				
Electricity and gas reticulation	yes				
Fire-fighting services	yes				
Local tourism	yes				
Municipal airports	No				
Municipal planning	yes				
Municipal health services	yes				
Municipal public transport	yes				
Municipal public works only in respect of the needs of municipalities in the discharge of their responsibilities to administer functions specifically assigned to them under this Constitution or any other	yes				
Pontoons, ferries, jetties, piers and harbours, excluding the regulation of international and national shipping and related matters	yes				
Storm water management systems in built-up areas	yes				
Trading regulations	yes				
Water and sanitation services limited to potable water supply systems and domestic waste water and sewage disposal systems	No	Sekhukhune District Municipality			
Beaches and amusement facilities	no				
Billboards and the display of advertisements in public places	yes				
Cemeteries, funeral parlours and crematoria	yes				
Cleansing	yes				

Municipal/Entity Functio	ns	
Municipal Functions	Function Applicable to Municipality (Yes/No)*	Function Applicable to Entity (yes/no)
Constitution, Schedule 4, Part B Functions		
Control of public nuisances	yes	
Control of undertakings that sell liquor to the public	yes	
Facilities for the accommodation, care and burial of animals	yes	
Fencing and fences	yes	
Licensing of dogs	no	
Licensing and control of undertakings that sell food to the public	yes	
Local amenities	yes	
Local sport facilities	yes	
Markets	yes	
Municipal abattoirs	yes	
Municipal parks and recreation	yes	
Municipal roads	yes	
Noise pollution	yes	
Pounds	yes	
Public places	yes	
Refuse removal, refuse dumps, and solid waste disposal	yes	
Street trading	yes	
Street lighting	yes	
Traffic and parking	yes	

APPENDIX E - WARD REPORTING

WARD BASED MEETINGS

Ward Name (Number)	Name of Ward Councillor and Elected Ward Committee Members	Committee Established (Yes/No)	Number of Monthly Committee Meetings Held During Year	Number of Monthly Reports Submitted to Speakers 'Office on Time	Number of Quarterly Public Ward Meetings Held During Year
Ward No	Cllr Mphela M.A	Yes	11	11	4
01	Ward Committee				
	Julia Maredi				
	Simphiwe Mahlangu				
	Jane Sibiloane				
	Martha Nxumalo				
	junior Thethe				
	Anges Mmotong	_			
	Simphiwe Mthombeni	_			
	Samual Phasha	_			
	Christa kotelo Mabodika				
	Kgati Maepa				
Ward No	Cllr Phatlane A	Yes	9	9	4
02	Ward Committee	165	3	3	+
VL	Mathabathe Mpho				
	Monage Tshepo Khama				
	Mahlangu Geeilbooi				
	Makua Samuel				
	Dunge Olgar				
	Bafedi Aibiot (Deceased)				
	Mankge Hermans				
	Moloi Abednigo				
	Phatlane Lucy				
	Boroko Kodisang Mathews	-			
Ward No	Cllr Mamakoko M.L	Yes	11	11	4
03	Ward Committee				
	Mputsu David Mahlangu				
	Sonia Magashule]			
	Marie Mokwala	1			
	Matron Mokwana	1			
	Stephina Modiba	1			
	Mary Tshego	4			
	Mmapula Kgaphola	4			
	Delige Mothibi	4			
	Lucy Kgaphola				

Frans Makua Clir Moima L.M Yes 6 6 4	Ward Name (Number)	Name of Ward Councillor and Elected Ward Committee Members	Committee Established (Yes/No)	Number of Monthly Committee Meetings Held During Year	Number of Monthly Reports Submitted to Speakers 'Office on Time	Number of Quarterly Public Ward Meetings Held During Year
O4 Ward Committee Dipus Mashabela Lebogang Dinba Kanyane Mphahlele Vacant (on CWP) Fatima Thabethe Selina Matlou Lucas Mathimunyane Kenneth Malapele Anges Ramphisa Israel Malapela Anges Ramphisa Israel Malapela O5 Ward Committee Violet Mashigo Fannie Nkambule Monicca Mkgatsela Sharleen Mphake Mankwe Mokgabudi Petrus Matentshi Mapaseka Mokgabudi Leshate Mashabela Nelson Mogano Thill Lepota Ward Oo Ward Committee Thethan Mahlangu Ntombi Mahlaba Nokuthula Reginah Winile Ndlangamandla Zakhele Hlathi Sipho Mandlazi Adelaide Limakwe Elizabeth Mpshe(Resigned) Delisa Joseph Popi Mashego		Frans Makua				
Clir Makweoane		Ward Committee Dipuo Mashabela Lebogang Dinba Kanyane Mphahlele Vacant (on CWP) Fatima Thabethe Selina Matlou Lucas Mathimunyane Kenneth Malapele Anges Ramphisa	Yes	6	6	4
Ward No 06 Cllr Ndlovu R.N Ward Committee Thethan Mahlangu Ntombi Mahlaba Nokuthula Reginah Winile Ndlangamandla Zakhele Hlathi Sipho Mandlazi Adelaide Limakwe Elizabeth Mpshe(Resigned) Delisa Joseph Popi Mashego		Ward Committee Violet Mashigo Fannie Nkambule Monicca Mkgatsela Sharleen Mphake Mankwe Mokgabudi Petrus Matentshi Mapaseka Mokgabudi Leshate Mashabela Nelson Mogano	Yes	7	7	3
Cllr:Phala Lucas Yes 8 8 4		Ward Committee Thethan Mahlangu Ntombi Mahlaba Nokuthula Reginah Winile Ndlangamandla Zakhele Hlathi Sipho Mandlazi Adelaide Limakwe Elizabeth Mpshe(Resigned) Delisa Joseph	Yes	9	9	4
		Cllr:Phala Lucas	Yes	8	8	4

Ward Name (Number)	Name of Ward Councillor and Elected Ward Committee Members	Committee Established (Yes/No)	Number of Monthly Committee Meetings Held During Year	Number of Monthly Reports Submitted to Speakers 'Office on Time	Number of Quarterly Public Ward Meetings Held During Year
Ward No 07	Ward Committees: Philimon Moshiga Brenda Phasha Nomsa Sibeko Glass Makatelele Jan Mtshweni Busisiwe Magolego Tebogo Mokgoadi Ericca Makuwa Benjamane masweu Simon Thipe				
Ward No 08	Cllr Ratlou S.W Ward committees Charlotte Mogudi Moshingwaneng Ditshego Isaiah Mahlangu Annah Wessels Friedah Phetla Bangiswane Mthombeni Ditsheso Mokotedi Albert Mafa Elias Mamohlale Gloria Rahlogo	Yes	11	11	4
Ward No 09	Cllr Ratau R.M Ward Committees: Elijah Ntombela Isaac Makofane Mafa Mashinini Sebongile Mohlape Coshiwe Nkambule Eric Nkosi Louisa Masilela Fortune Tsholofelo Aaron Mtshweni Joseph Manzini	Yes	11	11	4
Ward No 10	Cllr Madisa K.F Ward Committees: Rita Rahlogo Mathebe Rebbeca	Yes	11	11	4

Ward Name (Number)	Name of Ward Councillor and Elected Ward Committee Members	Committee Established (Yes/No)	Number of Monthly Committee Meetings Held During Year	Number of Monthly Reports Submitted to Speakers 'Office on Time	Number of Quarterly Public Ward Meetings Held During Year
	Katlego Sifoleshe Madire				
	Modupi Mohlamanyane	_			
	Ivy Madisa	-			
	Zodwa Ngele	-			
	Sandra Ramphisa	-			
	Mathebe Buti	-			
	.Malefahlo Mokgase mohlamonyane Motsumi	-			
	moniamonyane wotsum				
Ward No	Cllr Namane G.R	Yes	4	4	1
11	Ward Committees:	100			
	1 Wonderboy Cekhu	-			
	2 Delane Mugeri	-			
	3 Eleoner Matlou	-			
	4 Sepadi Mampuru	=			
	5 Malelula leepo	_			
	6 Samora Madisa	-			
	7 Rina Mutha				
	8 Moses Mafiri				
	9 Thobile Mathibedi				
	10 Anges setoto Magopa				
Ward No	Cllr Phorotlhoe	Yes	10	10	4
12	Ward Committees				
	Mmadisele Mathebe	_			
	Moleme Podile	-			
	Mmalehu Mohlala Mothaku Namane	_			
	Calvin Mathunyane	-			
	Elizabeth Monageng	-			
	Doctor Nakedi	=			
	Alfred Makitla	-			
	Betty Mathebe				
	Klass Mathebe				
Ward No	Cllr Oosthuizen W.N.S	Yes	5	5	1
13	Ward Committees:				
	Martin Coetsee	_			
	Dirk Hessels				
	phochanaD.M	_			
	Maria D.Fourie	_			
	J.H Mmakole	_			
	Dirk Walker	4			
	T.S Matsomane				

Ward Name (Number)	Name of Ward Councillor and Elected Ward Committee Members	Committee Established (Yes/No)	Number of Monthly Committee Meetings Held During Year	Number of Monthly Reports Submitted to Speakers 'Office on Time	Number of Quarterly Public Ward Meetings Held During Year
	A.J Schombee			-	
	Franska Kleinhans Shaun A.Mellors				
	Strauti A. Wellors				
Ward No	Cllr: Bogopa B	Yes	1	1	0
14	Ward Committees:				
	Bareng				
	Mphahlele(Resigned				
	Phakwane Mareng Moses Boshielo				
	Chikane Kgorutle				
	Makeke Mantwa				
	Dipou Matlala				
	Stepen Maleka				
	Jaremia Phetla				
	Enock Ramoispa				
	Maggie Isa				
Ward No	Cllr: Mahlangu J	Yes	11	11	4
15	Ward Committees:	103	11	11	Т
	Lucas Zwane				
	Rinah Mahlangu				
	Job Tshepo Mokwena				
	Sbongile Nkosi				
	Sibongile Masilela				
	Mpho Skosana(expelled)				
	Johannah Mashiya				
	Malehu Mokoana Jan Masimula				
	Msanomnlane Mahlangu	-			
	Wisarioniniane Waniangu				
Ward No	Cllr: Zulu B.M	Yes	2	2	1
16	Ward Committees				
	Mapule Mokgolokgotho				
	Jabulane Mahlangu				
	Sarah Skosana				
	Fanie Makua				
	December Msitsa Sinah Mahlangu				
	Maria Mthimunyane				
	Nick Mgidi				
	or. mgrai	4		1	
	Khomotso Manhosa(not on				
	Khomotso Maphosa(not on IEC roll) Kodin Skhosana				

Ward Name (Number)	Name of Ward Councillor and Elected Ward Committee Members	Committee Established (Yes/No)	Number of Monthly Committee Meetings Held During Year	Number of Monthly Reports Submitted to Speakers 'Office on Time	Number of Quarterly Public Ward Meetings Held During Year
\A/ A	OII D / TT		7	7	0
Ward No 17	Cllr: Ratau T.T Ward Committees:	Yes	7	7	0
17					
	Irene Mokwana				
	Moetana Mohlala				
	Rankepile Mabelane				
	Kagiso Mabelane				
	Gabriel Magashula				
	Moeti Mkhondo				
	Motlalepule Madihlaba				
	Freddy				
	Nkadimeng(decease				
	Andries Hlabishe Annah Masemola				
	Annan wasemola				
Ward No	Cllr: Machipa T.A	Yes	5	5	2
18	Ward Committees:	103	3	3	
10	Martha Mohlahlo				
	Jamis Chego				
	Maria Tshehla				
	Mojalefa Rankwe				
	Tumishi Mohlahlo				
	Annah Mnguni				
	Elsa Fenyane				
	Sydney Phetla				
	Shemeng Mtshweni				
	Maria Makuwa				
Ward No	Cllr: Masimula P	Yes	6	6	4
19	Ward Committees:				
	Sophi Masemola				
	Amos Gabril				
	Sinkie Skosana				
	Ranapo Chigo				
	Rose Mtshweni				
	Sophie Masimula				
	Shabangu Dlalabaphi				
	Getrude Mashiane				
	Mahlangu Khonzephi				
	Nkosinathi Machuka				
Ward No	Cllr Skhosana W.J	Yes	9	9	4
20	Ward Committees:	_			
	monica Madihlaba				

Ward Name (Number)	Name of Ward Councillor and Elected Ward Committee Members	Committee Established (Yes/No)	Number of Monthly Committee Meetings Held During Year	Number of Monthly Reports Submitted to Speakers 'Office on Time	Number of Quarterly Public Ward Meetings Held During Year
	Lina Makaleng Felicia Mokoana Zodwa Mokwena Nteseng Madihlaba Patricia Sekgala Shima Monaledi thabo Skosana Debora Maredi Thapedi letageng				
	Thapeurletagerig				
Ward No 21	Cllr: Makeke G.M Ward Committees: 1 Mavis Theresia Mthimunye 2 David Skhosana 3 Joel Mohlahlo 4 Khoza Dipuo 5 Kate Matenchi 6 Lejatau Seroka 7 Elsie Mamonyane 8 Sonnyboy Sekele 9 Dorcas Makeke 10 Motlapele Nkgudi	Yes	6	6	3
Ward No 22	Cilr Matsepe M.M Ward Committees: Mathibela Mashego Annah Radingwana Frans Mdebele Tebogo Tau Stephina Mokwal Thabo Radingwana Leah Tshoma Jan Mashilanwako Patrick Moramaga lindiwe Maleka	Yes	10	10	3
Ward No 23	Cllr:Mahlangu Nomsa Ward Committees: Regina Ntuli Lydia Lerobane Jimmy Masemola Thokozile Ntuli	No	11	11	4

Ward Name (Number)	Name of Ward Councillor and Elected Ward Committee Members	Committee Established (Yes/No)	Number of Monthly Committee Meetings Held During Year	Number of Monthly Reports Submitted to Speakers 'Office on Time	Number of Quarterly Public Ward Meetings Held During Year
	Milzon Madihlaba				
	Busisiwe Motha				
	Simon Sithole				
	Rose Mokoana				
	Sipho Mahlangu				
	Sylvia Chego				
Ward No	Cllr: M.M	Yes	11	11	4
24	Ward Committees:	163	11	11	Т
∠ -T	Isaac Maladi	+			
	Mpotsing Mtshweni				
	Prince Maloma				
	Meshack Thobejane				
	Dorothy Makeke				
	Maputana Moloko				
	Martha Monareng				
	Thabeng Nyalungu				
	Elizabeth Mathunyane				
	Amos Tshoma				
Ward No	Cllr: Maphopha E.M	Yes	6	6	1
25	Ward Committees:				
	Jane Lekala				
	Makgadi Malatji				
	Sarah Makuwa				
	Julia Mohlala				
	Lerato Skosane				
	Jack Motsana				
	Reneilwe Rampedi				
	khomotso Ramphisa				
	Francinah Mampuru				
	Thobole Matsepe				
144 151				44	
Ward No	Cllr:Motlafe M. G	Yes	11	11	4
26	Ward Committees:	-			
	Sepedi Mohlala	4			
	Mmantwe Tagane	+			
	Matlakala Knowledge Ditau Magampa	+			
	Deborah Mashabela	+			
	Dazie Msiza	+			
	Amos Chabedi	+			
	Mapule Mmuledi	+			
	mapaic minulcul	1	1	ı	1

Ward Name (Number)	Name of Ward Councillor and Elected Ward Committee Members	Committee Established (Yes/No)	Number of Monthly Committee Meetings Held During Year	Number of Monthly Reports Submitted to Speakers 'Office on Time	Number of Quarterly Public Ward Meetings Held During Year
	Karabo Matshingwane				
	Mmabatsheleng Matsepe				
	Matladi Tshepho				
Ward No	Cllr: Mokwane M.K	Yes	6	6	1
27	Ward Committees:				
	Job Matladi				
	Lebogang Choma				
	Tebatso Sihlangu				
	Mogudi Meba				
	Dudu Mokadi				
	Frans Tlaka				
	Motebu Arimbi	-			
	Thabo Makua				
	Caroline Mantsolo				
	Thandi makuwa	-			
	Thana makawa				
Ward No	Cllr:Maipushe S.M	Yes	9	9	4
28	Ward Committees:	100	0	J	-T
20	Klass Maredi				
	Modupi Fenyane				
	Evah Matuludi	-			
	Prudence Skosana	-			
	Pratick Tladi	-			
	Rachel Mohlala	-			
	Amos Ntobeng	-			
	Sarah Pheladi	-			
	Lucas Aphane	-			
	Victor Seopela	-			
	violoi Geopeia				
	Cllr: Malatji M.N	Yes	11	11	4
	Ward Committees:				
Ward No	Thuso Makuwa	1			
29	Reginah Makuwa	1			
_•	Lindiwe Mahlangu	1			
	Grace Malatji	1			
	Diale Motla	1			
	Caroline Matjomane	1			
	Victor Diago	1			
	Thabang Fenyane	†			
	Gautana Matsumane	†			
	Lazarus Rakgalakane	†			
	Lazarus Nanyalanarit				
Ward No	Cllr: Kgopa K.S	Yes	6	6	3

Ward Name (Number)	Name of Ward Councillor and Elected Ward Committee Members	Committee Established (Yes/No)	Number of Monthly Committee Meetings Held During Year	Number of Monthly Reports Submitted to Speakers 'Office on Time	Number of Quarterly Public Ward Meetings Held During Year
	Ammina Magakwe				
	Sebutjwane Maduna				
	Seraki Motstsa				
	Jim Molapo				
	Bongi Maabane				
	Thabiso Matenji				
	Mahlonoko Riba				
	Patricia Mokwena				
	Sinky Kodi				
	Lina Masango				
Ward 31	Cllr : Msiza M.R				
	Ward Committee	Yes	7	7	4
	Gladys Maake				
	Kgaogelo Dikotope				
	Alfred Manasoe				
	Moses simpho				
	Peter Tsokela				
	Lombard Mamogobo				
	Lebogang				
	Mpunga(Resigned)	_[
	Ramosohlo Kgongane	_			
	Enny Matsepe	_			
	Prince Thobejane				

APPENDIX F - WARD INFORMATION

Ward Title: Ward Name (Number) Capital Projects: Seven Largest in 2018/2019 (Full List in Appendix L)						
R'000						
Ward No	Project Name & Detail	Start Date	End Date	Total Value		
3 & 14	Naganeng Construction of 5.2km Bus Road and Storm Water Control	01 Aug 2017	09 Oct 2018	R35,474,177.94		

APPENDIX G - RECOMMENDATIONS OF THE MUNICIPAL AUDIT COMMITTEE

MEETING	ITEM UNDER	RECOMMENDATIONS						
DATE	DISCUSSION							
	4 [™] ORDINARY AUDIT COMMITTEE MEETING – 23 JULY 2018							
		MANAGEMENT REPORTS						
23 July 2018	Update on special investigation unit (SIU)	The audit committee received the report from management with regard to the investigations being conducted by the special investigation unit (SIU).						
		- The audit committee noted the presentation made by the CFO that:						
		 The SIU commenced with an investigation at the municipality. The investigation will cover period from 01 July 2011 up to 14 December 2017. 						
		 The investigation costs to be covered by Council amount to R 8 million and will be appropriated during the 2018/2019 budget adjustment process. The municipality will receive the final report by the SIU May 2019 						
	Update on VBS	- The audit committee received a report from management and noted presentation made by management that:						
		 The VBS bank is placed under curatorship. The municipality invested in VBS bank capital amount amounting to R 190 million and received the interest amount of R 2.9 million. The municipality has managed to recover the whole amount invested at 						
		VBS bank and the final withdrawal was in March 2018. During the reconciliation by management it was noted that interest variance amounting to R 48 246.51 is still outstanding.						
		The report was noted by the Audit Committee with recommendation that in future when the municipality does investments, it must involve the risk office to do high level risk assessment on the investment before taking a decision.						
	4th quarter litigation report	The audit committee took note of the litigation report and advised management to ensure completeness of all labour cases on the report.						
	Progress on AG action plan for the year 2016/2017 financial year	The audit committee took note of the report with advice to management that the outstanding issues as indicated on the report be addressed before AGSA commence with the audit for 2018/2019 financial year.						
		FINANCE DEPARTMENT REPORTS						
23 July 2018	Progress on AFS preparation plan	The report was noted by the audit committee with the following recommendations:						
	2018/2019	That internal audit reviews the draft 2017/2016 AFS The AFS preparation plan should have a status column indicating achievement or none achievement of the planned activities.						

MEETING DATE	ITEM UNDER DISCUSSION		RECO	MMENDATI	ONS			
	Progress on mSCOA	The report on mSCOA was noted by the audit committee with questions asked a answered by management on the challenges, integration of the system with tra fines system and asset management system, and the functioning of the proj implementation and steering committee.						
	Asset register report (April to June 2018)	The asset manage	ement report for the	e 4 th quarter	was no	ted by the audit committee.		
	Unauthorised, irregular, fruitless and wasteful expenditure 2018/2019	The audit committee noted the report with fruitless and wasteful expenditure amounting to R 421 359,78 The audit committee noted the report and enquired on the plan with regards to tribal accounts and possibility of write off of the account and the plan to recover debt from the company that is liquidated.						
	4th quarter report on debt collection 2018/2019							
		1. "Tribal accou	<u>ınts</u>					
		The areas belong rates.	iing to Magoshi wi	ith outstandi	ing bala	ance of R 3,447,174.48 on		
		2. <u>Mapochs min</u> The company was	ne Pty Ltd I liquidated and it h	ad outstand	ling bala	ance of R 743,306.72."		
	Quarterly supply chain/procurement report (April to June 2018)	that the devia	mmittee noted the tions have been reported as follows:			t as management reported g travel agencies.		
		> Deviation	ns month of April 2	018:				
		No Date	Service Provider	Amount R	Descr Service	ription of Goods and		
		1 12/04/2018	Wits University	R5 500	Traini			
		2 19/04/2018	SAGE	R 20 740	Trainii	ng		
		Total		R 26 240				
		➤ Deviations month of May 2018 :						
		No Date	Service Provider	Amount F	₹	Description of Goods and Services		
		1 15/05/2018	INTER MUNICIPAL SPORTS OF SOUTH AFRICA	R6 000.00)	Games for municipal officials		
		2 15/05/2018	INTER MUNICIPAL	R11 000.0	00	Games for municipal officials		

MEETING DATE	ITEM UNDER DISCUSSION	RECOMMENDATIONS				
DATE	DISCUSSION			SPORTS OF SOUTH AFRICA		
		3	25/05/2018	RAND DATA	R10 890.50	Template design and supply of Warrant of arrest document for the Municipality
		4	30/05/2018	ENTERPRISE AT University Of Pretoria	R4 140.00	Attending advanced computer training and report writing
		Tota	l		R 32 030.50	
	Overtime report (April to June 2018)	- 1 5	overtime is cla lo not qualify censing. The progress services depa	aimed excessively a to claim overtime report on overtime artment was noted quested to review s	nd claims also e such as finance e internal contro as reported by	t and expressed concern that emanate on the positions that e staff, law enforcement and of implemented by corporate management and the audit entation of internal control at
	S & T Report	The S and T report was noted by the audit committee.				
	INFRAS	STRUC	TURE SERV	ICES DEPARTMEN	IT REPORT	
23 July 2018	Infrastructure report (April to June 2018)	The audit committee took note of the infrastructure report with recommendation for management to record the two projects that they decided to discontinue with and not adjusted (i.e. Motetema and Ramogwerane) as not achieved in the annual performance report. The audit committee also recommended that a column should be added on the			ey decided to discontinue with cane) as not achieved in the	
		r	eport of actua	al completion date o	f the project.	
		CORP	ORATE SER	VICES DEPARTMI	ENT	
23 July 2018	ICT Steering committee report (April to June 2018)	- The audit committee recommended that on the quarterly reports to the committee, the ICT department should include: > AG Findings report > Report on the projects, budget, implementation and monitoring > Progress report on the ICT framework implementation			on and monitoring	
	4th quarter human resource report And Report on record management plan and activities	- 1 t	The audit con he draft recor		hat senior mana	nger corporate services send ommittee members for giving

MEETING DATE	ITEM UNDER DISCUSSION	RECOMMENDATIONS		
		INTERNAL AUDIT REPORTS		
23 July 2018	Progress report on internal audit annual plan 2018/2019	Audit committee noted the report that the progress on internal audit plan is 90% completed with only two audits at reporting stage for ICT and SCM.		
	Internal audit reports	The audit committee noted the following reports by internal audit for audits conducted during the fourth quarter of 2018/2019 financial year: AG action plan progress report Internal audit follow-up report Budget management report Assets management report Expenditure management report Revenue management report Executive support report Draft SCM report Ad-hoc- third party reliance review report		
	Draft three-year strategic internal audit plan and 2018/2019 annual operational plan	 The audit committee reviewed and approved the three-year strategic internal audit plan and 2018/2019 annual operational plan. With concerns raised about resources in the internal audit unit and that management should ensure efficient recruitment process. 		
	Internal Audit Charter, Audit Committee charter and Internal Audit Methodology	-Audit committee: Approved the internal audit charter for 2018/2019; Recommended the audit committee charter 2018/2019 for council approval; Approved the internal audit methodology for 2018/2019.		
		RISK MANAGEMENT REPORT		
23 July 2018	Risk management committee report 2018/2019	The audit committee took note of the report with recommendation that: The audit committee be provided with statistics on the quarterly reports and the operational and strategic risk registers be considered at the risk committee meeting. The risk management plan should include all activities such as business continuity, investment register and OHS risk assessment. The municipal manager should approve the risk management plan and recommend it to risk committee The risk policies are approved by Council.		
	Draft councillors protection policy	The audit committee took note of the draft councillors' protection policy and expressed concern that the policy is not informed by any law or regulation.		

MEETING DATE	ITEM UNDER DISCUSSION	RECOMMENDATIONS		
		COMPLIANCE OFFICE REPORTS		
23 July 2018	Compliance report 2018/2019	The audit committee took note of the report and enquired on the possibility of capacitating the compliance office with an intern for assistance with the compliance work.		
	Draft 2018/2019 compliance monitoring plan	The audit committee took note of the plan and recommended to send inputs on the policy through email.		
	1 ST and 2 ND PECIA	L AUDIT COMMITTEE MEETING – 17 AND 29 AUGUST 2018		
	Annual performance report 2018/2019	 The audit committee reviewed the annual performance report for 2018/2019 and made recommendations as follows: PMS with the assistance of internal audit should ensure that the budget spending target is in line with information reflected in the draft and final annual financial statements. General KPI's not achievable should not be removed from the annual performance report. Ensure that all portfolio of evidence files that support the targets achieved are in order and if not then the target must be recorded as not achieved. 		
17 August 2018 And 29 August 2018	Internal Audit report on the 4th quarter performance report	 The audit committee reviewed and took note of the internal audit report on the 4th quarter performance. Audit committee recommended that management should ensure that all outstanding issues are resolved and finalised to ensure better audit opinion. 		
2010	Internal Audit report on Draft 2018/2019 AFS Review	Audit committee took note of Internal Audit report on Draft 2018/2019 AFS Review. The audit committee recommended that assurance should be given on how prior year issues were resolved. That all issues raised by internal audit be resolved by management.		
	Draft 2018/2019 Annual financial statements	 The audit committee reviewed the draft 2018/2019 Annual financial statements and recommended that management should thoroughly review the draft prior submission to AGSA and ensure that there is supporting documentation to support all disclosed figures. 		
	3RD SPECIAL AUDI	T COMMITTEE MEETING- 06 SEPTEMBER 2018 WITH AGSA		
06 September 2018	Audit engagement letter	The audit committee reviewed and took note of the AGSA audit engagement letter.		
	Audit strategy	The audit committee reviewed and took note of the AGSA audit strategy.		

MEETING DATE	ITEM UNDER DISCUSSION	RECOMMENDATIONS		
	1 ST ORDINA	RY AUDIT COMMITTEE MEETING- 26 OCTOBER 2018		
		MANAGEMENT REPORTS		
26 October 2018	1st Quarter performance report 2018/2019	The audit committee reviewed the 1st quarter performance report for 2018/2019 and made recommendations as follows: The performance report summary per quarter should include statistics of the previous year for comparison with the current year's progress. Challenges must be stated for all infrastructure projects where the targets are not achieved. The audit committee questioned whether the target under finance is not under targeted as 2.5% compared to the reported progress of 29% in the 1st quarter. The audit committee expressed concern with regards to low performance for the development planning and LED department.		
	1st quarter litigation report 2018/2019	The audit committee reviewed the litigation report and advised that the report be improved by including a column to update progress movement for cases.		
		FINANCE DEPARTMENT REPORTS		
	AGSA audit progress report	 The audit committee noted report given verbally by the CFO on the progress of the audit in progress by AGSA. At the time of the meeting there was 35 RFI's and 34 were attended to with one in progress to be addressed for donation of assets. 		
	Asset register report	Audit committee reviewed and noted the asset register report for the 1st quarter of 2018/2019 as reported by management that: There are no challenges at the moment and the asset verification are done and register was submitted to AGSA FOR 2018/2019 financial year. CFO advised that they are receiving the full support from the external consultant and they have one official from the consultant assisting to respond to AGSA queries.		
	Unauthorised/irregular and fruitless and wasteful expenditure (UIF)-(July to September 2018)	The audit committee reviewed and noted the report of Unauthorised/irregular and fruitless and wasteful expenditure (UIF)-(July to September 2018) amounting to R 33 427.21 The audit committee advised that the CFO should consider consolidating all fruitless expenditure from Eskom and have a meeting with the Eskom management to recover interests unduly charged by Eskom.		

MEETING DATE	ITEM UNDER DISCUSSION	RECOMMENDATIONS		
	1st quarter report on debt collection 2018/2019	The audit committee reviewed the and noted the report by management on revenue collection that: The municipality no longer uses an external debt collector and that collection is done internally. The plan is to install prepaid meters in Groblersdal as a process to assist with revenue collection. Challenges are experienced by the municipality in areas where the municipality is not supplying electricity.		
	1st quarter section 52 report 2018/2019	The audit committee reviewed and took note of the 1st quarter section 52 report for 2018/2019.		
	1st quarter supply chain/procurement report(July to September 2018)	The audit committee reviewed and noted the 1st quarter supply chain/procurement report (July to September 2018). Only the tenders awarded by the municipality were noted. The deviation report was not attached for review and the audit committee.		
		requested that the deviation report be made available to the members for review.		
	Overtime report (July 2018 to September 2018)	The audit committee reviewed the overtime report and requested that the overtime report should have a summary containing claimed overtime between quarters.		
		COMPLIANCE MANAGEMENT REPORT		
	1st quarter compliance report 2018/2019	The audit committee reviewed and noted the compliance management report and recommended that compliance report should show: total number of quotations and tenders received; How many complied and those that did not comply how many were returned back to management; Escalate matters where management has disregarded the non-compliance that was identified.		
		INFRASTRUCTURE SERVICE DEPARTMENT		
	Infrastructure report	- The audit committee reviewed and took note of the infrastructure report for the 1st quarter of 2018/2019.		
	(including initial plan, budget, progress report on spending,	- The audit committee advised management:		
	actual work done, variance and reasons) 2018/2019 (July to September 2018)	 Consider inserting actual contractor costs on the report The project management targets must meet the smart criteria, which means the projects must be time bound hence the request for start and planned completion date. 		

MEETING DATE	ITEM UNDER DISCUSSION	RECOMMENDATIONS		
	C	ORPORATE SERVICES DEPARTMENT REPORT		
	ICT Committee report 2018/2019 (July to Sept 2018)	The audit committee recommended that the ICT quarterly report should entail the following details for review: ICT projects that are running and their progress and completion status a summary report on how ICT is managing ICT risks Progress on implementation of AG audit finding and internal audit findings Performance of external ICT consultants and service providers.		
	1st quarter human resource report (must include section 56 manager vacancies and contract performance)	The audit committee reviewed the 1st quarter human resource report and noted the report from management: The delay regarding the position is due to the limitation of office space and that they have received a red flag from the safety and occupational forum to create a conducive working environment. That they will prioritise and fill the positions which have 60% outside duties and 40% internally e.g. infrastructure positions. The plan with other position is that the finance division will be revamped to be an open plan office in order to create a bigger space and accommodate new employees. Municipal manager accepted advice by audit committee of looking into considering all avenues including the properties owned by the Municipalities that are vacant.		
	Report on records management activities 2018/2019	 The audit committee reviewed and noted the report on records management activities that there is a skill shortage, experience and filing space challenge within records management. 		
	E	EXECUTIVE SUPPORT DEPARTMENT REPORT		
	1st quarter council resolution implementation register 2018/2019	 The audit committee reviewed the 1st quarter council resolution implementation register and made recommendation that a column for marking resolution as implemented or not implemented be considered to be included on the report, this will assist in clearly identifying the number of resolutions implemented and those that are still outstanding. 		
		RISK MANAGEMENT REPORT		
	Quarterly risk management report 2018/2019	 The audit committee reviewed the quarterly risk management report for the 1st quarter of financial year 2018/2019 and applauded the risk unit for implementing the project risk report. The audit committee noted that for the 1st quarter 61% risk action plans as per risk register have been implemented. 		

MEETING DATE	ITEM UNDER DISCUSSION	RECOMMENDATIONS	
		-	
		INTERNAL AUDIT REPORT	
	Progress report on the internal audit annual plan 2018/2019	rnal audit annual plan for the 1st quarter of 2018/2019 and noted that out of 21 annual planned	
	Internal audit reports	The audit committee noted the reports of internal audit presented at the meeting of:	
	2 ND ORDINAF	RY AUDIT COMMITTEE MEETING - 07 FEBRUARY 2019	
		MANAGEMENT REPORTS	
07 February 2019	Mid-year performance report 2018/2019	Audit Committee reviewed the mid-year performance report 2018/2019 and expressed concern on the declined performance for quarter 1 and 2. The Audit Committee recommended that: - Management should put reasonable measures in place to improve the performance. - The Audit Committee noted the report from management that the municipality experienced overspending on contracted services that had a major effect on the cash flow; the Audit Committee recommended that Internal Audit should conducts an audit on outsourced services.	
	Draft Annual report 2018/2019	The Audit Committee reviewed and took note of the Draft Annual Report 2018/2019.	
	2 nd Quarter litigation report 2018/2019	The Audit Committee took note of the litigation report as reported by management on cases that have been long overdue.	
	AGSA Action Plan for the 2018/2019 audit report	The AGSA Action Plan for the 2018/2019 audit report was reviewed and the Audit Committee recommended that a summary to reflect progress statistics should be added to the Action Plan. The Audit Committee further urged management to ensure that reasonable measures are taken to ensure that the Action Plan is implemented to avoid regression in the audit outcome for the 2018/2019 financial year.	
	1	FINANCE DEPARTMENT REPORTS	
07 February 2019	Asset Register Report	The Audit Committee reviewed the 2 nd quarter assets management report and noted the challenges as reported by management of shortage of staff, working tools and storage of obsolete assets.	

MEETING DATE	ITEM UNDER DISCUSSION	RECOMMENDATIONS		
DATE	DISCUSSION			
	Unauthorised/Irregular and fruitless and wasteful expenditure (UIF) 2018/2019	The Audit Committee reviewed the 2 nd quarter Unauthorised/Irregular and Fruitless and wasteful expenditure and noted that the municipality is experiencing challenges with financial constrain and therefore not able to pay certain creditors on time as reported by Management.		
		The Audit Committee was concerned that the Municipality paid a total of R 428 023.65 penalty to SARS as a result of not paying the tax on time. The Audit Committee advised Management to consider prioritising payments to SARS as the penalty charges are extremely high.		
		The Audit Committee recommended that management should develop a financial recovery plan.		
	2 nd Quarter report on revenue management 2018/2019	The Audit Committee reviewed the 2 nd quarter report on revenue management and noted a significant improvement in collections during the months of October and November 2018. The Audit Committee advised management that the report should show the collection in ageing.		
	2 nd Quarter section 52 report (Oct to December 2018)	The Audit Committee reviewed the 2 nd quarter section 52 report and noted that the employee cost and other expenditure total for the year is more than what the municipality budgeted for due to payment of leave days as reported by Management.		
	2 nd quarter supply chain/procurement report 2018/2019	The Audit Committee took note of the report provided by management on 2 nd quarter deviations and orders.		
	Overtime report (Oct- Dec 2019)	The Audit Committee took note of the report and appreciated the improvement reflected on the overtime report for the 2 nd quarter.		
		COMPLIANCE REPORTS		
07 February 2019	2 nd quarter compliance report 2018/2019	The Audit Committee reviewed and took note of the compliance report. The Audit Committee advised the Compliance Officer to start checking compliance with other legislations applicable to the Municipality rather than focusing on supply chain only.		
	INFRAS	STRUCTURE SERVICES DEPARTMENT REPORT		
07 February 2019	Infrastructure report (Including initial plan, budget, progress report on spending actual work done, variances and reasons) 2018/2019	The Audit Committee took note of the Infrastructure report, that: The Municipal Infrastructure Grant projects are performing well. Internally funded projects are not doing well in terms of expenditure and the department is waiting for the budget adjustment to proceed with the procurement processes.		
		CORPORATE SERVICES DEPARTMENT		

MEETING DATE	ITEM UNDER DISCUSSION	RECOMMENDATIONS
07 February 2019	2nd quarter ICT Steering Committee report	The Audit Committee took note of the ICT report that: - There was no ICT Steering Committee meeting held during the 2 nd quarter; - The ICT AGSA Action Plan did not have any findings as the findings relate to finance; and ICT projects currently implemented.
	2 nd quarter human resources report	The Audit Committee reviewed the 2nd quarter human resource report and noted the vacant post of Chief Financial Officer and management reported that the post has been advertised with the recruitment process started with shortlisting process.
	Report on records management plan and activities	The Audit Committee reviewed the report on records management plan and activities and noted that: - Records Management Policy, Registry Procedure Manual and General File Plan were confirmed and approved by the Office of Provincial Archivist. Now these documents will be presented to Council. The proposed implementation date will be March 2019. - The municipality is experiencing a challenge with filing space to ensure proper record management.
		EXECUTIVE SUPPORT DEPARTMENT
07 February 2019	2nd quarter council resolutions implementation register/report 2018/2019	The Audit Committee reviewed the 2 nd quarter council resolutions implementation register/report 2018/2019 and advised that the resolution register should include a status column and summary report.
		RISK MANAGEMENT REPORT
07 February 2019	Quarterly risk management committee report 2018/2019	The Audit Committee reviewed the 2 nd quarter risk management committee report 2018/2019 and noted that the risk management unit has procured the risk management software called Barnowl.
		INTERNAL AUDIT REPORT
07 February 2019	Progress report on Internal Audit annual plan 2018/2019 (Oct- December 2018)	The Audit Committee noted the report on the 2 nd quarter progress report on Internal Audit annual plan 2018/2019 that due to insufficient capacity of staff in the internal audit unit and additional requests by Audit Committee to perform an audit on outsourced services, the plan may need to be adjusted.
	Internal Audit reports	The Audit Committee took note of the work done by internal audit during the 2 nd quarter, the reports that were noted are for the following departments: - Executive support - Development planning - Infrastructure department - Performance management systems review - Follow up report on internal audit findings- at 42% addressed with most of the findings not due for action yet.

MEETING	ITEM LINDED	DECOMMENDATIONS
MEETING Date	ITEM UNDER DISCUSSION	RECOMMENDATIONS
	Quality Assurance state of readiness review report	The Audit Committee took note of the Final Quality Assurance state of readiness review report. National Treasury based on the municipality requesting through Provincial Treasury performed the review and issued the report that the Internal Audit Activity partially conforms.
	5 th PECIAL	AUDIT COMMITTEE MEETING – 20 FEBRUARY 2019
		MANAGEMENT
20 February 2019	Draft Adjusted SDBIP 2018/2019	The Audit Committee reviewed the Draft Adjusted SDBIP 2018/2019, and made the following recommendations:
		 Director Corporate Services to present draft criteria for approving study financial assistance for inputs by the audit committee members in the next audit committee meeting. PMS to assist with monitoring of the implementation of the suggestion of the Audit Committee based on the concern that some KPI's are not measuring the right deliverables that will add value to the municipality, for example KPI's that require reports, such as Occupational Health and Safety, Customer Service, Legal and SCM for the 2019/2020 financial year SDBIP. CFO must submit an investment register in all Audit Committee meetings showing current investments amounts and details of banks where the investment is held.
		FINANCE DEPARTMENT
20 February 2019	Draft adjusted budget 2018/2019	The Audit Committee reviewed the draft adjusted budget 2018/2019 and took note of the report after receiving clarity on the questions asked by the Audit Committee on the following: - Decrease and underperformance of property rates - Banks that the municipality is currently investing with and whether investment policy is being implemented Interest charges on outstanding debtors Depreciation on municipal infrastructure - Mechanisms used for asset disposal - How saving will be realised by cutting off electricity in Roosenekaal - Why repairs and maintenance are not done and yet they have been budgeted for Whether all departments were consulted when adjusting the budget.
		INTERNAL AUDIT REPORT
20 February 2019	Adjusted Internal Audit Plan 2018/2019	The Audit Committee reviewed and approved the adjusted Internal Audit Plan 2018/2019 at the meeting as presented by management.

APPENDIX H – LONG-TERM CONTRACTS AND PUBLIC PRIVATE PARTNERSHIP

Long-Term Contracts (20 Largest Contracts Entered into 2018/2019)						
		Name of service provider (entity of municipal department)		PERIOD		
lum er	um Description of services rendered by service provider	Contract value	Start date of contract	Expiry date of contract	End User Dept.	
1.	Kgaphamadi construction of bus route, bridge and storm water control	Sihle Civil and Project Development	R38,559,782.92	30-July-2018	30-June-2020	Infrastructure
2.	Construction of Laersdrift bus road	Mothakge Phadima Construction	R14,949,833.25	27-July-2018	30-June-2019	Infrastructure
3.	Mpheleng construction of bus route and strom water control	Maditsi Jan Construction and Prjects	R8,887,024.00	30-July-2018	30-June-2019	Infrastructure
4.	Kgoshi Mathebe, Matsepe and Makgopheng construction of ring road and storm water control	Moleleki A Tlala Transport and Projects	R7,959,030.97	10-Oct-2018	30-June-2019	Infrastructure
5.	Groblersdal Roads and Streets	Kgwadi Ya Madiba	R4,420,005.45	24-May-2019	30-June-2019	Infrastructure
6.	Development of Fleet Centre	Shatadi Developvers	R4,675,939.46	8-Oct-2018	30 June 2020	Infrastructure
7.	Supply and deliver of cold mix asphalt and road marking paint for period of 36 months	Perpeta Investment Holdings	R 16 481,60	01-Feb-18	30-Jan-21	Infrastructure
8.	Recapitalisation of fleet and management solution	Fleet Horizon Solutions	R 66,986,334.87	06-Jul-18	05-Jul-21	Infrastructure
9.	Appointing service provider for assessment and development of energy efficient public lighting master plan for all wards within municipality area	AES Consulting	R 668 040,00	09-May-18	28-June-2019	Infrastructure
10.	Energy Efficiency and Demand Site Management	Xsemble	R5,000,000.00	22-Jan-2019	22-Aug-2021	Infrastructure
11.	Electrification of Masakaneng	KF Phetla Projects	R3,344,000.00	25-July-2018	30-June-2019	Infrastructure
12.	Electrification of Makaepea	Lefhumo Lwa Barema Trading	R3,300,000.00	25-July-2018	30-June-2019	Infrastructure
13.	Electrification of Tambo	Lefhumo Lwa Barema Trading	R3,344,000.00	25-July-2018	30-June-2019	Infrastructure
14.						

APPENDIX I - MUNICIPAL ENTITY/ SERVICE PROVIDER PERFORMANCE SCHEDULE

Not applicable

APPENDIX J - DISCLOSURES OF FINANCIAL INTERESTS

Dis	closures of Financial Interes	ets
Per	riod 1 July 2018 - 30 June 20	19
Position	Name	Description of Financial Interest*
		(Nil/or details)
(Mayor)	Cllr: Mathebe L.J	Nil
Speaker	Cllr: Tladi M.D	Nil
EXCO members	Cllr:Matjomane G.D	Nil
	Cllr: Phatlane A	Nil
	Cllr: Mmutle T.N	MTN
	Cllr: Mashilo M.S	Nil
	Cllr: Phetla M.G	Nil
	Cllr: Maloba A.M	Nil
	Cllr: Shai K.C	50% Shareholder of Shaizo
	Cllr: Kotze J.P	Nil
		Nil
Councillors	51 councillors	
Municipal Manager	Maredi R.M	Nil
Chief Financial Officer		
Other S57 Officials		
Director Community Services	Kegopotsemang	Nil
Director Infrastructure	Makgata R	Nil
Director Corporate services	Matumane M.D	96 Public Shares- Sasol Inzalo
Director Development Planning	Phala N.W	Phuthumanathi Share
		Welkom Yizani Shares
Director Executive support	Kgwale M.M	500 Ordinary Share Sasol Inzalo

APPENDIX K – REVENUE COLLECTION PERFORMANCE

	2016/17	Budget Year 2018/2019							
Description	Audited Outcome	Original Budget	Adjusted Budget	Monthly actual	YearTD actual	YearTD budget	YTD variance	YTD variance	Full Year Forecast
R thousands								%	
Revenue By Source									
Property rates	25,815	26,472	34,805	2,522	33,569	34,805	(1,236)	-4%	34,805
Service charges - electricity revenue		81,206	81,206	5,814	72,481	81,206	(8,726)	-11%	81,206
Service charges - water revenue	70,745	-	-	-	-	-	-		-
Service charges - sanitation revenue		_	_	-	-	_	ı		-
Service charges - refuse revenue		8,616	11,616	671	9,390	11,616	(2,225)	-19%	11,616
Service charges - other	6,506	_		_	_		-		

	2016/17 Budget Year 2018/2019								
Description	Audited Outcome	Original Budget	Adjusted Budget	Monthly actual	YearTD actual	YearTD budget	YTD variance	YTD variance	Full Year Forecast
R thousands								%	
Rental of facilities and equipment		1,935	1,000	27	621	1,000	(379)	-38%	1,000
Interest earned - external investments	1,319	3,701	2,500	25	2,106	2,500	(394)	-16%	2,500
Interest earned - outstanding debtors	2,889	6,260	14,260	667	9,693	14,260	(4,567)	-32%	14,260
Dividends received	6,469	-	-	-	-	-	-		-
Fines, penalties and forfeits		30,000	55,016	323	7,666	55,016	(47,350)	-86%	55,016
Licences and permits	50,885	5,171	4,500	409	4,866	4,500	366	8%	4,500
Agency services	5,255	-	-	-	-	-	-		-
Transfers and subsidies		226,163	226,163	175	211,598	226,163	(14,565)	-6%	226,163
Other revenue	213,105	2,499	13,678	66	9,408	13,678	(4,269)	-31%	13,678
Gains on disposal of PPE	8,098	-	-	-	2,400	-	2,400	#DIV/0!	_
Total Revenue (excluding capital transfers and contributions)	391,085	392,023	444,744	10,697	363,799	444,744	(80,945)	-18%	444,744
Expenditure By Type									
Employee related costs	117,781	123,460	126,137	868	121,660	126,137	(4,477)	-4%	126,137
Remuneration of councillors	20,298	22,113	23,430	1,875	22,433	23,430	(997)	-4%	23,430
Debt impairment	21,128	26,372	26,372	_	_	26,372	(26,372)	-100%	26,372
Depreciation & asset impairment	47,998	51,200	51,200	_	_	51,200	(51,200)	-100%	51,200
Finance charges	1,426	3,124	1,124	-	281	1,124	(843)	-75%	1,124
Bulk purchases	65,729	69,165	70,165	(4,289)	57,682	70,165	(12,483)	-18%	70,165
Other materials	12,873	13,497	11,821	927	8,797	11,821	(3,024)	-26%	11,821
Contracted services	43,080	25,350	65,237	1,665	62,694	65,237	(2,542)	-4%	65,237
Transfers and subsidies	708	3,724	2,984	111	6,531	2,984	3,547	119%	2,984
Other expenditure	161,695	48,384	50,923	3,996	45,179	50,923	(5,744)	-11%	50,923
Loss on disposal of PPE	3,360	-	_	-	-	-	-		_
Total Expenditure	496,076	386,388	429,392	5,153	325,257	429,392	(104,135)	-24%	429,392
Surplus/(Deficit)	(104,990)	5,635	15,352	5,544	38,541	15,352	23,189	0	15,352
Transfers and subsidies - capital (monetary allocations) (National / Provincial and District) Transfers and subsidies - capital (monetary allocations) (National / Provincial Departmental	68,930	70,860	98,349	5,283	78,891	98,349	(19,458)	(0)	98,349
Agencies, Households, Non-profit Institutions, Private Enterprises, Public Corporatons, Higher Educational Institutions)		_					_		_

	2016/17				Budget Ye	ar 2018/201	9		
Description	Audited Outcome	Original Budget	Adjusted Budget	Monthly actual	YearTD actual	YearTD budget	YTD variance	YTD variance	Full Year Forecast
R thousands								%	
Transfers and subsidies - capital (in-kind - all)		_					_		_
Surplus/(Deficit) after capital transfers & contributions	(36,060)	76,495	113,701	10,827	117,432	113,701			113,701
Taxation		_					_		_
Surplus/(Deficit) after taxation	(36,060)	76,495	113,701	10,827	117,432	113,701			113,701
Attributable to minorities		_							_
Surplus/(Deficit) attributable to municipality	(36,060)	76,495	113,701	10,827	117,432	113,701			113,701
Share of surplus/ (deficit) of associate		_							_
Surplus/ (Deficit) for the year	(36,060)	76,495	113,701	10,827	117,432	113,701			113,701

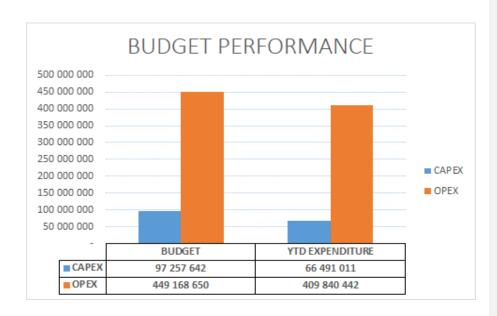
APPENDIX L - CONDITIONAL GRANTS RECEIVED: EXCLUDING MIG

	Conditional Grants: Excluding MIG							
			R`000					
Details	Budget	Adjustment Budget	Actual			Variance		Major conditions
				Budget	Adjustment Budget	applied by donor (continue below if necessary		
Neighbourhood development				%	%			
Partnership grant INEP	R9,988,000.00	0.00	R9,988,000.00					
MIG	R53,832,000.00	R8,000.00	R61,832,000.00					
FMG	R1 770 000	0.00	R1 770 000					
EPWP	R1 002 000	0.00	R1 002 000					
Total								

APPENDIX M CAPITAL EXPENDITURE NEW AND UPGRADE /RENEWAL PROGRAMMES INCLUDING MIG

CAPITAL EXPENDITURE

GRAPH 5: CAPITAL EXPENDITURE 2018/2019



APPENDIX N – CAPITAL PROGRAMME BY PROJECT YEAR 2018/2019

Capital Programme by Project 2018/2019 (,000)							
Capital Project	Original Budget	Adjustment Budget	Actual Expenditure	Variance (Act-Adj) %	Variance (Act-OB)		
Water							
District function							
Sanitation/Sewerage							
District function							
Electricity							
Electrification of Masakaneng	R3,344,000.00	0.00	R3,344,578.80				
Electrification of Makaepea	R3,300,000.00	0.00	R3,300,000.00				
Electrification of Tambo	R3,344,000.00	0.00	R3,342,043.22				
Energy Efficiency Demand Site Management	R5,000,000.00	0.00	R4,991,011.00				
Roads and Storm Water							
Kgaphamadi construction of bus route, bridge and storm water control	R19,942,000.00	0.00	R19,925,817.73				
Construction of Laersdrift bus road	R16,515,084.13	0.00	R13,254,298.31				
Mpheleng construction of bus route and strom water control	R9,750,000.00	0.00	R9,747,691.98				
Kgoshi Mathebe, Matsepe and Makgopheng construction of ring road and storm water control	R9,000,000.00	877,217.41	R9,870,942.62				
Naganeng bus road and storm water control	R6,624,915.87	0.00	R6,624,915,.87				
Groblersdal Roads and Streets	R4,420,005.45	0.00	R4,420,005.45				
Rehabibilation of Ramogwerane to Nkadimeng road	R1,725,000.00	0.00	R1,722,424.00				
Construction of Nyakoroane road	R1,500,002.00	0.00	R1,493,735.00				
Development of Fleet Centre	R5,881,377.04	0.00	R5,880,886.10				

APPENDIX O – CAPITAL PROGRAMME BY PROJECT BY WARD 2018/2019

Capital Programme by Project by Ward 2018/2019						
R`000						
Capital Project		Works completed				
		(Yes/No)				
Water						
District function						
Sanitation/sewerage						
District function						
Electricity						
Electrification of Masakaneng	14	Yes				
Electrification of Makaepea	25	Yes				
Electrification of Tambo	09	Yes				
Energy Efficiency Demand Site Management	13	Yes				
Housing						
Cemeteries						
Roads & stormwater						
Kgaphamadi construction of bus route, bridge and storm water control	21	No (multi- year)				
Construction of Laersdrift bus road	30	No				
Mpheleng construction of bus route and strom water control	05	Yes				
Kgoshi Mathebe, Matsepe and Makgopheng construction of ring road and storm water control	10, 18, 25	Yes				
Naganeng bus road and storm water control	3, 14	Yes				
Groblersdal Roads and Streets	13					
Rehabibilation of Ramogwerane to Nkadimeng road	24					
Construction of Nyakoroane road	07					
Development of Fleet Centre	13	No (multi- year)				

APPENDIX P – SERVICE CONNECTION BACKLOGS AT SCHOOLS AND CLINICS

Service Backlogs: Schools & Clinics					
Establishments lacking basic Water Sanitation Electricity Solid Waste Services					
Schools (Names, Locations)					
Not applicable	0	0	0	0	
Not applicable	0	0	0	0	

APPENDIX Q – SERVICE BACKLOGS EXPERIENCED BY COMMUNITY WHERE ANOTHER SPHERE OF GOVERNMENT IS RESPONSIBLE FOR SERVICE PROVISION

Service Backlogs Experienced by Community Where Another Sphere of Government is the Service Provider (Whether or Not Municipality Acts on Agency Basis)							
Services and locations Scale of backlogs Impact of backlogs							
Clinics	none						
Housing	none						
Licensing and testing centre	none						
Reservoirs	none						
Schools (primary &high)	none						
Sports fields	none						

APPENDIX R - DECLARATION OF LOANS AND GRANTS MADE BY MUNICIPALITY

Declaration of Loans And Grants Made by Municipality 2018/2019							
All organisations or persons in receipt of loans*/Grants* provided by the municipality	Nature of project	Conditions attached to funding	Value 2018/2019	Total amount committed over previous and future years			
			R`000				
No grants and loans granted during the year under review							

APPENDIX S - DECLARATION OF RETURNS NOT MADE IN DUE TIME UNDER MFMA S71

MFMA Section 71 Returns Not Made During 2018/2019 According to Reporting Requirements						
Return Reason return not properly made on due date						
All MFMA Section 71 returns were made according to reporting requirements, and submitted in time						

ADDENDIV C	DECLADATION OF	DETUDNO NOT MADE II	N DUE TIME UNDER MEMA S71
APPENING 5	• DEGLARATION OF	KETUKNANUT MADETI	N DUE TIME UNDER MEMA 5/1

Not applicable: all information is addressed in the annual report

OVERSIGHT REPORT FOR THE 2018/2019 ANNUAL REPORT

VOLUME II: AUDITED ANNUAL FINANCIAL STATEMENTS